

HARRIS KNOWS WHAT IT TAKES TO GET THINGS DONE, THAT'S WHY WE'VE BEEN EQUIPPING PROS





WITH THE BEST PRODUCTS FOR OVER 110 YEARS.

EACH DAY, HARRIS SETS OUT TO MAKE THE BEST AND MOST COMPLETE LINE OF INDUSTRIAL GRADE TOOLS IN THE WORLD. WHY? BECAUSE SUPERIOR RESULTS COUNT TO PROFESSIONAL TRADESMEN. HAVING THE RIGHT TOOLS FROM HARRIS WILL DELIVER A JOB WELL DONE, EVERY TIME. WE'RE GOING TO KEEP DOING WHAT WE DO BEST, SO YOU CAN DO WHAT YOU DO BEST. FOR THE BEST AND MOST COMPLETE LINE OF INDUSTRIAL GRADE PRODUCTS, TURN TO THE PROS — TURN TO HARRIS.





CONTENTS

THE HARRIS PRODUCTS GROUP	4	Model 425, 330	48	Model 80	107
WHY PROFESSIONAL TRADESMEN		Model 247, 447	49	Model 524	107
TURN TO THE PROS	6	Model 547, HP715	50	Model 622 Trakmax™ Tractor	108,109
SINGLE-STAGE REGULATORS	8	Model 601 AR/CD, 301 AR/CD	51 52	HEATING TORCHES AND	
Model 601, 601 HVAC	10	INERT GAS GUARDS	53	ASSEMBLIES Model 90, 9	444
Model 301, 801	11	Model 25G IGG, 301 IGG	54 50	Model 89-3	111
Model 25GX HVAC	12	Model 447 IGG	56 57	Model K-43 Inferno	112 113
Model 425	13	TORCH HANDLES			
Model 45	14	Model 18-5	60 61	Thermite System	114,115 116
Model 450, 45S	15 16	Model 43-2 Model V-315C	63	TIPS ACETYLENE HAND CUTTING TIF	
Model 4B 750			64		118
Model HP 750 Model 8700	17 18	Model VH31 Model 19-6	65	Model 3690,3690AC Model 6290, 6290-S	119
Model 3500	19	Model 50-9	66	Model 6290AC	120
Model 3510, 3520	20	Model 50-10	67	ALTERNATE FUEL HAND CUTTI	
Model 3530	21	Model 85	68	Model 3690-P, 6290 N & NX	
Model 3540	21	Model V-100C	70	Model 6290NFF, 6290NXP	121
Model 3560	22	Model VH10	70 71	V-SERIES CUTTING TIPS	122
Model 3590	22	Model 15-5	71	Model V1-101	123
Model 247	24	CUTTING ATTACHMENTS	72	Model V1-101AC	123
Model 447	25	Model 49-3F, 73-3	7 5	Model 1-GPN, 1-GPP	125
Model 547	26	Model V-2460, 39-3F	75 76	Model V3-101	125
Model 2548	27	Model 72-3, V-1350	70 77	Model 3-GPN, 3-GPP	127
Model 647	27	Model VH24, Model VH13	78	ALTERNATE FUEL MACHINE CU	
TWO-STAGE REGULATORS	28	Model 36-2N, 36-2	79	Model 6290-VVC	128
Model 2561	30	MIXERS	81	Model 6290-VVCU	129
Model 9296	31	Model E-43, V-W	83	Model 6290-VVCP	130
Model 9296SS	32	Model E2-43, V-W-2	84	Model 8090	131
Model 9200	33	Model E3-43, V-W-3	85	HEAVY HAND CUTTING TIPS	101
Model 9235	34	Model B-43-N, D-85	86	Model 136	131
Model HP705	34	Model V-W-1, H-16-E	87	Model 140, 140-HS	132
FLOWMETERS	36	Model H-16-2E, H-16-S	88	WELDING AND BRAZING TIPS	
Model 32	38	Model B-15-3, B-15-3S	89	Model 23A90	134
Model FM520	38	Model B-15-3F	90	Model 5090	135,136
Model 351	39	HAND CUTTING TORCHES	92	Model 1390	137
Model 55-2	40	Model 42-4E, 42-4F	94	Model 8490	138
Model 355-2	40	Model 980E, 980F	95	Model 1390-N	139,140
Model 601	41	Model V242-2	96	Model 8490-N	141
Model 6CD	41	Model V242-4E	96	HEATING TIPS	
Model 6S, 356	42	Model 62-5E	97	Model 2290-H&HPM	142
Model 2555, HP725	43	Model 62-5F	98	Model J&H-Series	143
Model 351 Kit	44	Model V-62-5F	99	Model RBA	146
Model 355-2 Kit	44	Model 62-5SSF	101	Model RBP	147
FLOWGAUGE REGULATORS	45	Model 136	102	ALTERNATE FUEL SPECIALTY T	TPS .
Model 601	46	MACHINE CUTTING TORCHES	103	Model 6290	148
Model 301	47	Model 98-6F, 98-6E	105	ACETYLENE FUEL SPECIALTY T	IPS
Model 801	47	Machine Cutting Guide	106	Model 6290	149

KITS	151
CLASSIC - ALL FUEL GASES	
Pipeliner® Classic	152
Steelworker® Classic	152
Expert® Classic	153
CLASSIC - ALTERNATE FUELS	
Pipeliner® Classic/Propane Kit	154
Steelworker® Classic/Propane Kit	154
Pipeliner® Classic/Propylene Kit	155
Steelworker® Classic/Propylene Kit	155
CLASSIC CUTTER PAC® - ALL FUEL	GASES
Classic 62-5E	156
CLASSIC CUTTER PAC® - ALTERNAT	E FUEL
Classic 62-5F	157
CLASSIC PORT-A-TORCH®	158
CLASSIC V-SERIES® COMBO - ALL FUEL	GASES
V-Series® Pipeliner®	159
V-Series® Steelworker®	159
V-Series® Expert®	160
V-Series® Pipeliner® LPG®	160
CLASSIC V-SERIES® PORT-A-TORCH®	161
IRONWORKER® - ALL FUEL GASES	
Medium Duty Harris	162
Heavy Duty Harris	163
Extra Heavy Duty Harris	163
IRONWORKER® V-SERIES®	
Medium Duty V-Series	164
Heavy Duty V-Series	165
Extra Heavy Duty V-Series	165
HARDHAT® CLASSIC ALL FUEL GASES	
Classic 43-2 Cutter Pac®	166
Classic 62-5E Cutter Pac®	166
HARDHAT® CLASSIC ALTERNATE FUEL	
Classic 62-5F Cutter Pac®	167
Classic 42 Cutter Pac®	167
HARDHAT® CLASSIC V-SERIES® COMBO	
V-Series® V-315	168
V-Series® V-100C	168
GAS DISTRIBUTION	169
Laser Kits	169
Two-Gas Blenders	170
Gas Manifolds	170
ACCESSORIES	173
Regulator and Torch Accessories	174
Machine Cutting Accessories	109
Pipeline and Manifold Accessories	181
TECHNICAL DATA	
Regulator Technical Data	185
Torch Technical Data	203



THE HARRIS PRODUCTS GROUP

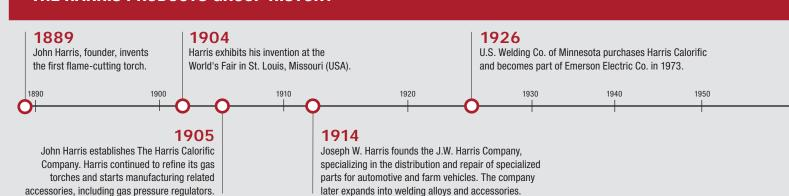
The Harris Products Group was formed by combining two strong names in the welding business—Harris Calorific and J.W. Harris. The Harris Products Group is a world leader in metalworking products used in the brazing, soldering, welding, cutting and gas distribution industries. The combined company offers excellence in the manufacture of:

- Gas welding and cutting equipment
- Industrial and specialty gas regulation equipment
- Gas distribution systems

- Brazing and soldering alloys
- Welding alloys
- Pre-formed bends, rings and return bends

The Harris Products Group is a wholly-owned subsidiary of The Lincoln Electric Company. Lincoln has more than 48 manufacturing locations, including operations and joint ventures in 19 countries and a worldwide network of distributors and sales offices covering more than 160 countries.

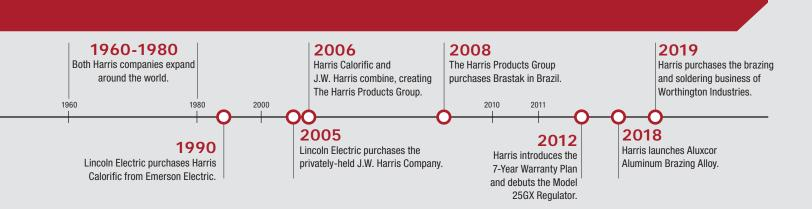
THE HARRIS PRODUCTS GROUP HISTORY



MANUFACTURING AND **DISTRIBUTION FACILITIES**

Based in Mason, Ohio, The Harris Products Group has six manufacturing locations and a worldwide network of distributors and sales offices covering more than 90 countries.





WHY PROFESSIONAL TRADESMEN TURN TO THE PROS

EXPERIENCE

We know your industry. Our customers worldwide will attest that Harris products improve their processes, drive down costs and increase profits. We understand your business and the challenges you face every day.



COMMITMENT

The Harris Products Group is committed to a continuous pursuit of improvement in manufacturing excellence through the implementation of "lean manufacturing" concepts. Incorporated in our lean manufacturing initiatives are the principal concepts of continuous flow, pull demand, elimination of waste and pursuit of a system that is responsive to customers but lean in inventory, labor and manufacturing costs. Tools we currently use in this effort include Six Sigma, statistical process control, preventive maintenance, kanban and kaizen.

In addition to our lean manufacturing efforts we have also implemented automation systems, robotic systems and a incentive pay system. We use a rigorous financial planning process in conjunction with disciplined project management for the implementation of planned cost reductions for material, labor and overhead, as well as new product development.



QUALITY

The Harris Products Group is certified to ISO 9001:2000. Quality is an integral part in all processes of the company from development, planning, design and manufacturing to sales and service activities. Our quality system is regularly audited on both an internal and external basis to ensure that consistent business processes are applied.

EXPERTISE

Good companies become great companies when their employees are passionate about the company and the products they produce. We make it our business to know your company so that we can provide the right products for your processes. Our sales team is comprised of product application specialist that can complete on-site evaluations and surveys. They work closely with you to provide a total solution. This also includes support for our customers after the sale through our safety and factory training.

CERTIFICATIONS

The Harris Products Group is committed to environmental stewardship and resource conservation throughout the world. All Harris facilities are certified to ISO 14001.

The Harris Products Group is certified to ISO 9001:2000. Quality is an integral part in all processes of the company from development, planning, design and manufacturing to sales and service activities.

Many Harris industrial gas regulators and torches are certified to the UL® listed standard. Choosing to work with UL® standards demonstrates our commitment to the highest levels of safety and quality.

Harris regulators and torches are all manufactured to the applicable Compressed Gas Association (CGA) standard.

SINGLE-STAGE PRESSURE CONTROL REGULATORS

OUR REGULATORS ARE MADE FROM THE HIGHEST QUALITY INDUSTRIAL-GRADE COMPONENTS. THEY ARE DESIGNED TO WITHSTAND THE HARSHEST ENVIRONMENTS AND ARE 100% TESTED PRIOR TO SHIPMENT FROM OUR FACILITY. WE OFFER A COMPLETE RANGE OF SINGLE-STAGE INDUSTRIAL REGULATORS TO MEET YOUR APPLICATIONS AND BUDGET.



GET CONNECTED

Go to www.facebook.com/HarrisProductsGroup


OUICK SELECTION GUIDE
















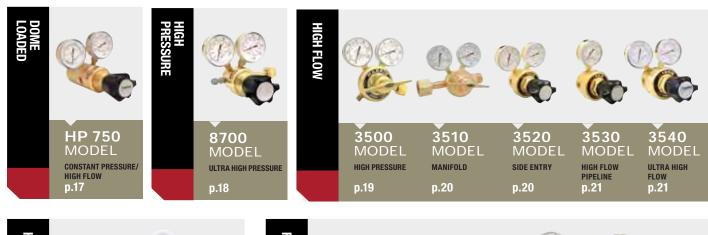


HISTORY

Tradesmen today demand rugged, industrialgrade tools that can stand up to harsh work environments and are engineered to last. The time-proven technology of the Model 25 regulator has made it the workhorse of the Harris regulator offering. Fabricators everywhere depend on it to deliver consistent performance and reliability.

We've taken everything you've come to trust about the Model 25 performance and made it even better. Whether it's our silky smooth adjusting knob, our large easy-to-read gauges or our 7-year warranty, we are delivering the next generation of regulation equipment now.

We've been designing the best equipment money can buy for over 110 years—and we are just getting started...









ECONOMICAL DESCRIPTION This single-stage regulator is designed to be compact and economical, but with features typically available in more expensive regulators. It is used where weight, cost and size are factors.

MODEL

DETAILS Capacity: Light duty

C_v: 0.08

Gauges: 50mm ABS plastic **Pressure Regulation:** 0.4 PSIG/100 PSIG

Seat: One-piece encapsulated seat design with internal filter and PTFE Teflon® seat

Certifications: UL® listed/CGA E-4

Featured In: Expert® series kits, air fuel equipment kits, Port-A-Torch® Weight: 1.39 lbs. /0.63 kg.



Additional Technical Information: PG. 184

PART NO.	MODEL NO.	GAS	MAX. INLET PSIG	DELIVERY PRESSURE RANGE PSIG	DELIVERY PRESSURE GAUGE PSIG	SUPPLY PRESSURE GAUGE PSIG	INLET CONNECTION	OUTLET CONNECTION
3000295	601-15-200	ACETYLENE	400	0 - 15	30RZ	400	CGA 200	"B" 16" - 18 LH
3000407	601-15-200 A	ACETYLENE	400	0 - 15	30RZ	400	CGA 200	"A" ¾" - 24 LH
3000408	601-15-520 A	ACETYLENE	400	0 - 15	30RZ	400	CGA 520	"A" ¾" - 24 LH
3000411	601-15-520	ACETYLENE	400	0 - 15	30RZ	400	CGA 520	"B" 16" - 18 LH
3000331	601-15-510	ACETYLENE	400	0 - 15	30RZ	400	CGA 510	"B" 16" - 18 LH
3000332	601-15-300	ACETYLENE	400	0 - 15	30RZ	400	CGA 300	"B" 16" - 18 LH
3000409	601-50-510P	LPG*	400	0 - 50	60	400	CGA 510P	"B" 16" - 18 LH
3002317	601-50-600	LPG*	400	0 - 50	60	400	CGA 600	"B" 16" - 18 LH
3002318	601-50-600A	LPG*	400	0 - 50	60	400	CGA 600	"A" ¾" - 24 LH
3000296	601-80-540	OXYGEN	3000	0 - 80	100	4000	CGA 540	"B" ⁹ / ₁₆ " - 18 RH
3000412	601-80-540 A	OXYGEN	3000	0 - 80	100	4000	CGA 540	"A" %" - 24 RH

^{*}Regulator designed specifically for propane service can be used with any of the other welding grade liquid petroleum gases. NOT FOR USE WITH ACETYLENE.

MODEL

HVAC PURGING REGULATOR

MODEL SHOWN: 601-400-580

DESCRIPTION

The model 601 is designed for applications where weight and size are critical factors. Used for HVAC purging, pressure testing and blanketing with nitrogen or other inert gases. Gauges feature rubber gauge guards for added protection in abusive conditions. Plastic knob for easy grip and precise adjustment. Maximum delivery pressure 400 or 800 PSIG.

DETAILS

Capacity: Light/Medium Duty

C.: 0.17

Gauges: 50mm ABS plastic-psi/bar

Pressure Regulation: 0.4 PSIG/100 PSIG

Seat: One-piece encapsulated seat design with internal filter and PTFE Teflon® Seat

Body: Brass

Outlet: 1/4" 45° Flare SAE **Certifications: CGA E-4**

Where Used: HVAC purging, pressure testing and blanketing Weight: 1.39 lbs./ 0.63 kg.

Related Items:

Gauge-Guard, CPR63332

P/N: 9003727

PART #	MODEL #	GAS	MAX. INLET PSIG	DELIVERY PRESSURE RANGE PSIG	DELIVERY PRESSURE Gauge PSIG	SUPPLY PRESSURE GAUGE PSIG	INLET CONNECTION	OUTLET CONNECTION
3000648	601-400-580	Ar, He, N2	3000	0-400	600	4500	CGA 580	1/4" 45° flare SAE CGA 165
3000649	601-800-580	Ar, He, N2	3000	0-800	1450	4500	CGA 580	1/4" 45° flare SAE CGA 165





DESCRIPTION

This single-stage regulator is designed to be compact, light weight and rugged. It provides accurate pressure regulation to 100 PSIG.

DETAILS

Capacity: Light to medium duty

C_v: 0.08

Gauges: 2" Steel dual scale **Pressure Regulation:** 0.4 PSIG/100 PSIG

Seat: One-piece encapsulated seat design with internal filter and PTFE Teflon® seat

Certifications:

UL® listed/CGA E-4

Weight: 2.2 lbs./0.99 kg.



Additional Technical Information: PG.184

PART NO.	MODEL NO.	GAS	MAX. INLET PSIG	DELIVERY PRESSURE RANGE PSIG	DELIVERY PRESSURE GAUGE PSIG	SUPPLY PRESSURE GAUGE PSIG	INLET CONNECTION	OUTLET CONNECTION
3000165	301-15-200MC	ACETYLENE	400	0 - 15	30RZ	400	CGA 200 MC	%16" - 18 LH
3000160	301-15-300	ACETYLENE	400	0 - 15	30RZ	400	CGA 300	%16" - 18 LH
3000161	301-15-510	ACETYLENE	400	0 - 15	30RZ	400	CGA 510	%16" - 18 LH
3000166	301-15-520B	ACETYLENE	400	0 - 15	30RZ	400	CGA 520B	%16" - 18 LH
3001862	301-50-510P	LPG*	400	0-50	60	400	CGA510	%16" - 18 LH
3000162	301-100-540	OXYGEN	3000	0 - 100	150	4000	CGA 540	%16" - 18 RH
3000187	301-100-580	Ar, He, N ₂	3000	0 - 100	150	4000	CGA 580	%16" - 18 RH
3000192	301-100-320	CO ₂	3000	0 - 100	150	4000	CGA 320	%16" - 18 RH

^{*}Regulator designed specifically for propane service can be used with any of the other welding grade liquid petroleum gases. NOT FOR USE WITH ACETYLENE.

801

COMPACT GENERAL PURPOSE

MODEL SHOWN: 801-145-540

DESCRIPTION

The model 801 is designed to be a medium duty regulator, perfect for most industrial cutting and welding applications. It features 2" gauges that are easy to read and an ergonomic adjusting knob for precise operation and a longer service life. ***Now available in clamshell packaging

Orders: 1.800.733.4043

DETAILS

Capacity: Medium duty

C_v: 0.17

Gauges: 2" Steel dual scale

Seat: One-piece encapsulated seat design with internal filter and PTFE

Teflon® Seat

Body: Brass

Featured In: Ironworker HMD & VMD

series outfits

Certifications: CGA E-4

Where Used: Industrial cutting and

welding applications

Weight: 2.32 lbs. / 1.05 kg.



PART NO.	MODEL NO.	GAS	MAX. INLET PSIG	DELIVERY PRESSURE RANGE PSIG	DELIVERY PRESSURE GAUGE PSIG	SUPPLY PRESSURE GAUGE PSIG	INLET CONNECTION	OUTLET CONNECTION
3002195	801-15-300	ACETYLENE	500	0 - 15	30 RZ	400	CGA 300	%16" - 18 LH
3002193	801-15-510	ACETYLENE	500	0 - 15	30 RZ	400	CGA 510	%16" - 18 LH
3002194	801-145-540	OXYGEN	3000	0 - 145	150	4000	CGA 540	%16" - 18 RH
3004195	801-15-300 CS***	ACETYLENE	500	0 - 15	30 RZ	400	CGA 300	%16" - 18 LH
3004193	801-15-510 CS***	ACETYLENE	500	0 - 15	30 RZ	400	CGA 510	%16" - 18 LH
3004194	801-145-540 CS***	OXYGEN	3000	0 - 145	150	4000	CGA 540	%16" - 18 RH

CS*** Packaged in clamshell



HVAC PURGING

MODEL SHOWN: 25GX-500-580

DESCRIPTION

This single-stage nitrogen purging regulator is designed for performance and economy, it is with features typically available in more expensive regulators. Specifically designed for HVAC and other nitrogen pressure testing and blanketing applications. Both the 25GX-250 and 25GX-500 feature a "T" bar for easier adjustment at high pressures.

DETAILS

Capacity: Medium to heavy duty

C_v: 0.17

Gauges: 2.5" Steel dual scale

Pressure Regulation: 0.2 PSIG/100 PSIG

Seat: One-piece encapsulated seat design with internal filter and PTFE

Teflon® seat

Certifications: CGA E-4

Where Used: HVAC purging, pressure

testing and blanketing Weight: 3.2 lbs./1.45 kg.

Related Equipment:

Steel gauge guards Green (Oxygen) P/N: 4300239

Red (Fuel) P/N: 4300238 Outlet P/N: 9001426



Additional Technical Information: PG. 185

PART NO.	MODEL NO.	GAS	MAX. INLET PSIG	DELIVERY PRESSURE RANGE PSIG	SUPPLY PRESSURE GAUGE PSIG		OUTLET CONNECTION
3000616	25GX-250-580	Ar, He, N ₂	3000	0 - 250	4000	CGA 580	1/4" 45° Flare SAE CGA 165
3000606	25GX-500-580	Ar, He, N ₂	3000	0 - 500	4000	CGA 580	1/4" 45° Flare SAE CGA 165

MODEL

BEST VALUE

MODEL SHOWN: 25GX-145-540

DESCRIPTION

The 25GX is designed to be the next generation workhorse of the Harris industrial regulator line. It features larger, easier to read gauges and an ergonomic adjusting knob that also shields the adjusting mechanism from contaminants. ***Some models are available in clamshell packaging (CS).



Capacity: Medium to heavy duty

C.: 0.17

Gauges: 2.5" Steel dual scale

Pressure Regulation: 0.2 PSIG/100

Seat: One-piece encapsulated seat design with internal filter and PTFE Teflon® seat

Certification: UL® listed/CGA E-4

Featured In: Steelworker® Classic

& V-Series® kits

Weight: 2.9 lbs./1.32 kg.

Related Equipment: Steel gauge guards

Green (Oxygen) P/N: 4300239

Orders: 1.800.733.4043

Red (Fuel) P/N: 4300238



Additional Technical Information: PG. 186

	Additional Toolinioal Information, 1 d. 100										
PART NO.	MODEL NO.	GAS	MAX. INLET PSIG	DELIVERY PRESSURE RANGE PSIG	DELIVERY PRESSURE GAUGE PSIG	SUPPLY PRESSURE GAUGE PSIG	INLET CONNECTION	OUTLET CONNECTION			
3000350	25GX-15-300	ACETYLENE	500	0 - 15	30 RZ	400	CGA 300	%6" - 18 LH			
3000683	25GX-15-300 CS***	ACETYLENE	500	0 - 15	30 RZ	400	CGA 300	%16" - 18 LH			
3000380	25GX-15-510	ACETYLENE	500	0 - 15	30 RZ	400	CGA 510	%6" - 18 LH			
3000682	25GX-15-510 CS***	ACETYLENE	500	0 - 15	30 RZ	400	CGA 510	%6" - 18 LH			
3000450	25GX-50-510P	LPG*	500	0 - 50	60	400	CGA 510P	%6" - 18 LH			
3002450	25GX-50-510P CS***	LPG*	500	0-50	60	400	CGA 510P	%16" - 18 LH			
3000485	25GX-15-510P	LPG*	500	0 - 15	60	400	CGA 510P	%16" - 18 LH			
3001938	25GX-50-350	H ₂ Methane	3000	0-50	60	4000	CGA 350	%16" - 18 LH			
3000554	25GX-50-540	OXYGEN	3000	0-50	60	4000	CGA 540	%6" - 18 LH			
3000510	25GX-145-540	OXYGEN	3000	0 - 145	200	4000	CGA 540	%16" - 18 RH			
3000681	25GX-145-540 CS***	OXYGEN	3000	0 - 145	200	4000	CGA 540	%16" - 18 LH			
3000540	25GX-145-580	Ar, He, N ₂	3000	0 - 145	200	4000	CGA 580	%6" - 18 RH **			
3000550	25GX-145-590	INDUS. AIR	3000	0 - 145	200	4000	CGA 590	1/4" - NPT (M)			
3000599	25GX-145-320	CO ₂	3000	0 - 145	200	4000	CGA 320	5/8" - 18 (RH)			
3000806	25GX-200-580	Ar, He, N ₂	3000	0 - 200	400	4000	CGA 580	%16" - 18 RH **			

^{*}Regulators designed for propane service can be used with any other LPG fuel. NOT FOR USE WITH ACETYLENE.

3000485 has 30 PSIG plain face gauge



THE HARRIS PRODUCTS GROUP www.harrisproductsgroup.com

12

^{**}Supplied with %"-18 adaptor P/N: 9000002 ***Packaged in clamshell

MODEL

BEST FEATURES

DESCRIPTION

Model 425 is a premium, single-stage, industrial regulator that is an ideal choice for most industrial applications. This regulator incorporates a number of Harris features designed to make it a rugged, long-lasting performer, including an exclusive tamper-proof, self-reseating internal HP safety valve and a neoprene diaphragm. The 425 is also available in a multitude of pressure ranges and for all standard industry gases.*Some models are available in clamshell packaging (CS).

DETAILS

Capacity: Heavy duty

C_v: 0.17

Gauges: 2.5" brass **Pressure Regulation:** 0.2 PSIG/100 PSIG

Seat: One-piece encapsulated seat design with internal filter and PTFE Teflon® seat

Certifications: UL® listed/CGA E-4

Featured In:

Pipeliner® Classic kits Weight: 3.7 lbs./1.67 kg. **Related Equipment:**

Steel gauge guards

Green (Oxygen) P/N: 4300239 Red (Fuel) P/N: 4300238

Adaptor: 9/16 - 18(F) X 5/8" -18(F)





	00.1	inications. OL instea/Go	/\ L -T	.,		Additional Technical Information: PG. 186		
PART NO.	MODEL NO.	GAS	MAX. INLET PSIG	DELIVERY PRESSURE RANGE PSIG	DELIVERY PRESSURE GAUGE PSIG	SUPPLY PRESSURE GAUGE PSIG	INLET CONNECTION	OUTLET CONNECTION
3000816	425-15-300	ACETYLENE	500	0 - 15	30RZ	400	CGA 300	%16" - 18 LH
3004541	425-15-300 CS*	ACETYLENE	500	0 - 15	30RZ	400	CGA 300	%6" - 18 LH
3000815	425-15-510	ACETYLENE	500	0 - 15	30RZ	400	CGA 510	%6" - 18 LH
3004542	425-15-510 CS*	ACETYLENE	500	0 - 15	30RZ	400	CGA 510	%6" - 18 LH
3000713	425-50-510P	LPG**	3000	0 - 50	60	400	CGA 510P	%6" - 18 LH
3004543	425-50-510P CS*	LPG**	3000	0 - 50	60	400	CGA 510P	%6" - 18 LH
3000784	425-50A-350	H ₂ , METHANE	3000	0 - 50	60	4000	CGA 350	%6" - 18 LH
3000794	425-125A-350	H ₂ , METHANE	3000	0 - 125	200	4000	CGA 350	%6" - 18 LH
3000787	425-125-350	ETHYLENE, METHANE	3000	0 - 125	200	4000	CGA 350	%6" - 18 LH
3000795	425-50-540	OXYGEN	3000	0 - 50	60	4000	CGA 540	%6" - 18 RH
3000714	425-125-540	OXYGEN	3000	0 - 125	200	4000	CGA 540	%6" - 18 RH
3004544	425-125-540 CS*	OXYGEN	3000	0 - 125	200	4000	CGA 540	%6" - 18 RH
3000796	425-200-540	OXYGEN	3000	0 - 200	400	4000	CGA 540	%6" - 18 RH
3000762	425-125-346	MEDICAL AIR	3000	0 - 125	200	4000	CGA 346	%6" - 18 RH
3000764	425-200-346	MEDICAL AIR	3000	0 - 200	400	4000	CGA 346	%6" - 18 RH
3000821	425-125-590	INDUSTRIAL AIR	3000	0 - 125	200	4000	CGA 590	1/4" - NPT (M)
3000837	425-15-580	Ar, He, N ₂	3000	0 - 15	30	4000	CGA 580	%6" - 18 RH
3000843	425-50-580	Ar, He, N ₂	3000	0 - 50	50	4000	CGA 580	%6" - 18 RH
3000767	425-125-580	Ar, He, N ₂	3000	0 - 125	200	4000	CGA 580	%6" - 18 RH
3000765	425-125A-580	Ar, He, N ₂ ***	3000	0 - 125	200	4000	CGA 580	%6" - 18 RH
3000773	425-200-580	Ar, He, N ₂	3000	0 - 200	400	4000	CGA 580	%6" - 18 RH
3000848	425-15-555	BUTANE	3000	0 - 15	30	4000	CGA 555	%6" - 18 RH
3000775	425-125-320	CO ₂	3000	0 - 125	200	4000	CGA 320	%6" - 18 RH

^{*} Models with "CS" suffix are clamshell packaged.

Orders: 1.800.733.4043

PRO INFO

CHOOSE THE RIGHT HARRIS FLOW CONTROL DEVICES

One of the most common uses for gas flow control devices in the industrial gas market is to control shielding gases for GTAW (TIG) and GMAW (MIG) welding. No other manufacturer in the industry offers a more complete line of shielding gas equipment than Harris. Harris offers many designs and models of flow meters, flow meter regulators and flow gauge regulators for all gas supply systems, highpressure cylinders, liquid cylinders and pipelines.

CONTACT YOUR HARRIS REPRESENTATIVE FOR THE FEATURES AND BENEFITS THAT BEST FIT YOUR APPLICATION(S).



^{**}Regulators designed specifically for propane service can be used with any of the other welding grade liquid petroleum gases. NOT FOR USE WITH ACETYLENE.

^{***}Models with anti-vibrator "A" for He and H_a applications feature the standard Harris internal safety.

45

MODEL

DESCRIPTION

HEAVY DUTY REGULATORS

The Model 45 single stage regulator is available with a neoprene diaphragm for extra safety, longer life, and greater dependability. Model 45 regulators have internal, tamper-proof high pressure safeties.

DETAILS

Capacity: Heavy duty

C_v: 0.17

Gauges: 2.5" brass

Seat: One-piece encapsulated seat design with PTFE Teflon® seat

Pressure Regulation: .2 PSI/100 PSIG

Certification: CGA E-4 Weight: 3.2 lbs./ 1.45 kg. Related Equipment: Steel gauge guards

Green (Oxygen) P/N: 4300239 Red (Fuel) P/N: 4300238



Additional Technical Information: PG. 187

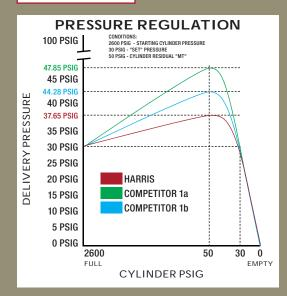
PART NO.	Model NO.	GAS	MAX. INLET PSIG	DELIVERY PRESSURE RANGE PSIG	SUPPLY PRESSURE GAUGE PSIG	INLET CONNECTION	OUTLET CONNECTION
3001781	45-145-540	OXYGEN	3000	0 - 145	4000	CGA 540	⁹ / ₁₆ " - 18RH
3001782	45-15-510	ACETYLENE	500	0 - 15	400	CGA 510	%6" - 18LH
3001783	45-15-300	ACETYLENE	500	0 - 15	400	CGA 300	%6" - 18LH

PRO INFO: THE TRUE MEASURE OF A REGULATOR

HARRIS MODEL 450

Performance = Pressure Regulation

There is a reason they are called "pressure" regulators. Regulators take unusable high pressure, for example, from a cylinder and break it down into a lower usable pressure. This is the true function of a regulator. How well a regulator maintains the lower pressure, despite the changes in pressure upstream, is the true measure of a regulator. The more constant the set pressure is held, the better the regulator. The Harris Model 450 offers superior pressure regulation over competitive models.



Pressure Comparison

Both of the competitive models, delivery pressure rises twice as fast as the Harris Model 450. This is important because the Harris Model 450 user will get a better, more constant delivery pressure, as the cylinder empties. Additionally, the user won't have to adjust the regulator as much, meaning more time spent working.

PRESSURE R	ISE							
HARRIS 450 "RISE" = 0.30 PSIG FOR EVERY 100 PSIG DECAY IN CYLINDER								
0.30 X (2600-50) 100	=	<u>.3 X 2550</u> 100	= 7.65 PSIG					
COMPETITIVE MODEL 1	a "RISE" = 0.56 P	SIG FOR EVERY 100 PS	SIG DECAY IN CYLINDER					
0.56 X (2600-50) 100	=	<u>.56 X 2550</u> 100	= 14.28 PSIG					
COMPETITIVE MODEL 1	b "RISE" = 0.56 F	SIG FOR EVERY 100 PS	SIG DECAY IN CYLINDER					
0.70 X (2600-50) 100	=	<u>.7 X 2550</u> 100	= 17.85 PSIG					

Model Number	Pressure Rise PSI / 100 PSI	Change In Delivery Pressure	Final Outlet Pressure	Percent Change
Harris Model 450	0.30	+ 7.65	37.65	25%
Competitive Model 1a	0.56	+ 14.28	44.28	47%
Competitive Model 1b	0.70	+ 17.85	47.85	60%

Calculations were performed per the Compressed Gas Association (CGA) E-4 standard. It is the most up-to-date and comprehensive regulator standard in the world today for the industry. It defines product safety and production test requirements and it defines performance characteristics required to meet field applications



STAINLESS STEEL DIAPHRAGM

MODEL SHOWN: 450-125-540

OGT MODEL

DESCRIPTION

The Model 450 is an economically priced industrial duty regulator, but with premium features found only in high priced regulators. The 450 has a stainless steel diaphragm and a Harris exclusive internal tamper-proof self-reseating safety. *Some models are available in clamshell packaging (CS*).

DETAILS

Capacity: Heavy duty

C_v: 0.17

Gauges: 2.5" brass **Pressure Regulation:** 0.3 PSIG/100 PSIG

Seat: One-piece encapsulated seat design with internal filter and PTFE Teflon® seat

Certifications: UL® listed/CGA E-4

Weight: 4.6 lbs./2.09 kg.



Additional Technical Information: PG. 187

				İ			il .	
PART NO.	MODEL NO.	GAS	MAX. INLET PSIG	DELIVERY PRESSURE RANGE PSIG	DELIVERY PRESSURE GAUGE PSIG	SUPPLY PRESSURE GAUGE PSIG	INLET	OUTLET CONNECTION
3002493	450-15-300	ACETYLENE	500	0 - 15	30RZ	400	CGA 300	%16" - 18 LH
3004545	450-15-300 CS	ACETYLENE	500	0 - 15	30RZ	400	CGA 300	%16" - 18 LH
3002494	450-15-510	ACETYLENE	500	0 - 15	30RZ	400	CGA 510	%16" - 18 LH
3002446	450-15-510 CS	ACETYLENE	500	0 - 15	30RZ	400	CGA 510	%16" - 18 LH
3002495	450-50-510P	LPG**	500	0 - 50	100	400	CGA 510P	%16" - 18 LH
3004547	450-50-510P CS	LPG**	500	0 - 50	100	400	CGA 510P	%16" - 18 LH
3002496	450-50-540	OXYGEN	3000	0 - 50	100	4000	CGA 540	%16" - 18 RH
3002497	450-125-540	OXYGEN	3000	0 - 125	200	4000	CGA 540	%16" - 18 RH
3004548	450-125-540 CS	OXYGEN	3000	0 - 125	200	4000	CGA 540	%16" - 18 RH
3002499	450-200-540	OXYGEN	3000	0 - 200	400	4000	CGA 540	%16" - 18 RH
3002498	450-125-580	AR, HE, N ₂	3000	0 - 125	200	4000	CGA 580	%" - 18 RH
3004492	450-200-580	AR, HE, N ₂	3000	0 - 200	400	4000	CGA 580	%" - 18 RH

^{*} Models with "CS" suffix are clamshell packaged.

STAINLESS STEEL DIAPHRAGM

MODEL SHOWN: 45S-145-540



The Model 45S single stage regulator has a stainless steel diaphragm for extra safety, longer life, and greater dependability. Harris 45S regulators have a Harris exclusive internal, tamper-proof, self-seating safety.

DETAILS

Capacity: Heavy duty

C_v: 0.17

Gauges: 2.5" brass

Seat: One-piece encapsulated seat design with internal filter and

PTFE Teflon® seat

Pressure Regulation:

.3 PSI/ 100 PSIG

Certifications: CGA E-4

Featured In: Ironworker® kits Weight: 3.2 lbs./ 1.45 kg. Related Equipment:

Steel gauge guards

Green (Oxygen) P/N: 4300239
Red (Fuel) P/N: 4300238



Additional Technical Information: PG. 188

PART NO.	Model NO.	GAS	MAX. INLET PSIG	DELIVERY PRESSURE RANGE PSIG	SUPPLY Pressure gauge PSIG	INLET CONNECTION	OUTLET CONNECTION
3001776	45S-145-540	OXYGEN	3000	0 - 145	4000	CGA 540	%16" - 18RH
3001777	45S-15-510	ACETYLENE	500	0 - 15	400	CGA 510	%16" - 18LH
3001778	45S-15-300	ACETYLENE	500	0 - 15	400	CGA 300	%16" - 18LH

Orders: 1.800.733.4043



MODEL

^{**}Regulator designed specifically for propane service can be used with any of the other welding grade liquid petroleum gases. NOT FOR USE WITH ACETYLENE.

GAUGELESS

20

MODEL

DESCRIPTION

The Model 29 gaugeless regulator is specifically designed for use in installations where rough handling of gas apparatus is commonplace. The color coded cylinder contents indicator and the delivery pressure calibration on the bonnet are easy to read.

DETAILS

Capacity: Heavy duty

C_v: 0.17 Gauges: N/A Pressure Regulation: 0.2 PSIG/100 PSIG

Seat: One-piece encapsulated seat design with internal filter and PTFE

Teflon® seat



Additional Technical Information: PG. 186

PART NO.	MODEL NO.	GAS	MAX. INLET PSIG	DELIVERY PRESSURE RANGE PSIG	DELIVERY PRESSURE GAUGE PSIG	SUPPLY PRESSURE GAUGE PSIG	INLET CONNECTION	OUTLET CONNECTION
3600260	29-15C-510	ACETYLENE	500	0 - 15	-	-	CGA 510	%16" - 18 LH
3600250	29-15C-300	ACETYLENE	500	0 - 15	-	-	CGA 300	%16" - 18 LH
3600320	29-50C-510P	LPG*	500	0 - 50	-	-	CGA 510P	%16" - 18 LH
3600340	29-100C-540	OXYGEN	3000	0 - 100	-	-	CGA 540	%16" - 18 RH
3600200	29-100C-540SG	OXYGEN	3000	0 - 100	-	-	CGA 540SG	%16" - 18 RH
3600345	29-100C-580	Ar, He, N ₂	3000	0 - 100	-	-	CGA 580	%16" - 18 RH

Certifications: UL® listed/CGA E-4

Weight: 2.7 lbs./1.22 kg.

OSSMODEL

LIQUID CYLINDER GASEOUS WITHDRAWAL

MODEL SHOWN: 330-125-580

DESCRIPTION

The Model 330 regulator allows for gaseous withdrawal from oxygen, carbon dioxide, argon and/or nitrogen liquid cylinders. It has a stainless steel diaphragm and a tamper-proof, self-reseating internal HP safety valve. Its unique design permits inlet pressures of up to 3000 PSIG for use on high pressure cylinders. The model 330 has an auxiliary plugged low pressure port.

DETAILS

Capacity: Heavy duty

C_v: 0.37

Gauges: 2" Brass **Pressure Regulation:** 0.2 PSIG/100 PSIG

Seat: One-piece encapsulated seat design with internal filter and PTFE Teflon® seat

Certifications: CGA E-4 **Where Used:** Cryogenic cylinders for vapor withdrawal **Weight:** 4.3 lbs./1.95 kg.



Additional Technical Information: PG. 188

PART NO.	MODEL NO.	GAS	MAX. INLET PSIG	DELIVERY PRESSURE RANGE PSIG	DELIVERY PRESSURE GAUGE PSIG	SUPPLY PRESSURE GAUGE PSIG	INLET CONNECTION	OUTLET
3001090	330-125-540	OXYGEN	3000	0 - 125	200	-	CGA 540	%6" - 18
3001093	330-350-540	OXYGEN	3000	0 - 350	500	-	CGA 540	%6" - 18
3001097	330-500-540	OXYGEN	3000	0 - 500	600	-	CGA 540	1/4" - NPT
3001091	330-125-580	Ar, NITROGEN	3000	0 - 125	200	-	CGA 580	%6" - 18
3001094	330-350-580	Ar, NITROGEN	3000	0 - 350	500	-	CGA 580	%6" - 18
3001098	330-500-580	Ar, NITROGEN	3000	0 - 500	600	-	CGA 580	1/4" - NPT
3001092	330-125-320	CO ₂	3000	0 - 125	200	-	CGA 320	%6" - 18
3001095	330-350-320	CO ₂	3000	0 - 350	500	-	CGA 320	%6" - 18
3001099	330-500-320	CO ₂	3000	0 - 500	600	-	CGA 320	1/4" - NPT

^{*}Regulator designed specifically for propane service can be used with any of the other welding grade liquid petroleum gases. NOT FOR USE WITH ACETYLENE.

CONSTANT PRESSURE/HIGH FLOW DOME LOADED

MODEL SHOWN: HP750-500-3000



DESCRIPTION

The Model HP750 series dome loaded regulator is a high pressure, high flow dome loaded regulator system. The key to the performance of this regulator is the servodome load technology. The servo-dome load feature allows the regulator to supply high flow rates with straight line pressure regulation. Typical applications include high flow laser assist gases, pressure transfer, blanketing and high flow manifolds and lasers too.

DETAILS

Capacity: High flow/constant pressure **C**_v: 0.55 for 3000 PSIG inlet models 0.40 for 5500 PSIG inlet models

Gauges: 2.5" Brass - psi/bar

Pressure Regulation:

0.3 PSIG/100 PSIG on 5500 inlet models 0.5 PSIG/100 PSIG on 3000 PSIG inlet models

Bushing: ½" MNPT x ¼" NPT (F) P/N:9005806

Seat: One-piece encapsulated seat design with internal filter and PTFE Teflon® seat for 3000 PSIG models CTFE

Additional Technical Information: PG. 189

(Kel-F®) for 5500 PSIG Models

Certifications: CGA E-4 Weight: 8.5 lbs./3.85 kg.

Related Options: Panel Mount Nut: P/N: 9100887 Adapters: CGA 580 P/N: 9103616, CGA 540 P/N:9103615,

CGA 680 P/N: 9103617

PART NO.	MODEL NO.	GAS	MAX. INLET PSIG	DELIVERY PRESSURE RANGE PSIG	DELIVERY PRESSURE GAUGE PSIG	SUPPLY PRESSURE GAUGE PSIG	INLET CONNECTION	OUTLET CONNECTION
3000865	HP750-250-3000	NON CORROSIVE	3000	0 - 250	400	4000	½" NPT (F)	½" NPT (F)
3000860	HP750-500-3000	NON CORROSIVE	3000	0 - 500	600	4000	½" NPT (F)	½" NPT (F)
3000866	HP750-1000-3000	NON CORROSIVE	3000	0 - 1000	2000	4000	½" NPT (F)	½" NPT (F)
3000867	HP750-250-5500	NON CORROSIVE	5500	0 - 250	400	6000	½" NPT (F)	½" NPT (F)
3000868	HP750-500-5500	NON CORROSIVE	5500	0 - 500	600	6000	½" NPT (F)	½" NPT (F)
3000869	HP750-1000-5500	NON CORROSIVE	5500	0 - 1000	2000	6000	½" NPT (F)	½" NPT (F)
3000951	HP750-250-540	NON CORROSIVE	3000	0 - 250	400	4000	CGA 540	½" NPT (F)
3000952	HP750-500-580	NON CORROSIVE	3000	0 - 500	600	4000	CGA 580	½" NPT (F)

PRO INFO

SERVO-DOME LOADED TECHNOLOGY The servo-dome load feature automatically adjusts the regulator as the cylinder pressure declines which helps maintain a steady outlet pressure and flow rate without user adjustment. Unlike competitive models, the Harris Model 750 is a rugged one piece unit with no external tubing.

CONTACT YOUR HARRIS REPRESENTATIVE FOR THE FEATURES AND BENEFITS THAT BEST FIT YOUR APPLICATION(S).



ULTRA HIGH PRESSURE UP TO 7500 PSI INLET

MODEL SHOWN: 8700-2500-350

MODEL

DESCRIPTION

The Model 8700 is a single-stage, high pressure regulator designed to operate on high pressure cylinders up to 7500 PSIG. Typical applications include high pressure testing, charging accumulators and pressurizing aircraft struts. Models for inert gas and air are self-relieving for safety.

DETAILS

Capacity: Ultra high pressure

C,: 0.08

Gauges: 2.5" Brass psi/bar

Pressure Regulation: 3.3 PSIG/100 PSIG

Seat: One-piece encapsulated seat design with internal filter and CTFE (Kel F®) seat **Certifications: CGA E-4**

Related Items:

Panel mount nut P/N: 9100887 Weight: 5.8 lbs./2.63 kg.



Additional Technical Information: PG. 190

PART NO.	MODEL NO.	GAS	MAX. INLET PSIG	DELIVERY PRESSURE RANGE PSIG	DELIVERY PRESSURE GAUGE PSIG	SUPPLY PRESSURE GAUGE PSIG	INLET CONNECTION	OUTLET CONNECTION
3200306	8700-1500-540	OXYGEN	3000	0 - 1500	3000	4000	CGA 540	1/4" - SS TUBE FITTING
3200307	8700-2500-540	OXYGEN	3000	0 - 2500	4000	4000	CGA 540	1/4" - SS TUBE FITTING
3200308	8700-1500-540SG	OXYGEN	3000	0 - 1500	3000	4000	CGA 540	1/4" - SS TUBE FITTING
3200309	8700-2500-540SG	OXYGEN	3000	0 - 2500	4000	4000	CGA 540	1/4" - SS TUBE FITTING
3200273	8700-800-590*	INDUST. AIR	3000	0 - 800	1000	4000	CGA 590	1/4" - SS TUBE FITTING
3200304	8700-1500-590*	INDUST. AIR	3000	0 - 1500	3000	4000	CGA 590	1/4" - SS TUBE FITTING
3200305	8700-2500-590*	INDUST. AIR	3000	0 - 2500	4000	4000	CGA 590	1/4" - SS TUBE FITTING
3200270	8700-800-346*	MEDICAL AIR	3000	0 - 800	1000	4000	CGA 346	1/4" - SS TUBE FITTING
3200310	8700-1500-346*	MEDICAL AIR	3000	0 - 1500	3000	4000	CGA 346	1/4" - SS TUBE FITTING
3200311	8700-2500-346*	MEDICAL AIR	3000	0 - 2500	3000	4000	CGA 346	1/4" - SS TUBE FITTING
3200312	8700-1500-347*	MEDICAL AIR	5500	0 - 1500	3000	6000	CGA 347	1/4" - SS TUBE FITTING
3200314	8700-3000-347*	MEDICAL AIR	5500	0 - 3000	4000	6000	CGA 347	1/4" - SS TUBE FITTING
3200315	8700-4500-347*	MEDICAL AIR	5500	0 - 4500	6000	6000	CGA 347	1/4" - SS TUBE FITTING
3200320	8700-1500-677*	Ar, He, N ₂	7500	0 - 1500	3000	10000	CGA 677	1/4" - SS TUBE FITTING
3200321	8700-3000-677*	Ar, He, N ₂	7500	0 - 3000	4000	10000	CGA 677	1/4" - SS TUBE FITTING
3200322	8700-4500-677*	Ar, He, N ₂	7500	0 - 4500	6000	10000	CGA 677	1/4" - SS TUBE FITTING
3200323	8700-6000-677*	Ar, He, N ₂	7500	0 - 6000	10000	10000	CGA 677	1/4" - SS TUBE FITTING
3200324	8700-1500-680*	Ar, He, N ₂	5500	0 - 1500	3000	6000	CGA 680	1/4" - SS TUBE FITTING
3200326	8700-3000-680*	Ar, He, N ₂	5500	0 - 3000	4000	6000	CGA 680	1/4" - SS TUBE FITTING
3200327	8700-4500-680*	Ar, He, N ₂	5500	0 - 4500	6000	6000	CGA 680	1/4" - SS TUBE FITTING
3200272	8700-800-580*	Ar, He, N ₂	3000	0 - 800	1000	4000	CGA 580	1/4" - SS TUBE FITTING
3200300	8700-1500-580*	Ar, He, N ₂	3000	0 - 1500	3000	4000	CGA 580	1/4" - SS TUBE FITTING
3200301	8700-2500-580*	Ar, He, N ₂	3000	0 - 2500	4000	4000	CGA 580	1/4" - SS TUBE FITTING
3200271	8700-800-350	H ₂ , METHANE	3000	0 - 800	1000	4000	CGA350	1/4" - SS TUBE FITTING
3200302	8700-1500-350	H ₂ , METHANE	3000	0 - 1500	3000	4000	CGA 350	1/4" - SS TUBE FITTING
3200303	8700-2500-350	H ₂ , METHANE	3000	0 - 2500	4000	4000	CGA 350	1/4" - SS TUBE FITTING
3200316	8700-1500-695	H ₂ , METHANE	5500	0 - 1500	3000	6000	CGA 695	1/4" - SS TUBE FITTING
3200318	8700-3000-695	H ₂ , METHANE	5500	0 - 3000	4000	6000	CGA 695	1/4" - SS TUBE FITTING
3200319	8700-4500-695	H ₂ , METHANE	5500	0 - 4500	6000	6000	CGA 695	1/4" - SS TUBE FITTING

^{*}Self venting for safety and ease of adjustment

SG - Surge Guard - for Safety with Oxygen





DESCRIPTION

The Model 3500 is specifically designed to provide high gas flows from cylinders and to supply manifold gas systems. It is also ideal for special high flow cylinder applications such as heavy cutting and heating. All models offer dual port outlets. All models have a neoprene diaphragm.

DETAILS

Capacity: High pressure,

high flow

C_v: 0.55 and 0.4

Gauges: 2.5" Brass

Pressure Regulation: 1.6 PSIG/100 PSIG on 0.55

C, models & 0.9 PSIG/100 PSIG on 0.4 C, models

Seat: One-piece encapsulated seat design with internal filter and CTFE (Kel F®) seat

Certifications: CGA E-4 **Related Items:**

1/4" plug P/N: 9000306 3/8" plug P/N: 9000373

Weight: 4.6 lbs./2.09 kg.



Additional Technical Information: PG. 191

PART NO.	MODEL NO.	GAS	MAX. INLET PSIG	DELIVERY PRESSURE RANGE PSIG	DELIVERY PRESSURE GAUGE PSIG	SUPPLY PRESSURE GAUGE PSIG	INLET	OUTLET CONNECTION
3003504	3500-15-510	ACETYLENE	500	0 - 15	30	400	CGA 510	%6" - 18 LH
3003505	3500-15-300	ACETYLENE	500	0 - 15	30	400	CGA 300	%6" - 18 LH
3003514	3500-50-510P	LPG*	500	0 - 50	100	400	CGA 510P	%6" - 18 LH
3003503	3500-125-350	H ₂ , METHANE	3000	0 - 125	200	4000	CGA 350	%6" - 18 LH
3003509	3500-125-695	H ₂ , METHANE	5500	0 - 125	200	6000	CGA 695	%6" - 18 LH
3003513	3500-200-350	H ₂ , METHANE	3000	0 - 200	400	4000	CGA 350	%6" - 18 LH
3003518	3500-200-695	H ₂ , METHANE	5500	0 - 200	400	6000	CGA 695	%6" - 18 LH
3003500	3500-125-540	OXYGEN	3000	0 - 125	200	4000	CGA 540	%6" - 18 RH
3003510	3500-200-540	OXYGEN	3000	0 - 200	400	4000	CGA 540	%6" - 18 RH
3003502	3500-125-346	AIR	3000	0 - 125	200	4000	CGA 346	%6" - 18 RH
3003508	3500-125-347	AIR	5500	0 - 125	200	6000	CGA 347	%6" - 18 RH
3003512	3500-200-346	AIR	3000	0 - 200	400	4000	CGA 346	%6" - 18 RH
3003517	3500-200-347	AIR	5500	0 - 200	400	6000	CGA 347	%6" - 18 RH
3003501	3500-125-580	Ar, He, N ₂	3000	0 - 125	200	4000	CGA 580	5⁄8" - 18 RH
3003507	3500-125-680	Ar, He, N ₂	5500	0 - 125	200	6000	CGA 680	%" - 18 RH
3003511	3500-200-580	Ar, He, N ₂	3000	0 - 200	400	4000	CGA 580	%" - 18 RH
3003516	3500-200-680	Ar, He, N ₂	5500	0 - 200	400	6000	CGA 680	5⁄8" - 18 RH
3003540	3500-400-580	Ar, He, N ₂	3000	0 - 400	500	4000	CGA 580	%" - NPT (M)
3003541	3500-600-580	Ar, He, N ₂	3000	0 - 600	1000	4000	CGA 580	%" - NPT(M)

^{*}Regulators designed specifically for propane service can be used with any of the other welding grade liquid petroleum gases. NOT FOR USE WITH ACETYLENE.

3500 MOTOR SPORTS REGULATOR

MODEL SHOWN: 3500-600-580



DESCRIPTION

The Model 3500 is ideal for wheel guns used in NASCAR®, IRL® and CART® racing. In addition, our Model 3500-600-580 is especially designed for integral pit jack systems common in IRL® and CART® vehicles. Both models feature a 1/4" NPT(F) auxiliary delivery port.



PART NO.	MODEL NO.	GAS	MAX. INLET PSIG	DELIVERY PRESSURE RANGE PSIG	DELIVERY PRESSURE GAUGE PSIG	SUPPLY PRESSURE GAUGE PSIG	INLET CONNECTION	OUTLET CONNECTION
3003538	3500-400-580	Ar, He, N ₂	3000	0-400	500	4000	CGA 580	%" NPT(M)
3003539	3500-600-580	Ar, He, N ₂	3000	0-600	1000	4000	CGA 580	%" NPT(M)



^{**}All 3500 series have auxiliary ports. Those with 9/6" "outlet connections" have 3/6" auxiliary ports. Those with 9/6" or 5/6" connections have 3/8" auxiliary connections.

MODEL TYR WARRANT WARR

HIGH FLOW MANIFOLD

DESCRIPTION

The Model 3510 is a high flow manifold regulator. It is equipped with inlet and outlet connections required on Harris manifold systems. The body ports are $\frac{1}{2}$ " NPT for direct mounting in piping systems. The 3510 now features both a $\frac{1}{4}$ " NPT high and $\frac{1}{4}$ " NPT low pressure port. All models have a neoprene diaphragm.

DETAILS

Capacity: Heavy duty **C_v:** 0.4 for 15 PSIG models 0.55 for all other models

Gauges: 2.5" Brass psi/bar

Seat: One-piece encapsulated seat design with internal filter and PTFE Teflon® seat. 15 PSIG models have neoprene seat. Pressure Regulation: 1.6 PSIG/100 PSIG

Certifications: CGA E-4

Where Used: Manifold systems,

pipeline systems

Weight: 5.5 lbs./2.49 kg.



Additional Technical Information: PG. 191

PART NO.	MODEL NO.	GAS	MAX. INLET PSIG	DELIVERY PRESSURE RANGE PSIG	DELIVERY PRESSURE GAUGE PSIG	SUPPLY PRESSURE GAUGE PSIG	INLET CONNECTION	OUTLET CONNECTION
3003547**	3510-15-LH	FUEL GAS	400	0 - 15	30	400	1.00-11.5 NPS LH (M)	1.00-11.5 NPS LH (F)
3003548*	3510-125-LH	FUEL GAS	3000	0 - 125	200	4000	1.00-11.5 NPS LH (M)	1.00-11.5 NPS LH (F)
3003551*	3510-200-LH	FUEL GAS	3000	0 - 100	400	4000	1.00-11.5 NPS LH (M)	1.00-11.5 NPS LH (F)
3003546**	3510-15-RH	NON-FUEL GAS	400	0 - 15	30	400	1.00-11.5 NPS RH (M)	1.00-11.5 NPS RH (F)
3003549	3510-125-RH	NON-FUEL GAS	3000	0 - 125	200	4000	1.00-11.5 NPS RH (M)	1.00-11.5 NPS RH (F)
3003550	3510-200-RH	NON-FUEL GAS	3000	0 - 200	400	4000	1.00-11.5 NPS RH (M)	1.00-11.5 NPS RH (F)

^{*}NOT FOR USE WITH ACETYLENE.

CYLINDER/PIPELINE HIGH FLOW

MODEL SHOWN: HP 3520-25NPT(F)



The Model 3520 is a high flow, two gauge, in-line manifold regulator for pipeline and other applications up to 3000 PSIG inlet pressure. Typically used for high flow, non-corrosive gas applications, high purity gas applications, process analyzer gases and bulk gas distribution systems. Models with a 15 lb delivery pressure have a neoprene diaphragm. All models with a delivery pressure of 50 PSIG and above have a stainless steel diaphragm.

DETAILS

Capacity: High flow

C_u: 0.55

Gauges: 2.5" Brass - psi/bar

Pressure Regulation:

1.6 PSIG/100 PSIG

Seat: One-piece encapsulated seat design with internal filter and PTFE Teflon® seat. 15

PSIG model has neoprene seat.

HP Safety: External, self-seating,

captured vent

Certifications: CGA E-4 **Where Used:** Manifold systems,

pipeline systems

Related Items: CGA adaptor kits: CGA 540 - P/N: 9103615,

CGA 580 - P/N: 9103616

Weight: 4.5 lbs./2.04 kg.



Additional Technical Information: PG. 192

PART NO.	MODEL NO.	GAS	MAX. INLET PSIG	DELIVERY PRESSURE RANGE PSIG	DELIVERY PRESSURE GAUGE PSIG	SUPPLY PRESSURE GAUGE PSIG	INLET CONNECTION	OUTLET CONNECTION
3003560	HP 3520-15	NON CORROSIVE	500	0 - 15	30	600	½" - NPT(F)	½" - NPT(F)
3003561	HP 3520-50	NON CORROSIVE	3000	0 - 50	100	4000	½" - NPT(F)	½" - NPT(F)
3003562	HP 3520-125	NON CORROSIVE	3000	0 - 125	200	4000	½" - NPT(F)	½" - NPT(F)
3003563	HP 3520-250	NON CORROSIVE	3000	0 - 250	400	4000	½" - NPT(F)	½" - NPT(F)
3003564	HP 3520-500	NON CORROSIVE	3000	0 - 500	600	4000	½" - NPT(F)	½" - NPT(F)

^{**} NOT FOR HIGH PRESSURE CYLINDER GASES CGAs Gas-996(RH), 997(LH)



HIGH FLOW PIPELINE

DESCRIPTION

The Model 3530 is a brass barstock regulator for pipeline and manifold applications, plumbed in-line for inlet pressures up to 3000 PSIG. Designed for non-corrosive, high flow gas applications, process analyzer gases, laser gas systems and emission monitoring system gases. Models for high pressure inlet (500 PSI) include a high pressure external safety. Models with a 15 lb delivery pressure have a neoprene diaphragm. All models with a delivery pressure of 50 PSIG and above have a stainless steel diaphragm.

DETAILS

Capacity: High flow

C: 0.55

Gauges: 2.5" Brass psi/bar

Pressure Rise: 1.6 PSIG/100 PSIG

Seat: One-piece encapsulated valve design with internal filter and PTFE Teflon®

seat

HP Safety: External, Self-seating,

Captured vent

Certifications: CGA E-4

Where Used: Manifold systems, pipeline

systems

Related Items: Brass bushing to convert ports. 1/4" NPT (F) x 1/2" MNPT (M)

P/N: 9005806

Weight: 4.3 lbs./1.95 kg.



Additional Technical Information: PG. 192

PART NO.	MODEL NO.	GAS	MAX. INLET PSIG	DELIVERY PRESSURE RANGE PSIG	DELIVERY PRESSURE GAUGE PSIG	SUPPLY PRESSURE GAUGE PSIG	INLET CONNECTION	OUTLET CONNECTION
4000800	HP 3530-15	NON CORROSIVE	500	0 - 15	30	-	½" - NPT (F)	½" - NPT (F)
4000801	HP 3530-50	NON CORROSIVE	3000	0 - 50	100	-	½" - NPT (F)	½" - NPT (F)
4000802	HP 3530-125	NON CORROSIVE	3000	0 - 125	200	-	½" - NPT (F)	½" - NPT (F)
4000803	HP 3530-250	NON CORROSIVE	3000	0 - 250	400	-	½" - NPT (F)	½" - NPT (F)
4000804	HP 3530-500	NON CORROSIVE	3000	0 - 500	600	-	½" - NPT (F)	½" - NPT (F)

ULTRA HIGH FLOW PIPELINE

MODEL SHOWN: 3540-50-1/2" NPT(F)0

DESCRIPTIONThe Model 3540 is a single-stage, neoprene diaphragm, brass barstock regulator. It is designed specifically for applications demanding extremely high gas flows even at low incoming pressures. The 3540 features 8 functional body ports, two 1/2" NPT and six 1/4" NPT that can be used for a wide variety of inlet/outlet and gauge location configurations.

DETAILS

Capacity: Ultra high flow

C_v: 1.0

Gauges: 2.5" Brass psi/bar

Pressure Regulation: 5.5 PSIG/100 PSIG

Seats: One-piece encapsulated valve design with internal filter and neoprene

seats

Certifications: CGA E-4

Where Used: High flow pipeline, manifold

systems and bulk systems

Related Items:

Stainless steel bushing 1/4" NPT (F) x 1/2"

MNPT P/N: 9005806

Panel Mount: Rear panel mountable

Weight: 6.9 lbs./3.13 kg..



Additional Technical Information: PG. 193

PART NO.	MODEL NO.	GAS	MAX. INLET PSIG	DELIVERY PRESSURE RANGE PSIG	DELIVERY PRESSURE GAUGE PSIG	SUPPLY PRESSURE GAUGE PSIG/BAR	INLET CONNECTIONS (F)	OUTLET CONNECTIONS (F)
4000950	HP 3540-15	NON CORROSIVE	500	0 - 15	30	600/40	½" - NPT (F)	½" - NPT (F)
4000951	HP 3540-50	NON CORROSIVE	500	0 - 50	100	600/40	½" - NPT (F)	½" - NPT (F)
4000952	HP 3540-125	NON CORROSIVE	500	0 - 125	200	600/40	½" - NPT (F)	½" - NPT (F)
4000953	HP 3540-250	NON CORROSIVE	500	0 - 250	400	600/40	½" - NPT (F)	½" - NPT (F)

ULTRA HIGH FLOW PIPELINE

MODEL SHOWN: 3560-125-1/2" NPT (F)

DESCRIPTION

The Model 3560 is a single-stage neoprene diaphragm brass barstock regulator. It is designed specifically for applications demanding extremely high gas flows at low incoming pressures. The 3560 features eight functional body ports, two 1/2" and six 1/4" ports allowing for a wide selection of inlets/outlets and gauge location configurations. It's auxiliary HP gauge port allows the 3560 be used for low pressure cylinder applications.

DETAILS

Capacity: Ultra high flow

C_v: 1.0

Gauges: 2.5" Brass psi/bar

Pressure Regulation: 5.5 PSIG/100 PSIG

Seat: One-piece encapsulated valve design with internal filter and neoprene seats

Certifications: CGA E-4

Where Used: High flow pipeline, manifold systems and bulk systems

Related Items:

Brass bushing 1/4" NPT (F) x 1/2"MNPT (M)

P/N: 9005806

Plug ¼" NPT hex socket P/N: 9000495 **Panel Mount:** Rear panel mountable

Weight: 6.7 lbs./3.04 kg.

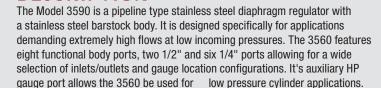


Additional Technical Information: PG. 193

PART NO.	MODEL NO.	GAS	INLET	DELIVERY PRESSURE RANGE PSIG	DELIVERY PRESSURE GAUGE PSIG	SUPPLY PRESSURE GAUGE PSIG/BAR	INLET CONNECTIONS (F)	OUTLET CONNECTIONS (F)
4000959	3560-15	NON CORROSIVE	500	0 - 15	30	N/A	½" NPT	½" NPT
4000960	3560-50	NON CORROSIVE	500	0 - 50	100	N/A	½" NPT	½" NPT
4000961	3560-125	NON CORROSIVE	500	0 - 125	200	N/A	½" NPT	½" NPT
4000962	3560-250	NON CORROSIVE	500	0 - 250	400	N/A	½" NPT	½" NPT

ULTRA HIGH FLOW PIPELINE WITH STAINLESS STEEL DIAPHRAGM AND BODY DESCRIPTION

MODEL SHOWN: 3590-125-1/2" NPT (F)



DETAILS

Capacity: Ultra high flow

C_v: 1.0

Gauges: 2" Stainless steel psi/bar

Pressure Regulation: 5.5 PSIG rise/100 PSIG

Seat: One-piece encapsulated valve design

with internal filter and PTFE $^{\! \rm B}$ seats

Certifications: CGA E-4

Where Used: Manifold and pipeline systems, bulk systems

Related Items: Stainless steel bushing ¼" NPT (F) x ½"MNPT P/N: 9005752 Stainless steel plug ¼" NPT hex socket P/N: 9000553

Panel Mount: Rear panel mountable

Orders: 1.800.733.4043

Weight: 6.9 lbs./3.13 kg.



Additional Technical Information: PG. 194

								imormation: r a. ro r
PART NO.	MODEL NO.	GAS	MAX. INLET PSIG	DELIVERY PRESSURE RANGE PSIG	DELIVERY PRESSURE GAUGE PSIG	SUPPLY PRESSURE GAUGE PSIG/BAR	INLET CONNECTIONS	OUTLET CONNECTIONS
4000973	3590-15	ATMOSPHERIC OR MILDLY CORROSIVE	500	0 - 15	30	_	½" NPT (F)	½" NPT (F)
4000974	3590-50	ATMOSPHERIC OR MILDLY CORROSIVE	500	0 - 50	100	_	½" NPT (F)	½" NPT (F)
4000975	3590-125	ATMOSPHERIC OR MILDLY CORROSIVE	500	0 - 125	200	_	½" NPT (F)	½" NPT (F)
4000976	3590-250	ATMOSPHERIC OR MILDLY CORROSIVE	500	0 - 250	400	_	½" NPT (F)	½" NPT (F)
4000977	3590-500	ATMOSPHERIC OR MILDLY CORROSIVE	500	0 - 500	1000	_	½" NPT (F)	½" NPT (F)



MODEL

ECONOMY PIPELINE/STATION BACK ENTRY

DESCRIPTION

The economically priced Model 247 provides high gas flow for gas distribution systems. It is available in both pipeline and station models. They feature chrome plated zinc die-cast bonnets.

DETAILS

Capacity: Heavy duty

C_v: 0.53

Gauge: 2" Steel
Pressure Regulation:

1.6 PSIG/100 PSIG

Seat: One-piece encapsulated seat design with internal filter and PTFE Teflon® seat, low pressure versions feature a neoprene seat (NC)

Certifications: CGA E-4 Related Equipment: Station Drops p.164 Station Valves p.163 Weight: 3.6 lbs./1.63 kg.



Additional Technical Information: PG. 195

PIPELINE 1/4 NPT Inlet

PART NO.	MODEL NO.	GAS	MAX. INLET PSIG	DELIVERY PRESSURE RANGE PSIG	DELIVERY PRESSURE GAUGE PSIG	INLET CONNECTION	OUTLET CONNECTION
4000815	247NC-15-1/4"L	FUEL	500	0 - 15	30	1/4" - NPT (F)	%6" - 18LH
4000820	247-50-1/4"L	FUEL	500	0 - 50	100	1/4" - NPT (F)	%16" - 18LH
4000814	247NC-15-1/4"R	OXYGEN	500	0 - 15	30	1/4" - NPT (F)	%16" - 18RH
4000819	247-50-1/4"R	OXYGEN	500	0 - 50	100	1/4" - NPT (F)	%16" - 18RH
4000825	247-125-1/4"R	OXYGEN	500	0 - 125	150	1/4" - NPT (F)	%6" - 18RH
4000829	247-200-1/4"R	OXYGEN	500	0 - 200	400	1/4" - NPT (F)	%16" - 18RH
4000811	247NC-1-1/4"R (F)	AIR, INERT, OIL FREE	500	0 - 1	15	1/4" - NPT (F)	%16" - 18RH (F)
4000826	247-125-1/4"R (F)	AIR, INERT , OIL FREE	500	0 - 125	150	1/4" - NPT (F)	%16" - 18RH (F)
4000821	247-50-1/4"R (F)	AIR, INERT, OIL FREE	500	0 - 50	100	1/4" - NPT (F)	%16" - 18RH (F)
4000818	247-20P-1/4"R	AIR, INERT, OIL FREE	500	20 PRESET	N/A	1/4" - NPT (F)	%6" - 18RH (F)

STATION "C" Inlet

PART #	MODEL#	GAS	MAX. INLET PSIG	DELIVERY PRESSURE RANGE PSIG	DELIVERY PRESSURE GAUGE PSIG	INLET CONNECTION	OUTLET CONNECTION
4000813	247NC-1-CL	FUEL GAS	200	0 - 1	15	1/8" - 14LH (F) - 025	%16" - 18LH
4000817	247NC-15-CL	FUEL GAS	200	0 - 15	30	1/8" - 14LH (F) - 025	%16" - 18LH
4000823	247-50-CL	FUEL GAS	200	0 - 50	100	1/8" - 14LH (F) - 025	%16" - 18LH
4000816	247NC-15-CR	OXYGEN	200	0 - 15	30	1/8" - 14RH (F) - 024	%16" - 18RH
4000822	247-50-CR	OXYGEN	200	0 - 50	100	1/8" - 14RH (F) - 024	%16" - 18RH
4000827	247-125-CR	OXYGEN	200	0 - 125	150	1/8" - 14RH (F) - 024	%16" - 18RH
4000830	247-200-CR	OXYGEN	200	0 - 200	400	1/8" - 14RH (F) - 024	%16" - 18RH
4000831	247-200-CRM	AIR, INERT GAS, OIL FREE	200	0 - 200	400	1/8" - 14RH (M) - 034	%16" - 18RH (F)
4000824	247-50-CRM	AIR, INERT GAS, OIL FREE	200	0 - 50	100	⁷ / ₈ " - 14RH (M) - 034	%16" - 18RH (F)
4000828	247-125-CRM	AIR, INERT GAS, OIL FREE	200	0 - 125	150	7/8" - 14RH (M) - 034	%6" - 18RH (F)

Orders: 1.800.733.4043

Note: "C" or station CGA inlet connection - fuel gas - 025, oxygen - 024, inert gas - 034 $\,$





PIPELINE/STATION BACK ENTRY

DESCRIPTION

The Model 447 regulators are designed to deliver high gas flows from piping systems that are equipped with standard pipe connection outlets or with station regulator connections. The 447 also has a brass bonnet and gauge.

DETAILS

Capacity: Heavy duty, high flow

C_v: 0.53

Gauge: 2.5" Brass **Pressure Regulation:** 1.6 PSIG/100 PSIG

Seat: One-piece encapsulated seat design with internal filter and PTFE Teflon® seat , low pressure models feature neoprene seats(NC)

Certifications: CGA E-4 Weight: 3.6 lbs./1.63 kg. Related Equipment: Station Drops p.164 Station Valves p.163



Additional Technical Information: PG. 195

PIPELINE 1/4" NPT Inlet

PART NO.	MODEL NO.	GAS	MAX.	DELIVERY	DELIVERY	INLET	OUTLET
			INLET PSIG	PRESSURE RANGE PSIG	PRESSURE GAUGE PSIG	CONNECTION	CONNECTION
4000568	447NC-1-1/4" L	FUEL	500	0 - 1	15	1/4" NPT (F)	%6" - 18 LH
4000569	447NC-15-1/4" L	FUEL	500	0 - 15	30	1/4" NPT (F)	%16" - 18 LH
4000571	447-50-1/4" L	FUEL	500	0 - 50	100	1/4" NPT (F)	%16" - 18 LH
4000585	447-125-¼" L	FUEL	500	0-125	200	1/4" NPT (F)	%6" - 18 LH
4000587	447NC-200-1/4" L	FUEL	500	0-200	400	1/4" NPT (F)	%6" - 18 LH
4000573	447-50-1/4" R	OXYGEN	500	0 - 50	100	1/4" NPT (F)	%6" - 18 RH
4000575	447-125-¼" R	OXYGEN	500	0 - 125	200	1/4" NPT (F)	%6" - 18 RH
4000577	447-200-¼" R	OXYGEN	500	0 - 200	400	1/4" NPT (F)	%6" - 18 RH
4000586	447NC-200-1/4" R	OXYGEN	500	0 - 200	400	1/4" NPT (F)	%6" - 18 RH
4000579	447NC-15-1/4" R	OXYGEN	500	0 - 15	30	1/4" NPT (F)	%6" - 18 RH
4000580	447-50-1/4" R (F)	AIR, INERT	500	0 - 50	100	1/4" NPT (F)	%16" - 18 RH (F)
4000582	447-125-1/4" R (F)	AIR, INERT	500	0 - 125	200	1/4" NPT (F)	%6" - 18 RH (F)
4000590	447NC-200-1/4" R (F)	AIR, INERT	500	0 - 200	400	1/4" NPT (F)	%6" - 18 RH (F)
4000584	447-20P-1/4" R	AIR, INERT	500	20 PRESET	N/A	1/4" NPT (F)	%6" - 18 RH (F)
4000588	447NC-1-1/4" R (F)	AIR, INERT	500	0 - 1	15	1/4" NPT (F)	%6" - 18 RH (F)

STATION "C" Inlet (7/8" - 14")

					,	,	
PART NO.	MODEL NO.	GAS	MAX. INLET PSIG	DELIVERY PRESSURE RANGE PSIG	DELIVERY PRESSURE GAUGE PSIG	INLET CONNECTION	OUTLET CONNECTION
4000548	447NC-1-CL	FUEL	200	0 - 1	15	%" - 14 LH (F) - 025	%16" - 18 LH
4000549	447NC-15-CL	FUEL	200	0 - 15	30	⅓" - 14 LH (F) - 025	%6" - 18 LH
4000551	447-50-CL	FUEL	200	0 - 50	100	⅓" - 14 LH (F) - 025	%6" - 18 LH
4000566	447NC-15-CR	OXYGEN	200	0 - 15	30	%" - 14 RH (F) - 024	%6" - 18 RH
4000553	447-50-CR	OXYGEN	200	0 - 50	100	%" - 14 RH (F) - 024	%6" - 18 RH
4000555	447-125-CR	OXYGEN	200	0 - 125	200	%" - 14 RH (F) - 024	%6" - 18 RH
4000557	447-200-CR	OXYGEN	200	0 - 200	400	1/8" - 14 RH (F) - 024	%6" - 18 RH
4000559	447-50-CRM	AIR, INERT	200	0 - 50	100	%" - 14 RH (M) - 034	%6" - 18 RH (F)
4000561	447-125-CRM	AIR, INERT	200	0 - 50	200	%" - 14 RH (M) - 034	%6" - 18 RH (F)
4000563	447-200-CRM	AIR, INERT	200	0 - 200	400	%" - 14 RH (M) - 034	%6" - 18 RH (F)

Orders: 1.800.733.4043

Note: "C" or station CGA inlet connection - fuel gas - 025, oxygen - 024, inert gas - 034



HEAVY DUTY STATION - SIDE ENTRY



DESCRIPTION

The Model 547 high flow station regulator is designed to deliver high gas flows from piping systems that are equipped with station regulator connections.

DETAILS

Capacity: Heavy duty, high flow

C_v: 0.53

Gauge: 2.5" brass **Pressure Regulation:** 1.6 PSIG/100 PSIG

Seat: One-piece encapsulated seat design with internal filter and PTFE Teflon® seat, low pressure models feature neoprene seats (NC).

Certifications: CGA E-4
Weight: 3.6 lbs./1.63 kg.
Related Equipment:
Station Drops p.164
Station Valves p.163



Additional Technical Information: PG. 195

PART NO.	MODEL NO.	GAS	MAX. INLET PSIG	DELIVERY PRESSURE RANGE PSIG	DELIVERY PRESSURE GAUGE PSIG	SUPPLY PRESSURE GAUGE PSIG	INLET CONNECTION	OUTLET CONNECTION
4000601	547NC-15-CL	FUEL	200	0 - 15	30	-	7/8"-14-LH-025	%6" - 18 LH
4000603	547-50-CL	FUEL	200	0 - 50	100	-	%"-14-LH-025	%6" - 18 LH
4000605	547-50-CR	OXYGEN	200	0 - 50	100	-	%"-14-RH-024	%6" - 18 RH
4000607	547-125-CR	OXYGEN	200	0 - 125	200	-	%"-14-RH-024	%6" - 18 RH
4000609	547-200-CR	OXYGEN	200	0 - 200	400	-	⅓"-14-RH-024	%6" - 18 RH
4000620	547NC-1-CRM	AIR, INERT OIL FREE	200	0 - 1	15	-	⅓"-14-RH-034	%6" - 18 RH
4000611	547-50-CRM	AIR, INERT OIL FREE	200	0 - 50	100	-	%"-14-RH-034	%6" - 18 RH
4000613	547-125-CRM	AIR, INERT OIL FREE	200	0 - 125	200	-	1/8"-14-RH-034	%16" - 18 RH
4000615	547-200-CRM	AIR, INERT OIL FREE	200	0 - 200	400	-	7/8"-14-RH-034	%6" - 18 RH
4000613	547-125-CRM	AIR, INERT OIL FREE	200	0 - 125	200	-	1/8"-14-RH-034	%16" - 18 RH

PRO INFO

WHAT IS THE DIFFERENCE BETWEEN A STATION AND A PIPELINE REGULATOR?



A station regulator is essentially a pipeline regulator with a "C" hose connection installed on the inlet to prevent the regulator from being used on a pressure source higher than its intended use.

Visually, a "C" nut and stem is a little larger (1/8"-14"), than the more popular "B" size (1/46"-18"), found on the majority of regulators and torches in the welding industry. Both "B" and "C" hoses are limited to a maximum gas pressure of 200 PSIG according to the standard set by The Compressed Gas Association.

Orders: 1.800.733.4043

The station regulator with the "C" inlet connection is, therefore, limited to a maximum gas pressure of 200 PSIG. A pipeline regulator, on the other hand, has no inlet pressure limit other than that specified by its manufacturer. For example, Harris Models 247, 447 and 547 pipeline regulators are limited by Harris to a stated maximum of 500 PSIG, unless equipped with a "C" inlet, thus limiting them to 200 PSIG.

The intent of the "C" connection station regulator standard is to prevent the use of a low pressure design regulator on a high pressure source, causing an accident and/or possible injury.



DESCRIPTION

The Model 2548 high flow pipeline regulator is ideal for special gas applications requiring stainless steel diaphragms at inlet pressures up to 3000 PSIG with a variety of inlet/outlet port configurations. High pressure (3000 PSIG) models feature an internal high pressure relief valve.

DETAILS

Capacity: Heavy duty, high flow

Cv: 0.4

Gauge: 2.5" brass **Pressure Regulation:**

0.9 PSIG/100 PSIG

Seat: One-piece encapsulated seat design with internal filter and PTFE Teflon® seat

Certifications: CGA E-4 Weight: 3.8 lbs./1.72 kg.

Related Equipment: Station Drops p.161



Additional Technical Information: PG. 196

PART #	MODEL #	GAS	MAX. INLET PSIG	DELIVERY PRESSURE RANGE PSIG	DELIVERY PRESSURE GAUGE PSIG	INLET CONNECTION	OUTLET CONNECTION
4000701	2548-15-1/4"	FUEL GAS	500	0 - 15	30 RZ	1/4" NPT	1/4" NPT
4000702	2548-50-1/4"	FUEL GAS	500	0 - 50	100	1/4" NPT	1/4" NPT
4000705	2548-125-1/4"	FUEL GAS	500	0 - 125	200	1/4" NPT	1/4" NPT
4000708	2548-200-1/4"	FUEL GAS	500	0 - 200	400	1/4" NPT	1/4" NPT
4000704	2548-50-1/4"	OXYGEN	3000	0 - 50	100	1/4" NPT	1/4" NPT
4000707	2548-125-1/4"	OXYGEN	3000	0 - 125	200	1/4" NPT	1/4" NPT
4000710	2548-200-1/4"	OXYGEN	3000	0 - 200	400	1/4" NPT	1/4" NPT
4000703	2548-50-1/4"	AIR, INERT GAS OIL FREE	3000	0 - 50	100	1/4" NPT	1/4" NPT
4000706	2548-125-1/4"	AIR, INERT GAS OIL FREE	3000	0 - 125	200	1/4" NPT	1/4" NPT
4000709	2548-200-1/4"	AIR, INERT GAS OIL FREE	3000	0 - 200	400	1/4" NPT	1/4" NPT

PANEL MOUNT

MODEL SHOWN: 647PM-125-000



DESCRIPTION

The Model 647 is a panel mount pipeline regulator for accurate, repeatable delivery pressures. It is available in four pressure ranges that can be further customized to specific lower pressures. Panel mount nut is included.

DETAILS

Capacity: Heavy duty

C_.: 0.17

Gauge: 2" Steel

Pressure Regulation:

0.6 PSIG/100 PSIG

Seat: One-piece encapsulated seat designed with internal filter

and neoprene seat **Certifications: CGA E-4**

Weight: 3.8 lbs./1.72 kg.



Additional Technical Information: PG. 189


PART NO.	MODEL NO.	GAS	MAX. INLET PSIG	DELIVERY PRESSURE RANGE PSIG	DELIVERY PRESSURE GAUGE PSIG	INLET CONNECTION	OUTLET CONNECTION
4000680	647PM-015-000	NON-CORROSIVE	500	0 - 15	60	1/4" NPT (F)	1/4" NPT (F)
4000681	647PM-050-000	NON-CORROSIVE	500	0 - 50	60	1/4" NPT (F)	1/4" NPT (F)
4000682	647PM-125-000	NON-CORROSIVE	500	0 - 125	150	1/4" NPT (F)	1/4" NPT (F)
4000683	647PM-175-000	NON-CORROSIVE	500	0 - 175	400	1/4" NPT (F)	1/4" NPT (F)

TVVO-STAGE PRESSURE CONTROL REGULATORS


FOR DEMANDING APPLICATIONS WHERE CONSTANT OUTLET PRESSURE
OVER A WIDE RANGE OF INLET PRESSURES IS REQUIRED. HARRIS
DELIVERS WITH A COMPREHENSIVE OFFERING OF TWO-STAGE INDUSTRIAL
REGULATORS.




OUICK SELECTION GUIDE















MODEL SHOWN: 2561-125C-540

OVERVIEW

The basic function of a gas pressure regulator is to reduce unusable high pressure from the source to a lower usable delivery pressure. Two-stage regulators are designed to lower the high pressure in two stages. They require less readjustment and provide a more constant delivery pressure despite changes in inlet pressure. They are exceptionally well suited for high pressure cylinder applications.

TYPICAL APPLICATIONS

- Oxy-Fuel Welding and Brazing
- Oxy-Fuel Cutting
- Other allied processes

PRO INFO

Visit www.harrisproductsgroup.com for complete details on our entire product line.



Orders: 1.800.733.4043

WHEN IS A TWO-STAGE REGULATOR REQUIRED?

CHECKLIST

- Applications where the delivery pressure rise from cylinder pressure decay cannot be tolerated.
- Situations where proper pressure is critical and the cylinders in use are in a remote or difficult to monitor location.
- Typically are not required when using gases from low pressure (<500 PSIG) sources.

29

S MODEL TO THE STATE OF THE STA

ECONOMICAL

DESCRIPTION

The Model 2561 is an economical two-stage regulator for welding and similar applications where neoprene diaphragms are acceptable. It is used when constant delivery pressure is required over a wide range of inlet pressures.

DETAILS

Capacity: Medium to heavy

duty **C_v:** 0.15

Gauges: 2" Steel **Pressure Regulation:** 0.04 PSIG/100 PSIG

Seat: One-piece encapsulated seat design with internal filter and PTFE Teflon® seat Certifications: CGA E-4

Weight: 4.8 lbs./2.18 kg.



Additional Technical Information: PG. 197

PART NO.	MODEL NO.	GAS	MAX. INLET PSIG	DELIVERY PRESSURE RANGE PSIG	DELIVERY PRESSURE GAUGE PSIG	SUPPLY PRESSURE GAUGE PSIG	INLET CONNECTION	OUTLET CONNECTION
3300910	2561-15C-300	ACETYLENE	500	0 - 15	30RZ	400	CGA 300	%6" - 18LH
3300909	2561-15C-510	ACETYLENE	500	0 - 15	30RZ	400	CGA 510	%6" - 18LH
3300911	2561-50C-510P	LPG*	500	0 - 50	60	400	CGA 510	%6" - 18LH
3300916	2561-125C-540	OXYGEN	3000	0 - 125	200	4000	CGA 540	%6" - 18RH
3300912	2561-125C-580	Ar, He, N ₂	3000	0 - 125	200	4000	CGA 580	%6" - 18RH**

^{*}Regulators designed specifically for propane service can be used with any of the other welding grade liquid petroleum gases. NOT FOR USE WITH ACETYLENE.

PRO INFO

TYPICAL CYLINDER SIZE WEIGHT AND CONTENT DATA

The data below, along with the oxy-acetylene tip charts in this catalog, can aid in estimating the minimum cylinder size requirements and/or the maximum tip size recommended for a particular oxy-acetylene application.

Acetylene consumption rate from tip chart x 7 = Minimum Cylinder Size in cubic feet (@60° F).

Cylinder size in cubic feet/7 = Maximum Cylinder Withdrawal Rate in SCFH ($@60^{\circ}$ F).

OXYGEN

SIZE	CU. FT.	HEIGHT	WEIGHT FULL
R	20	14"	14 lbs.
AXL	58	41"	54 lbs.
Q	92	35"	70 lbs.
D	125	48"	124 lbs.
S	155	51"	92 lbs.
K	251	56"	153 lbs.
Н	281	56"	162 lbs.
Т	337	60"	172 lbs.

ACETYLENE

SIZE	CU. FT.	HEIGHT	WEIGHT FULL
MC	8 - 10	14"	8 lbs.
В	33 - 40	23"	26 lbs.
2AWQ	55 - 60	31"	61 lbs.
NO.4	90 - 150	36"	113 lbs.
NO.4	151- 230	37.5"	150 lbs.
NO.5WK	250 - 380	43.5"	200 lbs.

Data above may vary slightly because of ambient temperature, cylinder conditions, etc.



^{**}Includes 5/8" adaptor - P/N: 9000002

9676 MODEL

GENERAL PURPOSE NEOPRENE DIAPHRAGM

DESCRIPTION

The Model 9296 is a standard for general purpose, laboratory, industrial and welding applications where neoprene diaphragms are acceptable. It is designed for applications where a constant delivery pressure is required over a wide range of inlet pressures. Low pressure models feature neoprene seats (NC).

DETAILS

Capacity: Heavy duty

C_v: 0.15

Gauges: 2" steel

Pressure Regulation: 0.04 PSIG/100 PSIG

Seat: One-piece encapsulated seat design with internal filter and PTFE Teflon® or neoprene seats (NC)

Certifications: CGA E-4 **Weight:** 4.8 lbs./2.18 kg.



Additional Technical Information: PG. 197

PART NO.	MODEL NO.	GAS	MAX. INLET PSIG	DELIVERY PRESSURE RANGE PSIG	DELIVERY PRESSURE GAUGE PSIG	SUPPLY PRESSURE GAUGE PSIG	INLET CONNECTION	OUTLET CONNECTION
3302600	9296NC-15-300	ACETYLENE	500	0 - 15	30RZ	400	CGA 300	%6" - 18 LH
3302601	9296NC-15-510	ACETYLENE	500	0 - 15	30RZ	400	CGA 510	%6" - 18 LH
3302602	9296-50-510P	LPG*	500	0 - 50	60	400	CGA 510P	%6" - 18 LH
3302610	9296NC-15-350	H ₂ , METHANE	3000	0 - 15	30	4000	CGA 350	%6" - 18 LH
3302611	9296-50-350	H ₂ , METHANE	3000	0 - 50	60	4000	CGA 350	%6" - 18 LH
3302612	9296-125-350	H ₂ , METHANE	3000	0 - 125	150	4000	CGA 350	%6" - 18 LH
3302613	9296-250-350	H ₂ , METHANE	3000	0 - 250	400	4000	CGA 350	1/4" NPT (F)
3302603	9296-50-540	OXYGEN	3000	0 - 50	60	4000	CGA 540	%6" - 18 RH
3302604	9296-125-540	OXYGEN	3000	0 - 125	150	4000	CGA 540	%6" - 18 RH
3302605	9296-250-540	OXYGEN	3000	0 - 250	400	4000	CGA 540	1/4" NPT (F)
3302606	9296NC-15-580	Ar, He, N ₂	3000	0 - 15	30	4000	CGA 580	%" - 18 RH (F)
3302607	9296-50-580	Ar, He, N ₂	3000	0 - 50	60	4000	CGA 580	5%" - 18 RH (F)
3302608	9296-125-580	Ar, He, N ₂	3000	0 - 125	150	4000	CGA 580	%" - 18 RH (F)
3302609	9296-250-580	Ar, He, N ₂	3000	0 - 250	400	4000	CGA 580	1/4" NPT (F)
3302614	9296-50-320	CO ₂	3000	0 - 50	60	4000	CGA 320	%" - 18 RH (F)
3302615	9296-125-320	CO ₂	3000	0 - 125	150	4000	CGA 320	5%" - 18 RH (F)
3302616	9296-250-320	CO ₂	3000	0 - 250	400	4000	CGA 320	1/4" NPT (F)

^{*}Regulators designed specifically for propane service can be used with any of the other welding grade liquid petroleum gases. NOT FOR USE WITH ACETYLENE.

GENERAL PURPOSE STAINLESS STEEL DIAPHRAGM

MODEL SHOWN: 9296SS-125-540

DESCRIPTION

The Model 9296SS with a stainless steel-diaphragm is recommended for applications where outgassing and/or permeation are concerns. It is also designed for applications where a constant delivery pressure is required over a wide range of inlet pressures.

DETAILS

Capacity: Heavy duty

C_v: 0.15

Gauges: 2" Brass **Pressure Regulation:** 0.04 PSIG/100 PSIG

Seat: One-piece encapsulated seat design with internal filter and PTFE Teflon® seat

Certifications: CGA E-4 Weight: 5.4 lbs./2.45 kg.



Additional Technical Information: PG. 198

PART NO.	MODEL NO.	GAS	MAX. INLET PSIG	DELIVERY PRESSURE RANGE PSIG	DELIVERY PRESSURE GAUGE PSIG	SUPPLY Pressure gauge Psig	INLET CONNECTION	OUTLET CONNECTION
3302681	9296SS-15-510	ACETYLENE	500	0 - 15	30RZ	400	CGA 510	%6" - 18 LH
3302693	9296SS-15-350	H ₂ , METHANE	3000	0 - 15	30	4000	CGA 350	%6" - 18 LH
3302694	9296SS-50-350	H ₂ , METHANE	3000	0 - 50	60	4000	CGA 350	%6" - 18 LH
3302695	9296SS-125-350	H ₂ , METHANE	3000	0 - 125	150	4000	CGA 350	%6" - 18 LH
3302696	9296SS-250-350	H ₂ , METHANE	3000	0 - 250	400	4000	CGA 350	1/4" NPT (F)
3302683	9296SS-50-540	OXYGEN	3000	0 - 50	60	4000	CGA 540	%6" - 18 RH
302684	9296SS-125-540	OXYGEN	3000	0 - 125	150	4000	CGA 540	%6" - 18 RH
302685	9296SS-250-540	OXYGEN	3000	0 - 250	400	4000	CGA 540	1/4" NPT (F)
302697	9296SS-50-590	IND. AIR	3000	0 - 50	60	4000	CGA 590	1/4" NPT (M)
302698	9296SS-125-590	IND. AIR	3000	0 - 125	150	4000	CGA 590	1/4" NPT (M)
302699	9296SS-250-590	IND. AIR	3000	0 - 250	400	4000	CGA 590	1/4" NPT (M)
302701	9296SS-50-346	MEDICAL AIR	3000	0 - 50	60	4000	CGA 346	%" - 18 RH (F)
302702	9296SS-125-346	MEDICAL AIR	3000	0 - 125	150	4000	CGA 346	%" - 18 RH (F)
302703	9296SS-250-346	MEDICAL AIR	3000	0 - 250	400	4000	CGA 346	1/4" NPT (F)
302686	9296SS-15-580	Ar, He, N ₂	3000	0 - 15	30	4000	CGA 580	%" - 18 RH (F)
302687	9296SS-50-580	Ar, He, N ₂	3000	0 - 50	60	4000	CGA 580	%" - 18 RH (F)
302688	9296SS-125-580	Ar, He, N ₂	3000	0 - 125	150	4000	CGA 580	%" - 18 RH (F)
302689	9296SS-250-580	Ar, He, N ₂	3000	0 - 250	400	4000	CGA 580	1/4" NPT (F)
302690	9296SS-50-320	CO ₂	3000	0 - 50	60	4000	CGA 320	%" - 18 RH (F)
302691	9296SS-125-320	CO ₂	3000	0 - 125	150	4000	CGA 320	%" - 18 RH (F)
302692	9296SS-250-320	CO ₂	3000	0 - 250	400	4000	CGA 320	1/4" NPT (F)

^{*}Regulators designed specifically for propane service can be used with any of the other welding grade liquid petroleum gases. NOT FOR USE WITH ACETYLENE.



"HARRIS MAKES PRODUCTS
THAT ARE DURABLE AND
BUILT TO LAST, THAT'S WHY
WE OFFER A 7-YEAR WARRANTY
ON OUR MOST POPULAR
INDUSTRIAL REGULATORS."





HEAVY DUTY

DESCRIPTION

The Model 9200 is a standard for general purpose laboratory, industrial and welding applications. It is designed for applications where a constant delivery pressure is required over a wide range of inlet pressures. The model 9200 has neoprene diaphragms and is equipped with a self-reseating relief valve. Standard 9200 models feature a "T" adjustment screw. Most low pressure models (2,5 and 6 psig) feature adjustment knobs. (**)

DETAILS

Capacity: Heavy duty
C_v: 0.53 for LP fuel models;
0.37 for other models
Gauges: 2.5" brass

Seat: One-piece encapsulated seat design with internal filter

and PTFE Teflon® or neoprene

seats (NC)

Pressure Regulation: 0.05 PSIG/100 PSIG LP models and 0.03 PSIG/100 PSIG other models

Certifications: CGA E-4 **Weight:** 6.8 lbs./3.08 kg.



							Additional Technical Information: PC 100		
							Additional Technical Information: PG. 199		
PART NO.	MODEL NO.	GAS	MAX. INLET PSIG	DELIVERY PRESSURE RANGE PSIG	DELIVERY PRESSURE GAUGE PSIG	SUPPLY PRESSURE GAUGE PSIG	INLET	OUTLET CONNECTION	
3302210	9200NC-15-300	ACETYLENE	500	0 - 15	30RZ	400	CGA 300	%16" - 18 LH	
3302211	9200NC-15-510	ACETYLENE	500	0 - 15	30RZ	400	CGA 510	%6" - 18 LH	
3302212	9200-50-510P	LPG*	500	0 - 50	100	400	CGA 510P	%6" - 18 LH	
302215	9200-200-540	OXYGEN	3000	0 - 200	400	4000	CGA 580	9/16" - 18 RH (M)	
302293	9200NC-2-350**	H ₂ , METHANE	3000	0 - 2	5	4000	CGA 350	1/4" NPT VALVE (M)	
302220	9200NC-15-350	H ₂ , METHANE	3000	0 - 15	30	4000	CGA 350	%6" - 18 LH	
302316	9200NC-6-350**	H ₂ , METHANE	3000	0 - 6	15	4000	CGA 350	1/4" NPT VALVE (M	
302221	9200-50-350	H ₂ , METHANE	3000	0 - 50	100	4000	CGA 350	%6" - 18 LH	
302222	9200-125-350	H ₂ , METHANE	3000	0 - 125	200	4000	CGA 350	%6" - 18 LH	
302223	9200-200-350	H ₂ , METHANE	3000	0 - 200	400	4000	CGA 350	9/16" - 18 LH	
302213	9200-50-540	OXYGEN	3000	0 - 50	100	4000	CGA 540	%16" - 18 RH	
302214	9200-125-540	OXYGEN	3000	0 - 125	200	4000	CGA 540	%6" - 18 RH	
302224	9200-50-346	AIR	3000	0 - 50	100	4000	CGA 346	%16" - 18 RH	
302225	9200-125-346	AIR	3000	0 - 125	200	4000	CGA 346	%6" - 18 RH	
302226	9200-200-346	AIR	3000	0 - 200	400	4000	CGA 346	9/16" - 18 RH	
302314	9200NC-2-590**	IND. AIR	3000	0 - 2	5	4000	CGA 590	1/4" NPT VALVE (M	
302318	9200NC-6-590**	IND. AIR	3000	0 - 6	15	4000	CGA 590	1/4" NPT VALVE (M	
302227	9200-50-590	IND. AIR	3000	0 - 50	100	4000	CGA 590	1/4" NPT (M)	
302228	9200-125-590	IND. AIR	3000	0 - 125	200	4000	CGA 590	1/4" NPT (M)	
302229	9200-250-590	IND. AIR	3000	0 - 250	400	4000	CGA 590	1/4" NPT (M)	
302292	9200NC-2-580**	Ar, He, N ₂	3000	0 - 2	5	4000	CGA 580	1/4" NPT VALVE (M)	
302284	9200NC-5-580	Ar, He, N ₂	3000	0 - 5	15	4000	CGA 580	%" - 18 RH (F)	
302317	9200NC-6-580	Ar, He, N ₂	3000	0 - 6	15	4000	CGA 580	1/4" NPT VALVE (M	
302216	9200NC-15-580	Ar, He, N ₂	3000	0 - 15	30	4000	CGA 580	%" - 18 RH (F)	
302217	9200-50-580	Ar, He, N ₂	3000	0 - 50	100	4000	CGA 580	%" - 18 RH (F)	
302218	9200-125-580	Ar, He, N ₂	3000	0 - 125	200	4000	CGA 580	%" - 18 RH (F)	
302219	9200-200-580	Ar, He, N ₂	3000	0 - 200	400	4000	CGA 580	%" - 18 RH (F)	
302313	9200NC-2-320**	CO ₂	3000	0 - 2	5	4000	CGA 320	1/4" NPT VALVE (M	
302315	9200NC-6-320**	CO ₂	3000	0 - 6	15	4000	CGA 320	1/4" NPT VALVE (M	
302276	9200-15-320	CO ₂	3000	0 - 15	30	4000	CGA 320	%" - 18 RH (F)	
302273	9200-50-320	CO ₂	3000	0 - 50	100	4000	CGA 320	%" - 18 RH (F)	
302274	9200-125-320	CO ₂	3000	0 - 125	200	4000	CGA 320	%" - 18 RH (F)	
302275	9200-200-320	CO ₂	3000	0 - 250	400	4000	CGA 320	5/8" - 18 RH (F)	

^{*}Regulators designed specifically for propane service can be used with any of the other welding grade liquid petroleum gases. NOT FOR USE WITH ACETYLENE.

LC CC MODEL

DESCRIPTION

The Model 9235 is a high flow two-stage manifold regulator. Typical applications for the 9235 are gas purging, gas blanketing, pressure testing and other high flow applications. Outlet body port is $\frac{3}{6}$ " NPT (F).

DETAILS

Capacity: Heavy duty

C_v: 0.40

Gauges: 2.5" brass **Pressure Regulation:**

.05 PSIG/100 PSIG

Seat: One-piece encapsulated seat design with internal filter and PTFE Teflon® seat Certifications: CGA E-4

Weight: 6.9 lbs./3.13 kg.



Additional Technical Information: PG. 200

PART NO.	MODEL NO.	GAS	MAX. INLET PSIG	DELIVERY PRESSURE RANGE PSIG	DELIVERY PRESSURE GAUGE PSIG	SUPPLY PRESSURE GAUGE PSIG	INLET CONNECTION	OUTLET CONNECTION
3302300	9235-350-350	H ₂ , METHANE	3000	0-350	600	4000	CGA 350	1/4" NPT (M)
3302301	9235-350-540	OXYGEN	3000	0-350	600	4000	CGA 540	1/4" NPT (M)
3302302	9235-350-580	Ar, He, N ₂	3000	0-350	600	4000	CGA 580	1/4" NPT (M)

COLUMNO DEL

HIGH FLOW CO,

MODEL SHOWN:

HP705-125-320-A-1

DESCRIPTION

The Model HP705 is an electrically heated two-stage regulator used for non-corrosive liquefied gases or gas mixtures with up to 3000 PSIG inlet pressure. It has a stainless steel diaphragm and is suitable for chemical storage blanketing, CO_2 incubators, inert gas purging and Ph control. Chrome plated brass construction.

DETAILS

Capacity: Heavy duty

C_v: 0.15

Gauges: 2.5" Chrome-plated brass

Pressure Regulation: 0.9 PSIG/100 PSIG

Seat: One-piece encapsulated seat design with internal filter and PTFE Teflon® seat

Certifications: CGA E-4, electrical components UL® listed

Flow Capacity: CO₂-up to 500 SCFH peak flow, up to 100 SCFH continuous

Heater: 200 watt 120 or

240 VAC

Weight: 6.8 lbs./3.08 kg.



Additional Technical Information: PG. 200

MODEL NO.	DELIVERY	PRESSURE	CGA/INLET FITTING	ACCESSORIES	VOLTAGE
HP 705 SPECIFY CATALOG	DELIVERY 0 - 125 PSIG 0 - 200 PSIG ORDER CODE	Outlet Gauge (200 psi/14 bar) (400 psi / 28 bar)	320 326 580 000 – No Inlet	A – ¼" MNPT Needle Valve B – ¼" NPT (F) Diaph. Valve C – ¼" NPT (F) Port D – ¼" MNPT Nipple E – ¼" Tube Fitting F – ½" Tube Fitting G – ¼" NPT (M) Hose Barb H – ½" NPT (M) Hose Barb J – Inert fitting (P/N: 9100986)	1 – 120 VAC 2 – 240 VAC*
HP705	_ 125		_ 320	A	_ 1

SAMPLE CODE: HP705-125-320-A-1

*HP 705-200 not available in 240 VAC



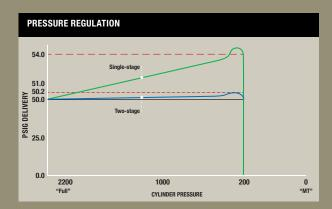
TWO-STAGE REGULATORS

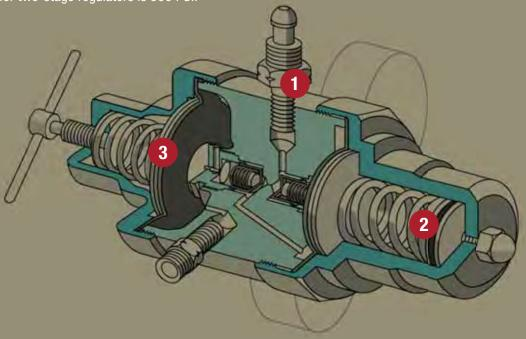
OPERATION OF TWO-STAGE REGULATORS

Two-stage regulators are two regulators built into a single regulator body. The first regulator (first stage) is preset at a non-adjustable pressure to reduce the incoming pressure to a lower pressure referred to as the intermediate pressure. The second regulator (second stage) is adjustable within the desired delivery range.

These regulators incorporate all components of a single-stage regulator. They also contain an additional stage to include a second pressure adjusting spring, diaphragm, and valve seat assembly. The first stage is not user adjustable. The pressure adjusting spring is "pre-compressed" at the factory. This allows the first stage to feed pressure to the second (adjustable) stage. The normal maximum delivery pressure for two-stage regulators is 500 PSI.

The second stage then performs in a manner similar to that of a single-stage regulator, except that the inlet pressure to the second stage is relatively constant. The two-step pressure reduction produces a final delivery pressure showing little effect from changes in cylinder pressure.





- 1 INLET PRESSURE IS REDUCED IN TWO STAGES
- 2 FACTORY PRESET FIRST STAGE

Orders: 1.800.733.4043

3 ADJUSTABLE SECOND STAGE

FLOW ETERS FLOW CONTROL EQUIPMENT

OVERVIEW

There are two basic types of flow control devices, generally referred to as "fixed pressure/variable orifice" and "variable pressure/fixed orifice". A typical flowmeter regulator is a "fixed pressure/variable orifice" device, pressure fixed at the factory to a "compensated" or "calibrated" pressure, depending on the flow range desired and the gases being used.

A third type of flow regulator is called a "zero" or "non-compensated" flowmeter regulator. It shares some features and advantages of both flow meter and flow gauge regulators. It uses a flowmeter as an indicator, but generally functions as a variable pressure flowgauge regulator.

PRO INFO

Visit www.harrisproductsgroup.com for complete details on our entire product line.



MODEL SHOWN: 2555-Ar70-680

DEVICES FOR GAS FLOW CONTROL

All three types of regulators have their advantages. Use the comparison table below to select the type that best fits your application(s).








FLOWGAUGE REGULATOR	FLOWMETER REGULATOR	"ZERO" COMPENSATED FLOWMETER REGULATOR		
Zero Compensated Variable Pressure/Fixed Orifice	Pressure Compensated Fixed Pressure/Variable Orifice	Zero Compensated Variable Pressure/Fixed Orifice		
New	Traditional	New		
\$\$	\$\$\$	\$		
Tolerates More Abuse	Exposed Components Susceptible to Damage	Compact Less Susceptible to Damage		
No Flow Indicator	Indicates When Flowing	Indicates When Flowing		
All Position	Vertical Only	Vertical Only		
Common Parts	Unique Parts	Few Unique Parts		
Accuracy = ± 3, 2, 3% of Full Scale	Accuracy = ± 5% of Full Scale @ Mid Range	Accuracy = ± 5% of Full Scale @ Mid Range		
Surge Control Capability	No Surge Control Capability	Surge Control Capability		






QUICK SELECTION GUIDE
















3 GAS FLOWMETER

35

MODEL

DESCRIPTION

The Harris Model 32 flowmeter is calibrated for use with three different gases: argon, carbon dioxide and nitrogen. No tools are required to change to a different gas. The outer tube contains calibrated scales for each gas. To select the gas, simply rotate the outer tube until the proper gas is displayed. The Model 32 flowmeter is compensated at 50 PSIG with flows up to 80 SCFH. The flowmeter is designed so that it can be rotated to have the inlet/outlet to the right or left depending on the configuration needed. Inlet/outlets for the Model 32 are sold separately. See the related items below to select the proper inlet/outlet.

DETAILS

Capacity: Heavy Duty **Gauges:** None

Seat: Bronze
Body: Brass
Certifications:

Certifications: E-8

Accuracy: +/- 5% of full range **Where Used:** Gas-shielded welding and other industrial applications

Related Items: Inlets/Outlets*

• 1/4" - NPT (M) X 1/4" - NPT (M) Fitting: P/N: 9000200

• 1/4" – NPT (M) X 5/8" – 18 (M) Fitting: P/N: 8800527

• 1/4" – NPT (M) X 5/8" – 18 (F) Fitting: P/N: 9000371

Weight: 1.2 lbs. / .544 kg.



PART N	O. MODEL NO.	GASES	MAX. FLOW CAPACITY SCFH	COMPENSATED PSIG	MAX. INLET PSIG	INLET CONNECTION	OUTLET CONNECTION
54008	39 32	Ar, ${\rm CO_2}$ and ${\rm N_2}$	Ar 10-70, CO ₂ 10- 60, N ₂ /Air 10- 80	50	200	1/4" NPT (F)	1/4" NPT (F)

^{*}The Model 32 is shipped without inlet or outlet. Select desired fittings from inlets / outlets above and use PTFE teflon tape.

BACK PURGING FLOWMETER

MODEL SHOWN: FM520

DESCRIPTION

The Model FM520 is specifically designed for HVAC back purging. It is a zero compensated device allowing full and accurate flow control at varying inlet pressures up to 100 PSIG.

FIMES 2

DETAILS

Capacity: 20 SCFH Gauges: None Seat: N/A Body: Lexan®

Certifications: None Accuracy: N/A Where Used: HVAC Weight: 1.2 lbs. / .544 kg.

Related Items:

• Flowmeter W/O Valve and bracket. PN: 5401200

• Valve -1/8" (M) x 1/8" (M). PN: 9100415



PART NO.	MODEL NO.	GASES	MAX. FLOW CAPACITY SCFH	COMPENSATED PSIG	MAX. INLET PSIG	INLET CONNECTION	OUTLET CONNECTION
5401201	FM520	AIR, N ₂	20	0	100	1/8" NPT (M)	1/8" NPT (F)

"ZERO" COMPENSATED PIPELINE

MODEL SHOWN: 351-70Ar/CD-5/8"M



DESCRIPTION

This pipeline version of the Model 351 is zero-compensated for more efficient shielding gas use. It is a compact flowmeter regulator at the price and size of most competitive flowmeters. It is designed to give an accurate consistent flow despite wide fluctuations in pipeline pressure.

DETAILS

Capacity: Heavy duty

Gauges: None

Seat: One-piece encapsulated seat design with internal filter and PTFE

Teflon® seat

Body: Brass

Certifications: CGA E-4

Where Used: Gas-shielded welding and other pipeline applications

Related Items: 3/16" x 10' Inert Hose

P/N: 4300138

Weight: 2 lbs./ 0.91 kg.



PART NO.	MODEL NO.	GAS	FLOW CAPACITY SCFH	COMPENSATED PSIG	MAX. INLET PSIG	INLET CONNECTION	OUTLET CONNECTION
3100332	351-70Ar/CD-1/4M	Ar/CO ₂	10-70	0	200	1/4" NPT (M)	5/8" - 18 (F)
3100333	351-70Ar/CD-%6F	Ar/CO ₂	10-70	0	200	%16" - 18 (F)	5/8" - 18 (F)
3100334	351-70Ar/CD-%M	Ar/CO ₂	10-70	0	200	5/8" - 18 (M)	5/s" - 18 (F)

"ZERO" COMPENSATED CYLINDER

MODEL SHOWN: 351-60Ar-580



DESCRIPTION

This version of the Model 351 is designed for cylinder applications. Its unique design makes it more resistant to CO_2 freeze up than comparable competitive models. The Model 351 is zero-compensated for more efficient gas use.

DETAILS

Capacity: Heavy duty

Gauges: 50mm ABS

Seat: One-piece encapsulated seat design with internal filter and PTFE

Teflon® seat

Body: Brass

Certifications: CGA E-4

Where Used: Gas-shielded arc welding and other industrial

applications

Related Items: 3/16" x 10' Inert Hose

P/N: 4300138

Weight: 2.3 lbs./ 1.04 kg.



PART NO.	MODEL NO.	GAS	FLOW CAPACITY SCFH	COMPENSATED PSIG	MAX. INLET PSIG	SUPPLY PRESSURE GAUGE PSIG	INLET CONNECTION	OUTLET CONNECTION
3100331	351-60Ar-580	Ar, CO ₂	10-70	0	3000	4000	CGA 580	%" - 18 (F)
3100330	351-60CD-320	Ar, CO ₂	10-70	0	3000	4000	CGA 320	%" - 18 (F)

The Model 55-2 flowmeter is designed to give precise flow control in SCFH. They are compensated at 20 or 50 PSIG and calibrated for most common industrial gases. The 55-2 is equipped with a pressure relief value. RH versions have left hand inlets*

DETAILS

Capacity: Heavy duty

Gauges: N/A Seat: N/A **Body:** Brass

Certifications: CGA E-8

Where Used: Gas shielded welding and

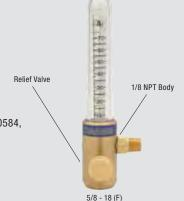
other pipeline applications

Related Items:

447-20 Pipeline Reg-1/4 RH P/N: 4000584, 3/16" x 10' Inert Hose P/N: 4300138,

Adaptor: 5/8 "-18(M) x 1/4 "- NPT (M) P/N: 8800527

Weight: 1.5 lbs./ 0.68 kg.



PART NO.	MODEL NO.	GAS	SCALE RANGE	COMPENSATED PSIG	MAX. RECOMMENDED INLET PSIG	INLET	OUTLET
			SCFH	PSIG	INLET PSIG	CONNECTION	CONNECTION
5400613	55-2 N ₂ /AIR	N ₂ , (AIR)	10 - 100 (10 - 100)	20	75	%16" - 18 (F)	5⁄8" - 18 (F)
5400612	55-2 He/H ₂	He, (H ₂)	10 - 100 (20 - 140)	20	75	%16" - 18 (F)	5⁄8" - 18 (F)
5400615	55-2 Ar/He	Ar, (He)	5 - 45 (10 - 140)	20	75	%16" - 18 (F)	5⁄8" - 18 (F)
5400609	55-2 Ar/CD	Ar, (CO ₂)	10 - 70 (10 - 70)	20	75	%16" - 18 (F)	5/8" - 18 (F)
5400614	55-2 Ar/CD	Ar, (CO ₂)	10 - 70 (10 - 70)	20	75	%" - 18 (M)	5⁄8" - 18 (F)
5400610	55-2 Ar/CD	Ar, (CO ₂)	10 - 70 (10 - 70)	20	75	1/4" NPT (M)	5/8" - 18 (F)
5400611	55-2 Ar/CD	Ar, (CO ₂)	10 - 100 (10 - 100)	50	75	%16" - 18 (F)	5/8" - 18 (F)
5400616	55-2 Ar/CD	Ar, (CO ₂)	10 - 100 (10 - 100)	50	75	1/4" NPT (M)	5/8" - 18 (F)
5400618	55-2 Ar/CD	Ar, (CO ₂)	10 - 100 (10 - 100)	50	75	5/8" NPT (M)	5%" - 18 (F)
5400621	55-2 N ₂ /AIR	N ₂ (AIR)	10 - 100 (10 - 100)	50	75	5/8" NPT (M)	1/4" - NPT (M)
5400620	55-2 Ar/He (LH)	Ar, (He)	5 - 45 (10 - 140) 20	20	N/A	1/4" NPT (M)	%" - 18 (F)
5400619	55-2 Ar/He (RH)	Ar, (He)	5 - 45 (10 - 140) 20	20	N/A	1/4" NPT (M))	5/8" - 18 (F)

COMPACT PRESSURE COMPENSATED FLOWMETER REGULATOR

MODEL SHOWN: 355-2-Ar-580

DESCRIPTION

The Model 355-2 incorporates a regulator and flowmeter into one compact unit. The flow tube and float are easily changed for different gases. As supplied, the flow tube has dual calibration. It includes a sensitive needle valve for finger tip control.

DETAILS

Capacity: Up to 140 SCFH

Gauges: 1.5" Steel

Seat: One-piece encapsulated seat design with internal filter and PTFE Teflon® seat

Body: Brass

Certifications: UL® listed/CGA E-4

Where Used: Gas shielded welding and other industrial applications

Related Items: 3/16" x 10' Inert Hose P/N: 4300138

Weight: 2.9 lbs./ 1.32 kg.



PART NO.	MODEL NO.	GAS	SCALE RANGE SCFH	COMPENSATED PSIG	MAX. INLET PSIG	SUPPLY PRESSURE GAUGE PSIG	INLET CONNECTION	OUTLET CONNECTION
3100200	355-2-Ar-580	Ar, (CO ₂)	10 - 70 (10 - 70)	20	3000	0 - 4000	CGA 580	5%" - 18 (F)
3100201	355-2-CD-320	CO ₂ , (Ar)	10 - 70 * (10 - 70)	20	3000	0 - 4000	CGA 320	%" - 18 (F)
3100205	355-2-He-580	He, (H ₂)	10 - 100 (0 - 140)	20	3000	0 - 4000	CGA 580	%" - 18 (F)
3100207	355-N2/Air-580	N ₂ , (Air)	10 - 100 (10 - 100)	20	3000	0 - 4000	CGA 580	%" - 18 (F)
3100204	355-2-Ar/He-580	Ar, (He)	5 - 45 (0 - 140)	20	3000	0 - 4000	CGA 580	%" - 18 (F)
3100546	355-2-CD/AR	Ar, (CO ₂)	20 - 100 (20 - 100)	50	3000	0 - 4000	CGA 580	%" - 18 (F)
3104201	355-2	He, (H ₂)	20 - 140 (10 -100)	20	3000	0 - 4000	CGA 350	%" - 18 (F)

*On maximum continuous duty cycle, CO, flows to 20 SCFH



MODEL

ECONOMICAL COMPENSATED

DESCRIPTION

This flowmeter is designed to be compact and economical, but with features typically available in more expensive regulators. It is used where weight, cost and size are factors.

DETAILS

Capacity: Light to medium duty **Gauges:** 50mm Steel

Body: Forged Brass

Seat: One-piece encapsulated seat design with internal filter and PTFE Teflon® seat

Certifications: CGA E-4 Weight: 2.4 lbs. /1.1 kg.



PART NO.	MODEL NO.	GAS	FLOW Capacity SCFH	COMPENSATED PSIG	MAX INLET PSIG	INLET CONNECTION	OUTLET CONNECTION
3100575	601-AR-580	Ar, CO2	70	20	3000	CGA 580	5/8"-18RH (F)
3100578	601-CD-320	C02	70	20	3000	CGA 320	5/8"-18RH (F)

MODEL 1YR USA WARRANT USA

TWO-STAGE HIGH CAPACITY CO,

MODEL SHOWN: 6-CD100F-320

DESCRIPTION

The Model 6CD is a multi-stage designed flowmeter regulator specifically to deliver CO_2 flow rates of up to 100 SCFH continuously without freeze-up. This multi-stage design spreads out the cooling effect of CO_2 pressure reduction. Multi-finned black aluminum body design provides a high rate of heat transfer into the regulator. It requires no electrical power.

Orders: 1.800.733.4043

DETAILS

Capacity: Heavy duty
Gauges: 2.5" Brass

Seat: One-piece encapsulated seat design with internal filter and PTFE

Teflon® seat

Body: Aluminum bar stock **Certifications:** UL® listed/CGA E-4

Where Used: High flow CO₂/CO₂ mix shielded-gas welding & other industrial applications

Related Items: 3/16" x 10' Inert Hose

P/N: 4300138

Weight: 6 lbs./ 2.72 kg.



PART NO.	MODEL NO.	GAS	FLOW CAPACITY SCFH	COMPENSATED PSIG	MAX. INLET PSIG	SUPPLY PRESSURE GAUGE PSIG	INLET CONNECTION	OUTLET CONNECTION
3100090	6-CD100F-320	CO ₂	100	50	3000	4000	CGA 320	%" - 18 (F)



The Model 6S is a compact, competitively priced, single-stage version of our heavy duty two-stage high flow CO_2 flowmeter regulator. Designed specifically for CO_2 applications, where CO_2 freeze-up cannot be tolerated. Its sensitive needle valve permits highly accurate flow settings. It requires no electrical power.

DETAILS

Capacity: Medium to heavy duty

Gauges: 2" steel

Seat: One-piece encapsulated seat design with internal filter and

PTFE Teflon® seat

Body: Aluminum bar stock **Certifications:** CGA E-4

Where Used: High flow CO₂/CO₂ mix shielding-gas welding & other industrial applications

Related Items: 3/16" x 10' Inert

Hose P/N: 4300138

Weight: 4 lbs./ 1.8 kg.



PART NO.	MODEL NO.	GAS	FLOW CAPACITY SCFH	COMPENSATED PSIG	MAX. INLET PSIG	SUPPLY PRESSURE GAUGE PSIG	INLET CONNECTION	OUTLET CONNECTION
3100066	6S-CD85F-320	CO ₂ and mix	10 - 70	80	3000	4000	CGA 320	%" - 18 (F)

MODEL IN

DUAL FLOWMETER REGULATOR

MODEL SHOWN: 356-Ar/He-580

DESCRIPTION

The Model 356 is a dual flowmeter, capable of providing two separate independent flows from one common gas source. It is equipped with two Model 55 flowmeters that can be set at different flow rates. It is ideal for back purging, trail purging and/or other dual applications.

DETAILS

Capacity: Dual heavy duty

Gauges: 2" Brass

Seat: One-piece encapsulated seat design with internal filter and PTFE Teflon® seat

Body: Brass

Certifications: UL® listed/CGA E-4

Where Used: Gas-shielded welding and other industrial applications

Related Items: 3/16" x 10' Inert Hose

P/N: 4300138 Flowmeters:

RH - P/N: 5400619 LH - P/N: 5400620

Weight: 4.8 lbs./2.18 kg.



PART NO.	MODEL NO.	GAS	FLOW CAPACITY SCFH	COMPENSATED PSIG	MAX. INLET PSIG	SUPPLY PRESSURE GAUGE PSIG	INLET CONNECTION	OUTLET CONNECTION
3100140	356-Ar/He-580	Ar, He	10 - 45 (10 - 140)	20	3000	4000	CGA 580	%" - 18 (F)

PERFORMANCE FOCUS

CO, FREEZE-UP

Carbon Dioxide (CO_2) gas can, under certain conditions of temperature and pressure, freeze-up and form a solid (dry ice). If this condition occurs, for example, within a MIG shielding gas system, the required CO_2 gas flow can be restricted or blocked entirely producing a costly adverse affect on weld quality.

Harris offers an extensive line of flow-control equipment, manufactured specifically for welding or other similar high-flow CO_2 applications. They are designed to prevent CO_2 freeze-up and deliver continuous flows to 100 SCFH without regulator freeze-up.

If you use CO_2 in a critical application that can be, or has been, adversely affected by an interruption in gas flow, contact your Harris gas flow experts for an extensive list of preventive options to CO_2 freeze-up.

Orders: 1.800.733.4043



REGULATORS



The Model 2555 was specifically designed to provide precise flow control of gases from ultra-high pressure (5500 PSIG) cylinders.

DETAILS

Capacity: Heavy duty Gauges: 2.5" brass

Seat: One-piece encapsulated seat design with internal filter and PTFE Teflon® seat

Body: Brass

Certifications: CGA E-4 Where Used: Gas shielded welding and other industrial

applications

Related Items: 3/16" x 10' inert

hose P/N: 4300138 Weight: 4.5 lbs./ 2.04 kg.



PART NO.	MODEL NO.	GAS	FLOW CAPACITY SCFH	COMPENSATED PSIG	MAX. INLET PSIG	SUPPLY PRESSURE GAUGE PSIG	INLET CONNECTION	OUTLET CONNECTION
3102555	2555-Ar70-680	Ar, CO ₂	10 - 70	50	5500	0 - 6000	CGA 680	%"-18 (F)

ELECTRICALLY HEATED FLOWMETER REGULATOR

MODEL SHOWN: HP725-100SCFH-320 120

DESCRIPTION

The Model HP725 is a two-stage electrically heated flowmeter regulator designed to resist CO2 regulator freeze up. It has stainless steel diaphragms and it is well suited for shielding arc welding, chemical blanketing, purging and Ph control.

DETAILS

Capacity: Heavy duty

Gauges: 2.5" chrome plated brass

Seat: One-piece encapsulated seat design with internal filter and PTFE

Teflon® seat

Body: Chrome plated brass

Certifications: CGA E-4/ electrical

components UL® listed

Where Used: High flow CO₂/CO₃ mix gas-shielded welding and other

industrial applications

Heater: 200 watt 120v or 240v Weight: 4.6 lbs./ 2.09 kg. Weight: 4.6 lbs./ 2.09 kg. **Adaptor:** 5/8" - 18 RH (M) x 1/4" NPT (M) P/N: 8800527



PART NO.	MODEL NO.	GAS	FLOW Capacity SCFH	COMPENSATED PSIG	MAX. INLET PSIG	SUPPLY PRESSURE GAUGE PSIG	INLET CONNECTION	OUTLET CONNECTION	ELECTRICAL POWER REQUIREMENTS
3100405	HP725-100SCFH-580 120	Ar, CO ₂	10 - 100	50	3000	4000	CGA 580	5/8" - 18 (F)	120V
3100406	HP725-100SCFH-580 240	Ar, CO ₂	10- 100	50	3000	4000	CGA 580	5⁄8" - 18 (F)	240V
3100402	HP725-100SCFH-320 120	CO ₂	10 - 100	50	3000	4000	CGA 320	5⁄8" - 18 (F)	120V
3100404	HP725-100SCFH-320 240	CO ₂	10 - 100	50	3000	4000	CGA 320	%" - 18 (F)	240V



The Model 351 flowmeter regulator kits are designed to control argon, $\rm CO_2$ mix shielding gases. The kit is supplied with a $\%_{16}$ " x 10' approved inert gas hose.

DETAILS

Capacity: Heavy Duty
Gauges: 1.5" ABS

Seat: One-piece encapsulated seat design with internal filter and PTFE Teflon® Seat

Body: Brass

Certifications: UL® listed/

CGA E-4



Packaging: Clamshell



PART NO.	MODEL NO.	GAS	FLOW CAPACITY SCFH	COMPENSATED PSIG	MAX. INLET PSIG	SUPPLY PRESSURE GAUGE PSIG	INLET CONNECTION	OUTLET CONNECTION
3100353	351-60Ar-58010	Ar	70	0	3000	4000	CGA 580	%"-18 (F)
3100401	351-60CD-32010	CO ₂	70	0	3000	4000	CGA 320	%"-18 (F)

355-2

355-2 COMPENSATED SHIELDING GAS KIT

MODEL SHOWN: 355-2Ar-58010

DESCRIPTION

The Model 355-2 flowmeter regulator kits are designed to control argon and or argon ${\rm CO_2}$ mix shielding gases. The 355-2Ar-58010 shielding gas kit is supplied with a ${\rm 3_{16}^{\circ}}$ x 10' approved inert gas hose.

DETAILS

Capacity: Heavy Duty
Gauges: 1.5" Steel

Seat: One-piece encapsulated seat design with internal filter and PTFE

Teflon® Seat **Body:** Brass

Certifications: UL® listed/CGA E-4

Where Used: Gas-shielded welding & other industrial applications

Replacement Hose:

 $^{3}\!/_{16}"$ x 10' inert hose P/N: 4300138

Weight: 4.1 lbs./ 1.86 kg. Packaging: Clamshell



PART NO.	MODEL NO.	GAS	FLOW CAPACITY SCFH	COMPENSATED PSIG	MAX. INLET PSIG	SUPPLY PRESSURE GAUGE PSIG		OUTLET CONNECTION
4400235	355-2Ar-58010	Ar/CO ₂	70	20	3000	4000	CGA 580	5/8" - 18 (F)
4400234	355-2CD-32010	Ar/CO ₂	70	20	3000	4000	CGA 320	5/8" - 18 (F)



FLOWGAGE REGULATORS

FLOW CONTROL EQUIPMENT

HARRIS FLOWGAUGE REGULATORS ARE MADE IN GAINESVILLE,
GEORGIA. THEY ARE 100% TESTED AND MANUFACTURED TO THE SAME
EXACTING STANDARDS AS OUR OTHER GAS CONTROL EQUIPMENT.



GET CONNECTED

Go to www.facebook.com/HarrisProductsGroup

OUICK SELECTION GUIDE















WHY DO PEOPLE USE FLOWGAUGE REGULATORS?

The most common use for gas flow control devices in the industrial gas market is to control shielding gases for GTAW (TIG) and GMAW (MIG) welding. Harris has the most complete line in the industry. Harris offers many designs and models of flowmeters, flowmeter regulators and flowgauge regulators for all gas supply systems, high-pressure cylinders, liquid cylinders and pipelines.

Contact your Harris representative for the devices that have the features and benefits that best fit your application(s).

ECONOMICAL GENERAL PURPOSE

MODEL SHOWN: 601-60Ar-580



DESCRIPTION

This single-stage flowgauge regulator is designed to be compact and economical with features only available in more expensive flow control devices. The 601 flowgauge regulator is used where size and/or cost are major factors.

DETAILS

Capacity: Light/Medium Duty

Gauges: 50mm ABS plastic

Seat: One-piece encapsulated seat design with internal filter and PTFE Teflon® Seat

Body: Brass

Featured In: 601-Ar/CD shielding

gas kits

Certifications: UL® listed/CGA E-4

Where Used: Gas shielded welding and other industrial gas applications

Related Items: 3/16" x 10' Inert Hose P/N: 4300138

1714. 4300130

Weight: 1.39 lbs./ 0.63 kg.



PART NO.	MODEL NO.	GAS	FLOW CAPACITY SCFH	MAX. INLET PSIG	SUPPLY PRESSURE GAUGE PSIG	INLET CONNECTION	OUTLET CONNECTION
3001298	601-60Ar-580	Ar + Mixes	60	3000	4000	CGA 580	5%" - 18 (F)
3001299	601-60CD-320	CO ₂	60	3000	4000	CGA 320	%" - 18 (F)



This single-stage flowgauge regulator is designed to be compact, light weight and rugged. It is time-proven to give accurate flow-control to 60 SCFH using the most common shielding gases.

DETAILS

Capacity: Medium/Heavy Duty

Gauges: 2" Steel

Seat: One-piece encapsulated seat design with internal filter and PTFE Teflon® Seat

Body: Brass

Featured In: 301-Ar/CD shielding gas kits

Certifications: UL® listed /

CGA E-4

Where Used: Gas-shielded welding and other industrial gas applications

Related Items: 3/16" x 10' Inert Hose P/N: 4300138

Weight: 2.2 lbs./1.0 kg.



PART NO.	MODEL NO.	GAS	FLOW CAPACITY SCFH	MAX. INLET PSIG	SUPPLY PRESSURE GAUGE PSIG	INLET CONNECTION	OUTLET CONNECTION
3000163	301-Ar60-580	Ar + Mixes	60	3000	4000	CGA 580	5%" - 18 (F)
3000232	301-Ar30-580	Ar + Mixes	30	3000	4000	CGA 580	%" - 18 (F)
3000244	301-Ar60-680	Ar + Mixes	60	5500	6000	CGA 680	%" - 18 (F)
3000164	301-CD60-320	CO ₂	60	3000	4000	CGA 320	%" - 18 (F)

MODEL POR TOTAL PROPERTY OF THE PROPERTY OF TH

MEDIUM DUTY

DESCRIPTION

This flowgauge regulator is designed to be compact, light weight and rugged. It provides accurate gas flow control to 60 SCFH. Versions for Argon, Argon mixes and CO₂.

DETAILS

Capacity: Light to medium duty

Gauges: 2" Steel

Body: Forged Brass

Seat: One-piece encapsulated seat design with internal filter and PTFE Teflon® seat

Certifications: CGA E-4 Weight: 2.4 lbs. /1.1 kg.



MODEL SHOWN:

PART NO.	MODEL NO.	GAS	FLOW CAPACITY SCFH	MAX INLET PSIG	SUPPLY PRESSURE GAUGE PSIG	DELIVERY FLOW GAUGE	INLET CONNECTION	OUTLET CONNECTION
3100508	801-AR60-580	Ar + Mixes	60	3000	4000	0-60SCFH	CGA 580	5/8"-18RH (F)
3100554	801-CD60-320	CO2	60	3000	4000	0-60SCFH	CGA 320	5/8"-18RH (F)



The Model 425-AR/CD flowgauge regulator is based upon our premium Model 425 single-stage pressure regulator. It is a rugged, long lasting performer capable of 100 SCFH flow and it features an internal, selfseating high pressure safety valve.

DETAILS

Capacity: Heavy Duty Gauges: 2.5" brass

Seat: One-piece encapsulated seat design with internal filter and PTFE Teflon® Seat

Body: Brass

Certifications: UL® listed/CGA E-4

Where Used: Gas shielded welding and other industrial gas applications

Related Items: 3/16" x 10' Inert Hose P/N:

4300138

Weight: 3.7 lbs./1.69 kg.



PART NO.	MODEL NO.	GAS	FLOW CAPACITY SCFH	MAX. INLET PSIG	SUPPLY PRESSURE GAUGE PSIG	DELIVERY FLOW GAUGE	INLET CONNECTION	OUTLET CONNECTION
3000774	425-Ar100-580	Ar + Mixes	100	3000	4000	0-100 SCFH	CGA 580	%" - 18RH (F)
3000776	425-CD100-320	CO ₂	100	3000	4000	0-100 SCFH	CGA 320	%" - 18RH (F)
•								

LIQUID CYLINDER GAS WITHDRAWAL

MODEL SHOWN: 330-Ar100-580



The Model 330 Ar/CD is a single-stage flowgauge regulator designed specifically for liquid cylinders. It features a stainless steel diaphragm. The Harris exclusive self-seating, tamper-proof internal safety allows it to be used on high pressure cylinders of up to 3000 PSIG.

DETAILS

Capacity: Heavy Duty Gauges: 2.5" brass

Seat: One-piece encapsulated seat design with internal filter and PTFE

Teflon® Seat

Body: Brass

Diaphragm: Stainless Steel Certifications: UL® listed/CGA E-4 Where Used: Gas-shielded welding and other industrial gas applications

Related Items: 3/16" x 10' Inert Hose

P/N: 4300138

Weight: 3.7 lbs./1.68 kg.



PART NO.	MODEL NO.	GAS	FLOW CAPACITY SCFH	MAX. INLET PSIG	DELIVERY FLOW GAUGE	INLET CONNECTION	OUTLET CONNECTION
3001089	330-Ar100-580	Ar + Mixes	100	3000	0-100 SCFH	CGA 580	%" - 18RH (F)
3001096	330-CD100-320	CO ₂	100	3000	0-100 SCFH	CGA 320	%" - 18RH (F)





ECONOMICAL PIPELINE

DESCRIPTION

Harris Model 247 flowgauge regulator is designed to deliver high gas flows from low pressure piping systems. The 247 features a brass body and chrome-plated bonnet. For installations requiring back entry equipment.

DETAILS

Capacity: Medium Duty

Gauges: 2" steel

Seat: One-piece encapsulated seat design with internal filter and PTFE Teflon® Seat

Body: Brass

Bonnet: Chrome-Plated Zinc **Certifications:** CGA E-4

Where Used: Gas-shielded welding and other industrial applications

Related Items: $\frac{3}{16}$ " x 10' Inert Hose

P/N: 4300138

Weight: 3.6 lbs./1.63 kg.



PART NO.	MODEL NO.	GAS	MAXIMUM INLET PSIG	DELIVERY PRESSURE RANGE	DELIVERY PRESSURE GAUGE	INLET CONNECTION	OUTLET CONNECTION
4000810	247-FG-1/4"	Ar, CO ₂ ,	500	10-100 SCFH	100 SCFH	1/4" - NPT (F)	%" - 18RH (M)



HEAVY DUTY BACK ENTRY

MODEL SHOWN: 447-FG-1/4"

DESCRIPTION

The Harris Model 447 flowgauge regulator was designed to deliver high gas flows from low pressure piping systems. The 447 features a sold brass body and bonnet. For installations requiring back entry equipment.

DETAIL

Capacity: Heavy Duty **Gauges:** 2.5" Brass

Gauges: 2.5" Brass

Seat: One-piece encapsulated seat design with internal filter and PTFE Teflon® Seat

Body: Brass **Bonnet:** Brass

Certifications: CGA E-4 **Where Used:** Gas-shielded welding and other industrial gas

applications

Orders: 1.800.733.4043

Related Items: 3/16" x 10' Inert

Hose P/N: 4300138 **Weight:** 3.6 lbs./1.63 kg.



PART NO.	MODEL NO.	GAS	MAXIMUM INLET PSIG	DELIVERY FLOW RANGE	DELIVERY FLOW GAUGE	INLET CONNECTION	OUTLET CONNECTION
4000565	447-FG-1/4"	Ar, CO ₂ ,	500	10-100 SCFH	100 SCFH	1/4"NPT (F)	5/8" - 18(F)

PREMIUM PIPELINE SIDE ENTRY

MODEL SHOWN: 547-FG-1/4"



DESCRIPTION

The Harris Model 547 flowmeter regulator was designed to deliver high gas flows from low pressure piping systems. The 547 features a brass body and bonnet. For installations requiring side entry equipment.

DETAILS

Capacity: Light/Medium Duty

Gauges: 2.5" Brass

Seat: One-piece encapsulated seat design with internal filter and PTFE Teflon® Seat

Body: Brass

Featured In: 601-Ar/CD

shielding gas kits

Certifications: CGA E-4 **Where Used:** Gas-shielded welding and other industrial gas

applications

Related Items: 3/16" x 10' Inert

Hose P/N: 4300138

Weight: 3.6 lbs./1.63 kg.



PART NO.	MODEL NO.	GAS	MAXIMUM INLET PSIG	DELIVERY PRESSURE RANGE	DELIVERY PRESSURE GAUGE	INLET CONNECTION	OUTLET CONNECTION
4000617	547-FG-1/4"	Ar, CO ₂	500	10-100 SCFH	100 SCFH	1/4"NPT (F)	%" - 18RH (F)

ELECTRICALLY HEATED FLOWGAUGE REGULATOR

MODEL SHOWN: HP715-100CD-320-240



The Model HP715 is an electrically heated two-stage flowgauge regulator designed to resist high-flow ${\rm CO_2}$ regulator freeze-up. It is perfectly suited for gas shielded welding, Ph control, blanketing and purging.

DETAILS

Capacity: Heavy Duty

Gauges: 2.5" Chrome-Plated

Brass

Seat: One-piece encapsulated seat design with internal filter and PTFE Teflon® Seat

Body: Brass

Diaphragm: Stainless Steel

Certifications: CGA E-4 **Where Used:** Gas-shielded welding and other industrial gas

applications

Related Items: Heater - 200

watts, 120V or 240V

Weight: 6.8 lbs./ 3.08 kg. **Adaptor:** 5/8" - 18 (M) x

1/4" NPT (M) P/N: 8800527



PART NO.	MODEL NO.	GAS	FLOW CAPACITY SCFH	MAX. INLET PSIG	SUPPLY PRESSURE GAUGE PSIG	INLET CONNECTION	OUTLET CONNECTION	ELECTRICAL POWER REQUIREMENTS
3100220	HP715-100CD-320-120	CO ₂	100	3000	4000	CGA 320	5⁄8" - 18RH (F)	120V
3100221	HP715-100CD-320-240	CO ₂	100	3000	4000	CGA 320	%" - 18RH (F)	240V



50



SHIELDING GAS KIT

DESCRIPTION

The Model 601Ar/CD shielding gas kits are ideal for low amperage MIG welders with built-in wire feeders. Designed to give precise flow-control at an economical price. Includes a $_{\rm 3/6}{}^{\rm H}$ x 10' inert hose with fittings.

DETAILS

Capacity: Light Duty **Gauges:** 50mm ABS plastic

Seat: One-piece encapsulated

seat design with internal filter and PTFE Teflon® seat

Body: Brass

Certifications: CGA E-4

Where Used: Gas-shielded

welding

Related Items: 3/16" x 10' Inert Hose P/N: 4300138 Weight: 2.6 lbs./ 1.18 kg.



PART NO.	MODEL NO.	GAS	FLOW CAPACITY SCFH	COMPENSATED PSIG	MAX. INLET PSIG	SUPPLY PRESSURE GAUGE PSIG	INLET CONNECTION	OUTLET CONNECTION
3000322	601Ar-60-58010	Ar + Mixes	60	(N/A)	3000	4000	CGA 580	5/8" - 18 RH (F)
3000988	601CD-60-32010	CO ₂	60	(N/A)	3000	4000	CGA 320	%" - 18 RH (F)



SHIELDING GAS KIT

MODEL SHOWN: 301Ar-58010

DESCRIPTION

The Model 301Ar/CD shielding gas kits include 10' of $\frac{3}{16}$ " ID approved hose with inert fittings. They feature the Harris time proven 301 flowgauge regulators to give precise control of the most common welding shielding gases up to 60 SCFH.

DETAILS

Capacity: Medium/Heavy Duty

Gauges: 2" Steel

Seat: One-piece encapsulated seat design with internal filter and PTFE

Teflon® seat **Body:** Brass

Diaphragm: Neoprene

Certifications: UL® listed/CGA E-4

Where Used: Gas-shielded welding and other industrial gas

applications

Related Items: 3/16" x 10' Inert Hose P/N: 4300138 Weight: 3.9 lbs./ 1.77 kg. Packaging: Clamshell



PART NO.	MODEL NO.	GAS	FLOW CAPACITY SCFH	COMPENSATED PSIG	MAX. INLET PSIG	SUPPLY PRESSURE GAUGE PSIG	INLET CONNECTION	OUTLET CONNECTION
4400229	301Ar-58010 - CS	Ar + Mixes	60	(N/A)	3000	4000	CGA 580	%" - 18 RH (F)
4400231	301CD-32010 - CS	CO ₂	60	(N/A)	3000	4000	CGA 320	%" - 18 RH (F)



INERT GAS GUARDS FLOW GAUGE REGULATORS FOR GAS SHIELDED ARC WELDING

HARRIS HAS A SOLID UNDERSTANDING OF THE IMPORTANCE OF GAS FLOW IN WELDING APPLICATIONS. THIS EXPERTISE, COMBINED WITH OUR KNOWLEDGE OF GAS EQUIPMENT, HAS RESULTED IN THE INDUSTRY'S MOST COMPREHENSIVE RANGE OF SURGE CONTROL REGULATION EQUIPMENT. THE HARRIS INERT GAS GUARD LINE OF FLOWGAUGE REGULATORS VIRTUALLY ELIMINATES THE GAS WASTE ASSOCIATED WITH ALL GAS-SHIELDED ARC WELDING.



GET CONNECTED

Go to www.twitter.com/HarrisProducts

QUICK SELECTION GUIDE













53



HARRIS INERT GAS GUARD REGULATORS ARE DESIGNED TO SAVE SHIELDING GASES IN TWO WAYS.

First, Inert Gas Guard Regulators reduce gas surge when a MIG gun or TIG torch is activated. Gas surge is created by excess pressure trapped in the supply hose between the pressure control system and the valve or solenoid. Inert Gas Guard regulators lower the excess pressure on the supply hose and reduce the surge or gas waste when the gas system is activated.

Secondly, Inert Gas Guard Regulators deliver a more controlled flow rate. Operators tend to set shielding gas rates much higher than necessary for a welding operation. Inert Gas Guard Regulators are tamper-proof and can be set to deliver the precise amount of flow for the operation, eliminating the needless waste of shielding gas.

GAS SAVINGS WITH HARRIS IGG REGULATORS







The Model 25GX Inert Gas Guard Regulator are special cylinder-mounted flowgauge regulators for argon and argon-mix shielding gases, now with a brass plated bonnet. These are designed to save shielding gases by controlling surge. Models are available for MIG and TIG.

DETAILS

Capacity: Heavy Duty
Gauges: 2" Steel

Seat: One-piece encapsulated seat designed with internal filter and

PTFE Teflon® seat

Certifications: UL® listed/CGA E-4 **Where Used:** Gas-shielded welding

Weight: 2.9 lbs./ 1.32 kg.



PART NO.	MODEL NO.	GAS	MAX. INLET PSIG	DELIVERY FLOW RANGE SCFH	DELIVERY FLOWGAUGE SCFH	SUPPLY PRESSURE GAUGE PSIG	INLET CONNECTION	OUTLET CONNECTION
3000433	25GX-40-IGG-580	Ar, CO ₂	3000	0 - 40	40	4000	CGA 580	%" - 18RH (F)
3000432	25GX-60-IGG-320	CO ₂	3000	0 - 60	60	4000	CGA 320	%" - 18RH (F)
3000431	25GX-80-IGG-580	Ar, CO ₂	3000	0 - 80	80	4000	CGA 580	%" - 18RH (F)

IGG

ADD-ON TO ELIMINATE SURGE IN EXISTING EQUIPMENT

MODEL SHOWN:

301-80-IGGRFNG-032 301-80-IGGRF-032

DESCRIPTION

The Model 301 Inert Gas Guard Regulator is a special regulator designed to correct surge and provide full flow control when added to existing flow control equipment. Models available will mount to flowmeter, regulator or wire feeder. A feeder mount is available with a flowgauge.

DETAILS

Capacity: Heavy Duty

Gauges: 2" Steel

Seat: One-piece encapsulated seat designed with internal filter and PTFE Teflon® seat

Certifications: UL® listed/

CGA E-4

Where Used: Gas-shielded

welding



Weight: 2.1 lbs./ 0.95 kg.



PART NO.	MODEL NO.	GAS	MAX. INLET PSIG	DELIVERY FLOW RANGE SCFH	DELIVERY FLOW GAUGE SCFH	INLET CONNECTION	OUTLET CONNECTION	MOUNTING LOCATION
3000326	301-80-IGG-032	Ar, CO ₂	200	0 - 80	-	%" - 18RH (M)	%" - 18RH (F)	Flowmeter Outlet
3000328	301-80-IGGRF-032	Ar, CO ₂	200	0 - 80	80	%" - 18RH (F)	%" - 18RH (M)	Feeder Inlet
3000340	301-80-IGGRFNG-032	Ar, CO ₂	200	0 - 80	-	%" - 18RH (F)	%" - 18RH (M)	Feeder Inlet

FOR PIPELINE APPLICATIONS

MODEL SHOWN: 447-80-IGG-1/4"



DESCRIPTION

The Model 447 is a special pipeline flow control device with a brass plated bonnet, designed to deliver shielding gases more economically than other flow control devices, thus eliminates wasteful "surge". Available models for MIG and TIG.

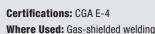
DETAILS

Capacity: Heavy Duty

Gauges: 2" Steel
Seat: One-piece encapsulated seat
designed with internal filter and

PTFE Teflon® seat

C_v: N/A



Weight: 3.37 lbs./ 1.53 kg.



PART NO.	MODEL NO.	GAS	MAX. INLET PSIG	DELIVERY FLOW RANGE SCFH	DELIVERY FLOW GAUGE SCFH	INLET CONNECTION	OUTLET CONNECTION
4000547	447-40-IGG-1/4	Ar, CO ₂	500	0 - 40	40	1/4" FNTP	%" - 18RH (F)
4000546	447-80-IGG-1/4	Ar, CO ₂	500	0 - 80	80	1/4" FNTP	5%" - 18RH (F)





TORCH HANDLES

GET THE BEST HANDLE ON IT! HARRIS MANUFACTURES ONLY INDUSTRIAL-DUTY EQUIPMENT INCLUDING OUR COMBINATION TORCH HANDLES. WHEN YOU BUY A HARRIS HANDLE, YOU CAN BE SURE THAT IT IS THE **BEST** THAT MONEY CAN BUY. OUR HANDLES ARE DESIGNED TO GIVE THE BEST PERFORMANCE, MADE OF THE BEST MATERIALS BY THE BEST MANUFACTURER IN THE INDUSTRY.



GET CONNECTED

Go to www.youtube.com/harrisproductsgroup

OUICK SELECTION GUIDE













OVERVIEW

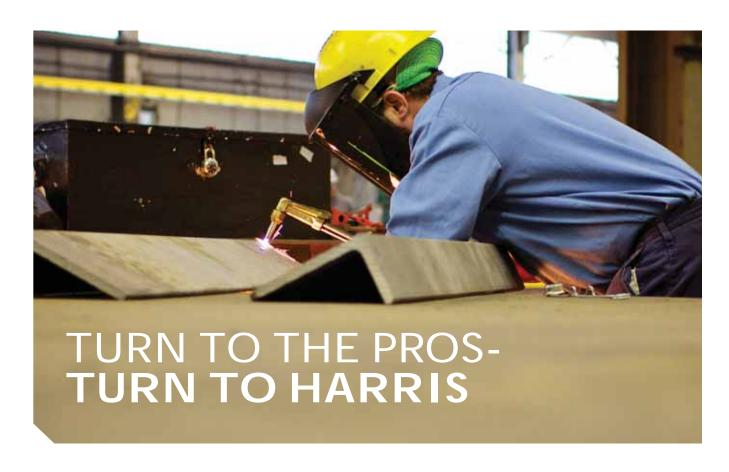
Most Harris combination torch handles have silver-brazed twin inner tube construction for strength and are light weight. For special applications, where weight can be compromised, Harris features tube-within-a-tube construction to provide optimum flow performance.

TYPICALAPPLICATIONS

- Metal fabrication
- Shipbuilding
- Maintenance
- Construction

PRO INFO

Visit www.harrisproductsgroup.com for complete details on our entire product line.





WHEN CONSTRUCTION MATTERS USING HARRIS MAKES THE DIFFERENCE.



MODEL SHOWN:

For most applications Harris combination torch handles have silver-brazed twin inner tube construction for strength, light weight and maximum leak integrity.



MODEL SHOWN:

For special applications where gas flow requirements are critical and light weight can be compromised, Harris uses tube-within-a-tube construction to fulfill those requirements while still maintaining the strength and leak integrity that these applications require.

WHAT IS THE DIFFERENCE BETWEEN BRAZING, SOLDERING & GAS WELDING?

- 1 BRAZING is a metal joining process utilizing a filler metal which melts above 840°F (450°C) and below the melting point of the base metal(s). The filler metal is drawn into the joint by capillary attraction producing a sound, leak-proof connection.
- **SOLDERING** has the same definition as brazing except for the fact that the filler metal(s) melts below 840°F (450°C).
- **GAS WELDING** is a joining process in which the base metal(s) actually melt and flow together along with the filler metal if used. Filler metal(s) are used when the joint size or properties of the joint require it.



The Model 18-5 is a heavy-duty automatic torch handle. The thumb-operated on/ off control can be used for welding, brazing, cutting and light heating with all fuel gases. The pilot light feature can be used for acetylene welding and brazing only. The 18-5 is not recommended for heavy heating.

DETAILS

Capacity:

Welds to 1/2"/12.7mm; cuts to

5"/127.0mm

Length: 10½"/266.7mm Weight: 1.4 lbs./ 0.64 kg. Equipped with: FlashGuard®

check valves



WELDING/BRA	AZING/HEATING	MIXERS	TIP TUBE WELDING/B		BRAZING TIP STYLE	HEATING 1	TIP STYLE
PART NO.	MODEL NO.	COMPATIBLE MIXER(S) (PG. 82)	COMPATIBLE TIP TUBE(S) (PG. 128)	ACET/H₂ (SIZE) (PG. 122)	ALT. FUEL (SIZE) (PG. 126)	ACET/H₂ (PG. 132)	ALT. FUEL (PG. 124)
		E-43	8593	23A90	1390-N	J-63	1390-B
		E-43	-	23A90 (1-10)	-	J-63 (1&2)	
		E-43	8593	1390 (0-10)	1390-N (2-10)	1390 (HA)	1390 (B&H)
		E2-43	-	23A90 (13 & 15)	-	-	-
1401820	18-5	E2-43	T-43	1390 (13)	1390-N (13, 15, 20, 30, 80)	-	1390 (3H)
		E3-43	T-43	1390 (13)	1390-N (13, 15, 20, 30, 80)	_	1390 (3H)
		B-43-N	T-43	-	1390-N (13, 15, 20, 30, 80)	-	1390 (3H)

Orders: 1.800.733.4043

Example of Brazing Combination: 18-5 + E-43 + 23A90

		CUTTING					
PART NO.	MODEL NO.	COMPATIBLE CUTTING ATTACHMENT (PG. 74)	CUTTING TIP STYLE (PG. 109)				
		73-3	6290				
1401820	18-5	73-3	6290, 6290AC & S, 6290 NX, NXP, NXM, & NFF				
1401020	10-3	49-3F*	6290 NX, NXP, NXM, & NFF				
Example of Cutting Combination: 18-5 + 73-3 + 6290							

^{*}For alternate fuels only.



HIGH-CAPACITY COMBINATION HANDLE

MODEL SHOWN: 43-2

75 MODEL

DESCRIPTION

The Model 43-2 high-capacity combination handle with the capacity to maximize the performance of the largest Harris tips. The 43-2 is Harris' premium heavy-duty combination torch handle.

DETAILS

Capacity:

Welds to 1"/25.4mm; cuts to 5"/127mm

Length: 9½"/241.3mm **Weight:** 1.4 lbs./ 0.64 kg. **Certification:** UL[®]listed

Equipped with: FlashGuard® check valves Featured in Pipeliner®, Alternate Fuel Classic

and HardHat [™] kits



WELDING/	BRAZING/HEATING	MIXERS	TIP TUBE	WELDING/	BRAZING TIP STYLE	HEATII	IG TIP STYLE
PART NO.	MODEL NO.	COMPATIBLE MIXER(S) (PG. 82)	COMPATIBLE TIP TUBE(S) (PG. 124)	ACET/H₂ (SIZE) (PG. 122)	ALT. FUEL (SIZE) (PG. 126)	ACET/H₂ (PG. 132)	ALT. FUEL (PG. 129)
		E-43	8593	23A90	1390-N	J-63	2290-HPM
		E-43	_	23A90 (0-10)	_	J-63 (1 & 2)	_
		E-43	8593	1390 (0-10)	1390-N (2-10)	1390 (HA)	1390 (B&H)
		E2-43	-	23A90 (13 & 15)	-	J-63 (3 & 4)	-
		E2-43	T-43	1390 (13)	1390-N (13, 15, 20, 30, 80)	-	1390 (3H)
		E2-43	2393	-	-	-	2290-H & HPM (1-3)
		E2-43	2393	-	-	RBA (2, 4, 6)	RBP (2, 4, 6)
1401150	43-2	E3-43	T-43	1390 (13)	1390-N (13, 15, 20, 30, 80)	-	1390 (3H)
		E3-43	2393	_	-	-	2290-H & HPM (1-5)
		E3-43	2393	-	-	RBA (2, 4, 6)	RBP (2, 4, 6)
		E3-43	-	23A90 (13+15)	-	J-43-5	-
		B-43-N	T-43	-	1390-N (13, 15, 20, 30, 80)	-	1390 (3H)
		B-43-N	2393	-	-	-	2290-H & HPM (1-3)
		B-43-N	2393	-	-	_	RBP (2, 4, 6)

Orders: 1.800.733.4043

		CUTTING	
PART NO.	MODEL NO.	COMPATIBLE CUTTING ATTACHMENT (PG. 74)	CUTTING TIP STYLE (PG. 109)
		73-3	6290
1401150	43-2	73-3	6290, 6290 S, 6290 AC, 6290 NX, NXP, NXM & NFF
		49-3F*	6290 NX, NXP,NXM & NFF
Example of Cu	tting Combinatio	on: 43-2 + 49-3F + 6290	NX

*For alternate fuels only.



ON THE HUNT FOR AN ALL-AROUND TORCH HANDLE? CHECK OUT THE HARRIS MODEL V-315C.

Convert your Victor® oxy-fuel equipment to Harris "V" Series and get all the features, advantages and benefits of Harris designed equipment.



- **2** Equipped with Harris high-volume, long-lasting ball valves.
- 3 Tube-within-a-tube construction for the highest heating capacity.
- Selecting the proper Harris V-W series mixer allows use of Harris tips for welding, brazing or heating.
- 5 Harris also offers a V-2460 cutting attachment, compatible with Victor® style cutting tips (PG. 63).
- 6 Guaranteed UL® listed

WHAT IS V-SERIES?



The Harris "V" Series products allow users of Victor® style cutting torches, handles, cutting attachments, mixers and tips to inexpensively convert to and enjoy the benefits of genuine Harris designed gas apparatus.

Only Harris "V" Series V-315C handles, V-2460 cutting attachments and Type V-W, V-W-2 and V-W-3 mixers have genuine UL® listing—the industry's most trusted standard of quality.



VICTOR® COMPATIBLE COMBINATION HANDLE

MODEL SHOWN: V-315C

MODEL TYR WARRANTY

DESCRIPTION

The Model V-315C is a Victor® compatible combination handle for welding, brazing, heating and cutting. This heavy-duty handle is compatible with all fuel gases and features tube-within-a-tube construction.

DETAILS

Capacity:

Welds to 1"/25.4mm; cuts to 5"/127.0mm

Length: 9½"/241.3mm
Weight: 1.4 lbs./0.64 kg.
Certification: UL® listed
Equipped with: FlashGuard®

chack valvae

check valves

Featured in "V" Series Pipeliner ®, Alternate Fuel Combo and HardHat ™ kits





WELDING/BI	RAZING/HEATING	MIXERS	TIP TUBE	WELDING/	BRAZING TIP STYLE	HEATII	HEATING TIP STYLE						
PART NO.	MODEL NO.	COMPATIBLE MIXER(S) (PG. 86)	COMPATIBLE TIP TUBE(S) (PG. 124)	ACET/H2 (SIZE) (PG. 122)	ALT. FUEL (SIZE) (PG. 126)	ACET/H2 (PG. 132)	ALT. FUEL (PG. 129)						
		V-W	8593	23A90	1390-N	J-63	2290-HPM						
		V-W	_	23A90 (0-10)	-	J-63 (1 & 2)	-						
		V-W	8593	1390 (0-10)	1390-N (2-10)	1390 (HA)	1390 (B&H)						
		V-W-2	-	23A90 (13 & 15)	-	J-63-(3 & 4)	-						
		V-W-2	T-43	1390 (13)	1390-N (20,30,80)	-	1390 (3H)						
		V-W-2	2393	_	-	-	2290-H & HPM (1-3)						
1400315	V-315C	V-W-2	2393	-	-	RBA (2, 4, 6)	RBP (2, 4, 6)						
1400313	V-3130	V-W-3	_	23A90 (13 & 15)	-	J-43 (5)	-						
		V-W-3	T-43	1390 (13)	1390-N (13, 15, 20, 30, 80)	-	1390 (3H)						
		V-W-3	2393	_	-	_	2290-H & HPM (1-5)						
		V-W-3	2393	_	_	RBA (2, 4,6)	RBP (2, 4, 6)						
Example of	Brazing Combi	nation: V-315C + V	-W-2 + T-43 + 139	Example of Brazing Combination: V-315C + V-W-2 + T-43 + 1390-N									

Orders: 1.800.733.4043

		CUTTING						
PART NO.	ART NO. MODEL NO. COMPATIBLE CUTTING ATTACHMENT (PG. 75) CUTTING TIP STYLE (PG. 111)							
		V-2460	V1-101					
1400315	V-315C	V-2460	V1-101, V1-101AC					
	1 0.30	¥ £700	1-GPN*, 1-GPP*					
Example of (Example of Cutting Combination: V-315C + V-2460 + V1-101							

*For alternate fuels only.



VICTOR® COMPATIBLE COMBINATION HANDLE

MODEL SHOWN: VH31



DESCRIPTION

The model VH31 is a Victor® compatible heavy duty combination handle for welding, brazing, heating and cutting. It is designed to offer the highest flow possible allowing the use of larger tips. The handle is designed with a tube within a tube construction and is o-ring sealed for greater strength and higher capacity.

DETAILS

Capacity:

Welds to 1/2" / 12.7mm; cuts to

8" / 203.2mm

Length: 11"/ 279.4mm **Weight:** 1.91 lbs. / 0.86 kg.

Hose Connection:

9/16-18 "B" FITTING

Featured in Ironworker® and Ironworker® 2 kits



All VH31 handles include model 88-5N FBTL&R flashback arrestors installed

WELDING/B	RAZING/HEATING	MIXERS	TIP TUBE	WELDING/BRA	ZING TIP STYLE	HEATING TIP STYLE		
PART NO.	Model NO.	COMPATIBLE MIXER(S) (PG. 82)	COMPATIBLE TIP TUBE(S) (PG. 124)	ACET/H₂ (SIZE) (PG. 122)	ALT. FUEL (SIZE) (PG. 126)	ACET/H₂ (PG. 132)	ALT. FUEL (PG. 124)	
		V-W	8593	23A90	1390-N	J-63-1	1390-В	
1400422	VH31	V-W	8593	23A90-3 (0-10)	1390-N (2-80N)	J-63 (1-3)	1390 (H, 3H, B)	

Example of Heating Combination: VH31 + V-W + 23A90-3

CUTTING							
PART NO.	Model NO.	COMPATIBL ATTACHMEN (PG. 77)		CUTTING TIP STYLE (PG. 111)			
			- F	*(0)***			
			VH24		V1-101		
1400422	VH31	VH24		V-101, V-101AC	;		
Example of Cutting Combination: VH31+VH24+ V1-101							

COMBINATION HANDLE FOR MEDIUM-DUTY

MODEL

DESCRIPTION

The Models 19-6 and 19-6A are combination handles for medium-duty welding, brazing, heating and cutting. They can be used with oxy-acetylene or any of the alternate fuel gases. The Model 19 features silver brazed twin-tube construction. Both Models 19-6 and 19-6A have front valves for easier adjustment while welding and brazing. The 19-6A features 3/8"-24 class "A" hose fittings.

DETAILS Capacity: Welds to 5/16"/7.9mm; cuts to

2"/50.8 mm

Lengths: 7½"/190.5mm Weight: 0.7 lbs./0.32 kg. Certification: UL® listed Equipped with: FlashGuard®

check valves

Inlet connections:

19-6: ⁹/₁₆" - 18 19-6A: ³/₈" - 24



WELDING/B	RAZING/HEATING	MIXERS	TIP TUBE	WELDING/BRA	AZING TIP STYLE	HEATING	TIP STYLE	
PART NO.	MODEL NO.	COMPATIBLE MIXER(S) (PG. 86)	COMPATIBLE TIP TUBE(S) (PG. 124)	ACET/H2 (SIZE) (PG. 123)	ALT. FUEL (SIZE) (PG. 124)	ACET/H2 (PG. 132)	ALT. FUEL (PG. 124)	
		H-16-E	D-50-C	5090	1390-N	J-16	1390-В	
		H-16-E	-	5090 (0-10)	_	J-16 (1&2)	-	
		H-16-E	D-50-C	1390 (0-10)	1390-N (4-10)	1390 (HA)	1390 (B&H)	
	19-6A 19-6	H-16-E	D-50-CXL	1390 (0-10)	1390-N (4-10)	1390 (HA)	1390 (B&H)	
		H-16-E	TH-50-2	8490 (2, 4, 6, 8)	8490-N (4-8)	8490-6-65	8490-6-65	
1401140		H-16-E	TH-50-2XL	8490 (2, 4, 6, 8)	8490-N (4-8)	8490-6-65	8490-6-65	
1401143 1401156		H-16-2E	-	23A90 (0-10)	-	J-63 (1 & 2)	-	
1401100		H-16-2E	8593	1390 (0-10)	1390-N (4-10)	1390 (HA)	1390 (B&H)	
		H-16-S	D-50-C	-	1390-N (2-10)	-	1390 (B&H)	
		H-16-S	D-50-CXL	-	1390-N (2-10)	-	1390 (B&H)	
		H-16-S	TH-50-2	-	8490-N (4-8)	-	8490-6-65	
		H-16-S	TH-50-2XL	_	8490-N (4-8)	_	8490-6-65	
Example of	Example of Welding Combination: 19-6 + H-16-E + 5090							

	CUTTING							
PART NO.	MODEL NO.	COMPATIBLE CUTTING ATTACHMENT (PG. 78)	CUTTING TIP STYLE (PG. 106)					
		36-2	3690					
	19-6	36-2	3690, 3690AC					
1401143		36-2N*	3690-P					
1401156	19-6A	36-2	3690, 3690AC					
	19-0A	36-2N*	3690-P					
Example of Cu	Example of Cutting Combination: 19-6 + 36-2 + 3690AC							

^{*}For alternate fuels only.



MODEL

MEDIUM-DUTY AUTOMATIC TORCH HANDLE

DESCRIPTION

The Model 50-9 is an automatic medium-duty handle. The handle features a lever control on/off for welding, brazing and cutting; and a unique pilot light for welding and brazing with acetylene. The on/off feature is not recommended for acetylene heating applications.

DETAILS

Capacity: Welds to $\frac{1}{2}$ "/12.7mm; cuts to 3"/76.2mm

Length: 8"/203.2mm Weight: 0.8 lbs./0.36 kg. Equipped with: FlashGuard®

check valves Gas service: Acetylene & hydrogen



	WELDING/BRAZING/HEATING MIXERS TIP TUBE WELDING/BRAZING TIP STYLE		HEATING	HEATING TIP STYLE			
PART NO.	MODEL NO.	COMPATIBLE MIXER(S) (PG. 86)	COMPATIBLE TIP TUBE(S) (PG. 124)	ACET/H2 (SIZE) (PG. 123)	ALT. FUEL (SIZE) (PG. 124)	ACET/H2 (PG. 124)	ALT. FUEL (PG. 124)
		H-16-E	D-50-C	5090	1390	1390-HA	1390-В
		H-16-E	_	5090 (0-10)	-	J-16 (1&2)	_
		H-16-E	D-50-C	1390 (0-10)	1390 (0-10)	1390 (HA)	1390 (B&H)
		H-16-E	D-50-CXL	1390 (0-10)	1390(0-10)	1390 (HA)	1390 (B&H)
		H-16-E	TH-50-2	8490 (2, 4, 6, 8)	8490 (2,4,6,8)	8490-6-65	8490-6-65
		H-16-E	TH-50-2XL	8490 (2, 4, 6, 8)	8490 (2,4,6,8)	8490-6-65	8490-6-65
1401585	50-9	H-16-2E	8593	1390 (0-10)	1390(0-10)	1390 (HA)	1390 (B&H)
		H-16-2E	-	23A90 (0-10)	-	J-63 (1&2)	-
		H-16-S	D-50-C	-	1390 (0-10)	-	1390 (B&H)
		H-16-S	D-50-CXL	-	1390 (0-10)	_	1390 (B&H)
		H-16-S	TH-50-2	_	8490 (2,4,6,8)	_	8490-6-65
		H-16-S	TH-50-2XL	-	8490 (2,4,6,8)	_	8490-6-65

CUTTING							
PART NO.	MODEL NO.	COMPATIBLE CUTTING ATTACHMENT (PG. 78)	CUTTING TIP STYLE (PG. 106)				
		36-	2 3690				
1401585	50-9	36-2, 36-2N	3690, 3690AC				
Example of Cutting Combination: 50-9 + 36-2 + 3690							



MEDIUM-DUTY AUTOMATIC TORCH HANDLE

DESCRIPTION

The Model 50-10 is an automatic medium-duty handle. The handle features a lever control on/off for welding, brazing and cutting, and a unique pilot light for brazing. The Model 50-10 is not recommended for any acetylene heating applications.

DETAILS

Capacity: Welds to 1/2"/12.7mm, cuts to 3"/76.2mm

Length: 8"/203.2mm Weight: 0.8 lbs./0.36 kg. Equipped with: FlashGuard®

check valves

Gas service:
Propane, propylene,
natural gas/methane



WELDING/	BRAZING/HEATING	MIXERS	TIP TUBE	BRAZING TIP STYLE	HEATING TIP STYLE
PART NO.	MODEL NO.	COMPATIBLE MIXER(S) (PG. 86)	COMPATIBLE TIP TUBE(S) (PG. 124)	ALT. FUEL (SIZE) (PG. 126)	ALT. FUEL (PG. 124)
	'	H-16-E	D-50-C	1390-N	1390-В
		H-16-S	D-50-C	1390-N (2-10)	1390 (B&H)
		H-16-S	D-50-CXL	1390-N (2-10)	1390 (B&H)
		H-16-S	TH-50-2	8490-N (4-8)	8490-6-65
1401590	50.10	H-16-S	TH-50-2XL	8490-N (4-8)	8490-6-65
1401590	50-10	H-16-E	D-50-C	1390-N (2-10)	1390 (B&H)
		H-16-E	D-50-CXL	1390-N (2-10)	1390 (B&H)
		H-16-E	TH-50-2	8490-N (4-8)	8490-6-65
		H-16-2E	TH-50-2XL	8490-N (4-8)	8490-6-65

CUTTING							
PART NO.	MODEL NO.	COMPATIBLE CU ATTACHMENT (PG. 78)	TTING CUTTING TIP STYI (PG. 109)	.E			
			36-2N	3690-P			
1401590	50-10	36-2N*	3690-P				
Example of	Example of Cutting Combination: 50-10 + 36-2N + 3690-P						

^{*}For alternate fuels only.

MEDIUM-DUTY COMBINATION HANDLE

DESCRIPTION

The Model 85 is a medium-duty combination handle designed for welding, brazing, cutting or heating with acetylene or alternate fuels. The 85 features twin-tube silver-brazed connections for safety and durability. The Model 85 is Harris' most popular torch handle.

DETAILS

Capacity: Welds to 1/2"/12.7mm; cuts to 5"/127.0mm

Length: 8½"/215.9mm

Weight: 1 lb./0.45 kg.

Certification: UL® listed

Equipped with: FlashGuard®

Check Valves

Featured in Expert ®, Steelworker ®, Alternate Fuel Combo and Port-A-Torch ® Classic kits





WARRANTY

MODEL

WELDING/B	RAZING/HEATING	MIXERS	TIP TUBE	WELDING/BRAZ	ZING TIP STYLE	HEATING 1	TIP STYLE
PART NO.	MODEL NO.	COMPATIBLE MIXER(S) (PG. 85)	COMPATIBLE TIP TUBE(S) (PG. 124)	ACET/H₂ (SIZE) (PG. 122)	ALT. FUEL (SIZE) (PG. 126)	ACET/H₂ (PG. 132)	ALT. FUEL (PG. 124)
		D-85	8593	23A90	1390-N	J-63	1390-В
1401340	85	D-85	-	23A90 (0-10)	-	J-63 (1&2)	-
1401340	00	D-85	8593	1390 (0-10)	1390-N (4-10)	1390 (HA)	1390 (B&H)

Example of Welding Combination: 85 + D-85 + 23A90


Example of Cutting Combination: 85 + 72-3 + 6290AC

		CUTTING		
PART NO.	MODEL NO.	COMPATIBLE CUTTING ATTACHMENT (PG. 76)	CUTTING TIP STYLE (PG. 109)	
		72-3	6290	
		72-3	6290, 6290S, 6290AC,	
1401340	85		6290NX, NXP, NXM, & NFF	
		39-3F*	6290 NX, NXP, NXM & NFF	

^{*}For alternate fuels only.



THE HARRIS V-SERIES® ADVANTAGE



1 SOLID FORGED HEAD **WITH MIXER**

- Resist flashback damage
- Readily accessible mixer
- Alternate fuel injetor mixer available

2 BRAZED CONSTRUCTION 4 CUTTING OXYGEN

- Superior strength
- Cannot loosen

3 TRIANGULAR TUBE CONSTRUCTION

 Lightweight with strength and rigidity

VALVE

- Ease-on for smoother starts
- Easily accessible for service

SOLID BRASS FORGED **LEVER**

- Exceptional strength and durability
- Flips forward for safety and convenience

"V" SERIES CUTTING ATTACHMENTS MAKE IT POSSIBLE FOR VICTOR® TORCH HANDLE USERS TO ENJOY THE UNIQUE FEATURES AND BENEFITS OF HARRIS CUTTING ATTACHMENTS.

FEATURES AND ADVANTAGES OF HARRIS V-SERIES® EQUIPMENT

The heavy duty construction of the Harris V-Series® components will deliver years of superior performance.

- Harris V-Series® handles feature Harris flashguard replaceable check valves
- Harris V-Series® cutting attachment features:
 - Solid forged head for long service life
 - · Brazed triangular tube construction for added strength and rigidity
 - Protected torch unions to reduce damage from abuse
 - · Head mixing design for safety and efficiency
 - Use Victor® or Harris V-Series® cutting tips available in both acetylene and alternate fuels
 - Cutting lever flips away for safety and ease of service
 - Cutting oxygen valve has ease-on for smoother starts
- Harris V-Series® welding and brazing mixers are compatible with high-performance Harris welding, brazing and heating tips



THE HARRIS PRODUCTS GROUP www.harrisproductsgroup.com

VARANTY NAME OF THE PROPERTY O

VICTOR® COMPATIBLE COMBINATION HANDLE

DESCRIPTION

The Model V-100C-2 is a Victor® compatible combination handle for welding, brazing, heating and cutting. It is a medium duty handle compatible with all fuel gases. It has silver-brazed twintube construction. Select the Harris V-W-1 mixer to use Harris welding, brazing and heating tips.

DETAILS

Capacity:

Welds to ½"/12.7mm; cuts to 5"/127.0mm

Length: 8 ½"/215.9mm **Weight:** 1 lb./0.45 kg

Equipped with: FlashGuard®

check valves

Featured in "V" Series Steelworker®, Expert®, HardHat ™ and "V" Port-A-Torch® kits





WELDING/B	RAZING/HEATING	MIXERS	TIP TUBE	WELDING/BRA	ZING TIP STYLE	HEATING '	TIP STYLE
PART NO.	MODEL NO.	COMPATIBLE MIXER(S) (PG. 86)	COMPATIBLE TIP TUBE(S) (PG. 124)	ACET/H₂ (SIZE) (PG. 122)	ALT. FUEL (SIZE) (PG. 126)	ACET/H₂ (PG. 132)	ALT. FUEL (PG. 124)
		V-W-1	8593	23A90	1390-N	J-63-1	1390-B
1400400 V 1000 0		V-W-1	_	23A90 (0-10)	_	J-63 (1 & 2)	_
1400402	V-100C-2	V-W-1	8593	1390 (0-10)	1390-N (4-10)	1390 (HA)	1390 (B&H)

Orders: 1.800.733.4043

Example of Heating Combination: V-100C + V-W-1 + J-63

		CUTTING				
PART NO.	MODEL NO.	COMPATIBLE CUTTING ATTACHMENT (PG. 76)	CUTTING TIP STYLE (PG. 114)			
		V-1350	V3-101			
1400402	V-100C	V-1350	V3-101, 3-GPN, 3-GPP			
Example of Cutting Combination: V-100C + V-1350 + V3-101						

MODEL 1YR WARRANTY

DESCRIPTION

The Model VH10 is a Victor® compatible combination handle for welding, brazing, heating and cutting. It is a medium duty handle compatible with all fuel gases. It has a tube within a tube construction. With threaded connections and o-ring seals. The VH10 is equipped with easy to replace Harris Flash-Guard® high capacity check valves.

DETAILS

Capacity:

Welds to ½"/12.7mm; cuts to 5"/127.0mm

Length: 83/4"/222.2 mm **Weight:** 1 lb./0.45 kg.

Equipped with: FlashGuard®

check valves

Featured in Ironworker®
V SERIES® VMD kits



WELDING/BRAZING/HEATING		MIXERS TIP TUBE		WELDING/BRAZING TIP STYLE		HEATING TIP STYLE	
PART #	MODEL#	COMPATIBLE MIXER(S) (PG. 86)	COMPATIBLE TIP TUBE(S) (PG. 124)	ACET/H₂ (SIZE) (PG. 122)	ALT. FUEL (SIZE) (PG. 126)	ACET/H₂ (PG. 132)	ALT. FUEL (PG. 124)
		V-W-1	8593	23A90	1390-N	J-63-1	1390-B
1400424	VH10	V-W-1	-	23A90 (0-10)	-	J-63 (1 & 2)	-
1400424	VIIIO	V-W-1	8593	1390 (0-10)	1390-N (4-10)	1390 (HA)	1390 (B&H)

Example of Heating Combination: VH10 + V-W-1 + J-63

CUTTING							
PART #	MODEL #	COMPATIBLE CUTTING ATTACHMENT (PG. 76)	CUTTING TIP STYLE (PG. 114)				
		VH13	V3-101				
1400424	VH10	VH13	V3-101, 3-GPN, 3-GPP				
Example of Cutting Combination: VH10 + VH13 + V3-101							

MODEL NABERNY WAS AND THE COMMENTS OF THE COM

LIGHTWEIGHT AIRCRAFT-STYLE HANDLE

DESCRIPTION

The Model 15 is a lightweight aircraft-style (Class "A" 3/8"-24 hose connection) handle with front valves for more convenient adjustment while welding or brazing. The Model 15 is compatible with all fuel gases. The Model 15 can be used for welding, brazing and light heating. Seals and seats compatible with gas flux.

DETAILS

Capacity: Welds to 5/6"/7.9mm **Length:** 5 3/4"/146.0mm **Weight:** 0.5 lb./0.23 kg. **Hose connections:** %" - 24 "A"

Optional Equipment:

3/8" - 24 check valves P/N: 4300835



		MIXERS	TIP TUBE	WELDING/BRAZING TIP STYLE		HEATING TIP STYLE	
PART NO.	MODEL NO.	COMPATIBLE MIXER(S) (PG. 88)	COMPATIBLE TIP TUBE(S) (PG. 124)	ACET/H ₂ (SIZE) (PG.123)	ALT. FUEL (SIZE) (PG. 128)	ACET/H₂ (PG. 125)	ALT. FUEL (PG. 124)
		B-15-3	D-50-C	5090	8490-N	8490-6-65	1390-8
		B-15-3	_	5090 (0-10)	_	_	_
		B-15-3	TH-50-2	8490 (2,4,6,8)	8490-N (4-8)	8490-6-65	8490-6-65
		B-15-3	TH-50-2XL	8490 (2,4,6,8)	8490-N (4-8)	8490-6-65	8490-6-65
		B-15-3	D-50-C	1390 (0-10)	1390-N (2-10)	1390 (HA)	1390 (H&B)
		B-15-3	D-50-CXL	1390 (0-10)	1390-N (2-10)	1390 (HA)	1390 (H&B)
		B-15-3	QC-D-50-C12	1390 (0-10)	1390-N (2-10)	1390 (HA)	1390 (H&B)
1401410	15-5	B-15-3	D-50-CS	1390 (0-10)	1390-N (2-10)	1390 (HA)	1390 (H&B)
1401410	10-0	B-15-3F	TH-50-2	_	8490-N (4-8)	_	8490-6-65
		B-15-3F	TH-50-2XL	-	8490-N (4-8)	-	8490-6-65
		B-15-3F	D-50-C	-	1390-N (2-10)	-	1390 (H&B)
		B-15-3F	D-50-CXL	-	1390-N (2-10)	-	1390 (H&B)
		B-15-3F	QC-D-50-C12	-	1390-N (2-10)	_	1390 (H&B)
		B-15-3F	D-50-CS	_	1390-N (2-10)	_	1390 (H&B)
		B-15-3S	8493-N	_	8490-N (4-8)	8490-6-65	8490-6-65
Example of	Brazing Com	bination: 15-3 + B-15	-3S + 8493-N + 8490-	6-65			

NEED A SPECIAL TORCH?

Harris manufacturers a wide variety of torch products that will meet the needs of most fabricators. Harris also can custom design a torch to meet your special requirements. Whether you need to cut 60' material or any specialty alloy such as aluminum, stainless or cast iron, Harris can design and manufacture a specialty torch to meet your needs. These include torches for the heavy scrap industry, steel mills and demolition.

CALL YOUR LOCAL HARRIS REPRESENTATIVE FOR DETAILS: 1-800-241-0804





CUTTING ATTACHMENTS

HARRIS CUTTING ATTACHMENTS HAVE THE BEST FEATURES IN THE INDUSTRY. ALL HARRIS AND HARRIS "V" SERIES HAVE THE SAME GREAT FEATURES FOR SAFETY, RELIABILITY AND LONG LIFE. ALL HARRIS CUTTING ATTACHMENTS ARE SUITABLE FOR INDUSTRIAL USE.



GET CONNECTED

Go to www.facebook.com/HarrisProductsGroup

OUICK SELECTION GUIDE















OVERVIEW

All Harris Cutting Attachments share these great features:

- Brazed triangular tube construction for safety and durability
- Solid forged brass heads for performance and long service life
- Flip-up oxygen cutting lever for convenience and ease of operation
- Captive union nut protects connections from damage
- Ease-on cutting valve for safety and cutting control

TYPICAL APPLICATIONS

- Metal fabrication
- Shipbuilding
- Maintenance
- Construction

PRO INFO

Visit www.harrisproductsgroup.com for complete details on our entire product line.





CUTTING ATTACHMENT – FOR USE WITH ALTERNATE* FUELS

MODEL SHOWN: 49-3F

DESCRIPTION

The Model 49-3F is a classic design Harris cutting attachment with brazed triangular stainless steel tubes, making it light in weight while still providing exceptional strength and rigidity. The captive union nut protects the seats and "0" rings from damage. It features a fold forward cutting lever allowing easier connection, even with gloves on. The ease-on cutting valve provides smoother controlled starts. The forged solid brass head provides years of safe, dependable service, even under the most abusive conditions. This model also features a unique low pressure injector mixing system for the hottest preheat flame and the most efficient use of alternate fuels.

DETAILS

Capacity: 6"/152.4mm

Duty: Heavy

Length: 10 ½"/260.3mm **Weight:** 1.5 lbs./0.68 kg.

Mixer Type: Low pressure injector

Certification: UL® listed

Where Used: Fabrication, construction, shipbuilding, etc.

Related Equipment:

Circle cutting attachment - R-69-3B

P/N: 4300200

Featured in Classic Alternate

Fuel kits



		TIP STYLES		
PART NO.	MODEL NO.	HEAD ANGLE	COMPATIBLE HANDLES	ALTERNATE* FUEL
1300440	49-3F	90°	43-2, 18-5	6290-NX, 6290-NXP, NFF
1300430	49-3AF	70°	43-2. 18-5	6290-NX, 6290-NXP, NFF

^{*}Propylene or propane-based fuels and natural gas. NOT FOR USE WITH ACETYLENE.

MODEL TYR WARRANTY

CUTTING ATTACHMENT - FOR USE WITH ALL FUEL GASES

MODEL SHOWN: 73-3

DESCRIPTION

The Model 73-3 is a classic design Harris cutting attachment with brazed triangular stainless steel tubes, making it light in weight while still providing exceptional strength and rigidity. The captive union nut protects the seats and "0" rings from damage. It features a fold forward cutting lever allowing easier connection, even with gloves on. The ease-on cutting valve provides smoother controlled starts. The forged solid brass head provides years of safe, dependable service, even under the most abusive conditions.

DETAILS

Capacity: 6"/152.4mm

Duty: Heavy

Length: 9½"/241.3mm **Weight:** 1.5 lbs./0.68 kg

Mixer Type: Equal pressure

Certification: UL®listed

Where Used: Fabrication, construction,

shipbuilding, etc.

Related Equipment:

Circle cutting attachment - R-69-3B

P/N: 4300200

Featured in Classic Pipeliner ® kits



				TIP S	STYLES
PART NO.	MODEL NO.	HEAD ANGLE	COMPATIBLE HANDLES	ACET/H ₂	ALTERNATE* FUEL
1300340	73-3	90°	43-2, 18-5	6290, 6290AC, 6290S	6290-NX, NXP, & NFF

^{*}Propylene or propane-based fuels and natural gas.

09†Z-/

CUTTING ATTACHMENT – FOR USE WITH ALL FUEL GASES

MODEL SHOWN: V-2460

DESCRIPTION

The Model V-2460 is a classic design Harris cutting attachment with brazed triangular stainless steel tubes, making it light in weight while still providing exceptional strength and rigidity. The captive union nut protects the seats and "0" rings from damage. It features a fold forward cutting lever allowing easier connection, even with gloves on. The ease-on cutting valve provides smoother controlled starts. The forged solid brass head provides years of safe, dependable service, even under the most abusive conditions.

DETAILS

Capacity: 6"/152.4mm

Duty: Heavy

Length: 10 ½"/260.3mm

Weight: 1.5 lbs./0.68 kg.

Mixer Type: Equal pressure

SERIES The Harris Products Group

Certification: UL® listed **Where Used:** Fabrication, construction, shipbuilding,

etc.

Featured in "V" Series Pipeliner ®

and Alternate Fuel kits



				TIP S	TYLES
PART NO.	MODEL NO.	HEAD ANGLE	COMPATIBLE HANDLES	ACET/H ₂	ALTERNATE* FUEL
1300512	V-2460	90°	V-315C	V-101, V-101AC	1-GPN. GPP

^{*}Propylene or propane-based fuels and natural gas.

CUTTING ATTACHMENT – FOR USE WITH ALTERNATE* FUELS

MODEL SHOWN: 39-3F

DESCRIPTION

The Model 39-3F is a classic design Harris cutting attachment with brazed triangular stainless steel tubes, making it light in weight but still providing exceptional strength and rigidity. The captive union nut protects the seats and "0" rings from damage. It features a fold forward cutting lever allowing easier connection, even with gloves on. The ease-on cutting valve provides smoother controlled starts. The forged solid brass head provides years of safe, dependable service, even under the most abusive conditions. This model also features a unique low pressure injector mixing system for the hottest preheat flame and the most efficient use of alternate fuels.

DETAILS

Capacity: 4"/152.4mm

Duty: Medium

Length: 101/4"/260.3mm

Weight: 1.5 lbs./0.68 kg. **Mixer Type:** Low pressure injector

Certification: UL® listed

Where Used: Fabrication, construction, maintenance, etc.

Related Equipment:

 $\label{eq:circle} \text{Circle cutting attachment} - \text{R-}69\text{-}3\text{B}$

P/N: 4300200

Featured in Classic Alternate Fuel kits



				TIP STYLES
PART NO.	MODEL NO.	HEAD ANGLE	COMPATIBLE HANDLE	ALTERNATE* FUEL
1300405	39-3F	90°	85	6290NX, 6290NXP, 6290NFF

^{*}Propylene or propane-based fuels and natural gas. NOT FOR USE WITH ACETYLENE.

CUTTING ATTACHMENT – FOR USE WITH ALL FUEL GASES

MODEL SHOWN: 72-3



DESCRIPTION

The Model 72-3 is a classic design Harris cutting attachment with brazed triangular stainless steel tubes, making it light in weight while still providing exceptional strength and rigidity. The captive union nut protects the seats and "0" rings from damage. It features a fold forward cutting lever allowing easier connection, even with gloves on. The ease-on cutting valve provides smoother controlled starts. The forged solid brass head provides years of safe, dependable service, even under the most abusive conditions.

DETAILS

Capacity: Cuts to 5"/127.0mm

Duty: Medium

Length: 9½"/241.3mm

Weight: 1.5 lbs./0.68 kg.

Certification: UL® listed

Mixer Type: Equal pressure

Where Used: Construction, maintenance, agriculture

Related Equipment:

Circle cutting attachment - R-69-3B

P/N: 4300200

Featured in Classic Steelworker®

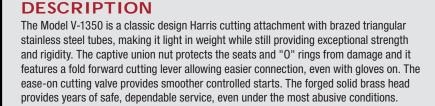
and Expert ® kits



				TIP S	TYLES
PART NO.	MODEL NO.	HEAD ANGLE	COMPATIBLE HANDLES	ACETYLENE / H ₂	ALTERNATE* FUEL
1300380	72-3	90°	85	6290, 6290AC, 6290S	6290-NX, NXP, NFF

^{*}Propylene or propane-based fuels and natural gas.

MODEL SHOWN: V-1350



CUTTING ATTACHMENT – FOR USE WITH ALL FUEL GASES

DETAILS

Capacity: Cuts to 4"/101.6mm

Duty: Medium

Length: 101/4"/260.3mm Weight: 1.5 lbs./0.68 kg.

Mixer Type: Equal pressure

Where Used: Construction, maintenance, agriculture Featured in "V" Series Steelworker ® and Expert ® kits





		TIP S	TYLES		
PART NO.	MODEL NO.	HEAD ANGLE	COMPATIBLE HANDLES	ACETYLENE / H ₂	ALTERNATE* FUEL
1300506	V-1350	90°	V-100C	V3-101	3-GPN, GPP

^{*}Propylene or propane-based fuels and natural gas.

MODEL 1YR WARRAUTY

VICTOR® COMPATIBLE CUTTING ATTACHMENT

MODEL SHOWN: VH24

DESCRIPTION

The Model VH24 is a Victor® compatible heavy duty cutting attachment. The mixer design resists damage due to flashback. It is equipped with a durable stainless steel lever, has a coupling nut with locking ring to protect cutting attachment seat, and the cutting oxygen valve has an ease-on feature for more precise control.

DETAILS

Capacity: Cuts to 8" / 203.2mm

Duty: Heavy

Length: 12 1/8"/ 307.9mm **Weight:** 2.41 lbs/ 1.09 kg. **Mixer Type:** Equal pressure **Where Used:** Heavy fabrication, construction, ship building, pipeline

connection

Featured in Ironworker® and

Ironworker® 2 kits



		TIP S	TYLES		
PART NO.	Model NO.	HEAD ANGLE	COMPATIBLE HANDLES	ACETYLENE / H ₂	ALTERNATE* FUEL
1300452	VH24	90°	VH31	V-101, V-101AC	1-GPN, GPP

^{*}Propylene or propane-based fuels and natural gas.

VICTOR® COMPATIBLE CUTTING ATTACHMENT

MODEL SHOWN: VH13

DESCRIPTION

The Model VH13 is a Victor® compatible medium duty cutting attachment. It is equipped with a durable stainless steel lever, an in-tube mixer, and threaded connections for easy repair.

DETAILS

Capacity: Cuts to 4"/ 101.6 mm

Duty: Medium

Length: 8" / 203.2mm **Weight:** .896 lbs./0.41 kg. **Mixer Type:** Equal pressure Where Used: Construction, maintenance, agriculture

Featured in Ironworker® V SERIES® kits

Orders: 1.800.733.4043



		TIP S	TYLES		
PART NO.	MODEL NO.	HEAD ANGLE	COMPATIBLE HANDLES	ACETYLENE / H ₂	ALTERNATE* FUEL
1300048	VH13	90°	VH10	V3-101	3-GPN, 3-GPP

^{*}Propylene or propane-based fuels and natural gas.

MODEL

1YR



S MODEL NARRANTY

CUTTING ATTACHMENT – FOR USE WITH ALTERNATE* FUELS

MODEL SHOWN: 36-2N

DESCRIPTION

The Model 36-2N is a classic design Harris cutting attachment with brazed triangular stainless steel tubes, making it light in weight while still providing exceptional strength and rigidity. The captive union nut protects the seats and "0" rings from damage and it features a fold forward cutting lever allowing easier connection, even with gloves on. The ease-on cutting valve provides smoother controlled starts. The forged solid brass head provides years of safe, dependable service, even under the most abusive conditions. This model also features a unique low pressure injector mixing system for the hottest preheat flame and the most efficient use of alternate fuels.

DETAILS

Capacity: Cuts to 1"/25.4mm

Duty: Light

Length: 8"/203.2mm Weight: 0.75 lbs. /0.34 kg. Mixer Type: Low pressure injector Where Used: HVAC, maintenance,

metal art, etc.



				TIP STYLES
PART NO.	MODEL NO.	HEAD ANGLE	COMPATIBLE HANDLES	ALTERNATE* FUEL
1300011	36-2N	90°	50-10, 50-9, 19-6, 19-6A	3690-P

^{*}Propylene or propane-based fuels and natural gas. NOT FOR USE WITH ACETYLENE.



CUTTING ATTACHMENT – FOR USE WITH ALL FUEL GASES

MODEL SHOWN: 36-2

DESCRIPTION

The Model 36-2 is a classic design Harris cutting attachment with brazed triangular stainless steel tubes, making it light in weight while still providing exceptional strength and rigidity. The captive union nut protects the seats and "0" rings from damage. It features a fold forward cutting lever allowing easier connection, even with gloves on. The ease-on cutting valve provides smoother controlled starts. The forged solid brass head provides years of safe, dependable service, even under the most abusive conditions.

DETAILS

Capacity: Cuts to 3"/76.2mm acetylene; 1"/25.4mm alternate fuels

Duty: Light

Length: 7½"/190.5mm **Weight:** 0.75 lbs./0.34 kg.

Mixer Type: Equal pressure **Where Used:** HVAC, maintenance,

metal art, etc.



		TIP S	TYLES		
PART NO.	MODEL NO.	HEAD ANGLE	COMPATIBLE HANDLES	ACETYLENE / H ₂	ALTERNATE* FUEL
1300020	36-2	90°	50-9, 19-6, 19-6A	3690, 3690AC	3690-P

^{*}Propylene or propane-based fuels and natural gas.



MIXERS

HARRIS COMBINATION TORCH MIXERS ARE DESIGNED TO PROVIDE OPTIMUM PERFORMANCE FROM HARRIS WELDING, BRAZING AND HEATING TIPS. HARRIS MIXERS ARE VARIABLE-PRESSURE TYPE MIXERS ALLOWING THE USE OF THE SAME MIXER ON A FULL RANGE OF WELDING OR BRAZING TIPS ELIMINATING ADDITIONAL EXPENSES FOR SEPARATE MIXERS OF EACH TIP SIZE.



GET CONNECTED

Go to www.twitter.com/HarrisProducts

OUICK SELECTION GUIDE









B-15-3

OVERVIEW

Harris mixers are available in either "equal pressure" or "injector styles." Equal pressure injectors are recommended for acetylene-oxygen, but also work well on alternate fuels when low or inconsistent pressure is not an issue. Harris recommends equal pressure mixers when absolute control of the oxy-fuel ration is a must—as in critical brazing applications.

TYPICAL APPLICATIONS

- Metal fabrication
- Shipbuilding
- Maintenance
- Construction

PRO INFO

Visit www.harrisproductsgroup.com for complete details on our entire product line.





THE HARRIS PRODUCTS GROUP Orders: 1.800.733.4043 www.harrisproductsgroup.com

HEAVY DUTY EQUAL PRESSURE MIXER

MODEL SHOWN: E-43



DESCRIPTION

The Model E-43 is an "E" or positive pressure mixer for welding, brazing or light heating. It can be use with all fuel gases. The E-43 is for use with all fuel gases.

DETAILS

Capacity:

Welds to ½"/12.7mm; Heats to 100,000 BTU

Duty: Heavy

Thread size: Mixer to tip tube ²³/₆₄" - 26
Certification: UL® listed

Where Used: Metal fabrication,

maintenance

Featured in Pipeliner® Classic kits



PART NO.	MODEL NO.	COMPATIBLE HANDLE(S)	TIP TUBE MODEL NO.	ACETYLENE BRAZING/WELDING TIPS (SIZES)	ALTERNATE FUEL BRAZING TIPS (SIZES)	ACETYLENE HEATING TIPS (SIZES)	ALTERNATE FUEL HEATING TIPS (SIZES)
9100312		43-2	_	23A90 (0-10)	_	J-63-1 & 2	_
	E-43	43-2	8593	1390 (0-10)	1390-N (2-10)	1390-HA	1390 (B&H)
		18-5*	8593	1390 (0-10)	1390-N (2-10)	_	1390 (B&H)

^{*18-5} handle is recommended for light alternate fuel heating only.

HEAVY DUTY EQUAL PRESSURE MIXER

MODEL SHOWN: V-W



DESCRIPTION

The Model V-W is a "V" Series "E" or positive pressure mixer for welding, brazing or light heating. It is for use with all fuel gases. The V-W is for use with all fuel gases.

DETAILS

Capacity:

Welds to ½"/12.7mm; Heats to 100,000 BTU

Duty: Heavy

Thread size: Mix to tip or

tube 23/64" - 26

Certification: UL® listed
Where Used: Metal fabrication.

maintenance, etc.

Featured in Pipeliner® V-Series

kits





P	ART NO.	MODEL NO.	COMPATIBLE HANDLE(S)*	TIP TUBE MODEL NO.	ACETYLENE BRAZING/WELDING TIPS (SIZES)	ALTERNATE FUEL BRAZING TIPS (SIZES)	ACETYLENE HEATING TIPS (SIZES)	ALTERNATE FUEL HEATING TIPS (SIZES)
0	105214	V-W	V-315C	_	23A90 (0-10)	_	J-63-1 & 2	_
9	9103214		V-315C	8593	1390 (0-10)	1390-N (2-10)	1390-HA	1390 (B&H)

^{*}The V-W is also compatible with Victor® 315C Series handles.

MIXERS

T T L L MODEL 1YR WARRANTY

HIGH FLOW EQUAL PRESSURE MIXER

MODEL SHOWN: **E2-43**

DESCRIPTION

The Model E2-43 is an "E" equal or positive pressure mixer for use with all fuel gases. The E2-43 mixer is recommended for light to medium duty welding, brazing and heating tip applications.

DETAILS

Capacity:

Welds to 1"/25.4mm; Heats to 590,000 BTU

Duty: Light to medium **Thread Size:** Mixer to tip tube $\frac{1}{2}$ " - 25

Certification: UL® listed

Where Used: Metal fabrication,

shipbuilding, etc.



PART NO.	MODEL NO.	COMPATIBLE HANDLE(S)	TIP TUBE MODEL NO.	ACETYLENE BRAZING/WELDING TIPS (SIZES)	ALTERNATE FUEL BRAZING TIPS (SIZES)	ACETYLENE HEATING TIPS (SIZES)	ALTERNATE FUEL HEATING TIPS (SIZES)
		43-2	_	23A90 (13 & 15)	_	J-63 (3 & 4)	-
9100314	E2-43	43-2	T-43	1390 (13)	1390-N (13 & 15)	-	1390 (3H)
		43-2	2393	-	-	-	2290 H&HPM (1-3)

MODEL TYPE

HIGH FLOW EQUAL PRESSURE MIXER

MODEL SHOWN: V-W-2

DESCRIPTION

The Model V-W-2 is V-Series "E" equal or positive pressure mixer for use with all fuel gases. The V-W-2 mixer is recommended for light to medium duty welding, brazing and heating tip applications.

DETAILS

Capacity:

Welds to 1"/25.4mm; Heats to 590,000 BTU

Duty: Heavy

Thread Size: Mixer to tip tube 1/2" - 25

SERIES
The Harris Products Group

Certifications: UL® listed **Where Used:** Metal fabrication,

shipbuilding, etc.



PART NO.	MODEL NO.	COMPATIBLE HANDLE(S)*		ACETYLENE BRAZING/WELDING TIPS (SIZES)	ALTERNATE FUEL BRAZING TIPS (SIZES)	ACETYLENE HEATING TIPS (SIZES)	ALTERNATE FUEL HEATING TIPS (SIZES)
		V-315C	_	23A90 (13 & 15)	_	J-63 (3 & 4)	_
9105217	V-W-2	V-315C	T-43	1390 (13 & 15)	1390-N (13 & 15)	-	1390 (3H)
		V-315C	2393	_	_	_	2290 H&HPM (1-3)

Orders: 1.800.733.4043

THE HARRIS PRODUCTS GROUP www.harrisproductsgroup.com

^{*}The V-W-2 is also compatible with Victor® 315C Series handles.

ST-SI MODEL TYR WARRANTY

HIGH FLOW EQUAL PRESSURE MIXER

MODEL SHOWN: E3-43

DESCRIPTION

The Model E3-43 is an "E" equal or positive pressure mixer for welding, brazing and heating with all fuel gases. The E3-43 mixer can be used to supply Harris largest welding, brazing and heating tips.

DETAILS

Capacity:

Welds to 3/4"/19.0mm; Heats to 1,025,000 BTU

Duty: Heavy

Thread Size: Mixer to tip

tube 1/2" - 25

Certification: UL® listed Where Used: Metal fabrication,

shipbuilding



PART NO.	MODEL NO.	COMPATIBLE HANDLE(S)	TIP TUBE MODEL NO.	ACETYLENE BRAZING/WELDING TIPS (SIZES)	ALTERNATE FUEL BRAZING TIPS (SIZES)	ACETYLENE HEATING TIPS (SIZES)	ALTERNATE FUEL HEATING TIPS (SIZES)
	E3-43/	43-2	_	23A90 (13 & 15)	-	J-63-4 J-43-5	-
0400046		43-2	T-43	1390 (13 & 15)	1390-N (13-80)	_	1390 (3H)
9100316	(F-43)	43-2	2393	-	-	_	2290 (1 thru 5 H&HPM)
		18-5*	T-43	23A90 (13 & 15)	_	_	-
		18-5*	T-43	1390 (13 & 15)	1390-N (13-80)	-	1390 (3H)

^{*18-5} handle is recommended for light alternate fuel heating only.

MODEL TYR WARRANTY

HIGH FLOW EQUAL PRESSURE MIXER

DESCRIPTION

The Model V-W-3 is a V-Series "E" equal or positive pressure mixer for welding, brazing or heating with all fuel gases. The V-W-3 mixer can be used with Harris largest welding, brazing and heating tips.

DETAILS

Capacity:

Welds to 3/4"/19.0mm Heats to 1,025,000 BTU

Duty: Heavy

Thread Size: Mixer to tip tube 1/2" - 25

Certification: UL[®] listed **Where Used:** Metal fabrication,

shipbuilding

Orders: 1.800.733.4043



MODEL SHOWN:

V-W-3



PART NO.	MODEL NO.	COMPATIBLE HANDLE(S)*	TIP TUBE MODEL NO.	ACETYLENE BRAZING/WELDING TIPS (SIZES)	ALTERNATE FUEL BRAZING TIPS (SIZES)	ACETYLENE HEATING TIPS (SIZES)	ALTERNATE FUEL HEATING TIPS (SIZES)
9105220	V-W-3	V-315C	_	23A90 (13 & 15)	-	J-63-4 J-43-5	-
		V-315C	T-43	1390 (13 & 15)	1390-N (13-80)	-	1390 (3H)
		V-315C	2393	_	_	_	2290 (1 thru 5 H&HPM)

^{*}The V-W-3 is also compatible with Victor® 315C Series handles.



85

N-25-A

HIGH FLOW ALTERNATE FUEL INJECTOR MIXER

MODEL SHOWN: B-43-N

DESCRIPTION

The Model B-43-N is an "F" injector or low pressure mixer for brazing and heating, providing maximum performance from alternate fuels.* The B-43-N is for medium to heavy heating and brazing with alternate fuels only.

DETAILS

Capacity:

Heats to 590,000 BTU **Duty:** Medium to heavy **Thread size:** Mixer to

tip tube 1/2" - 25

Certification: UL® listed

Where Used: Metal fabrication,

ship building, etc.



PART NO.	MODEL NO.	COMPATIBLE HANDLE(S)	TIP TUBE MODEL NO.	ALTERNATE FUEL BRAZING TIPS (SIZES)	ALTERNATE FUEL HEATING TIPS (SIZES)
9100306	B-43-N	43-2, 18-5	T-43	1390-20N, 30N & 80N	
		43-2	2393-1 thru 5	-	2290 (1 thru 3, H & HPM)

 $^{^{\}star}$ Propylene or propane-based fuels and natural gas. NOT FOR USE WITH ACETYLENE.



MEDIUM DUTY EQUAL PRESSURE MIXER

MODEL SHOWN: **D-85**

DESCRIPTION

The Model D-85 is an "E" equal or positive pressure mixer for welding, brazing and heating with all fuel gases.

DETAILS

Capacity:

Welds to ½"/12.7mm; Heats to 100,000 BTU

Duty: Medium

Thread size: Mixer to tip tube $^{23}/_{64}$ " - 26

Certification: UL® listed

Where Used: Metal fabrication,

maintenance, etc.

Featured in Steelworker ® , Expert ® and Port-A-Torch ® Classic kits



PART NO.	MODEL NO.	COMPATIBLE HANDLE(S)	TIP TUBE MODEL NO.		ALTERNATE FUEL BRAZING TIPS (SIZES)	ACETYLENE HEATING TIPS (SIZES)	ALTERNATE FUEL HEATING TIPS (SIZES)
9100614	D-85	85	_	23A90 (0-10)	_	J-16 (1 & 2)	-
		85	8593	1390 (0-10)	1390-N (2-10)	-	1390 (B&H)



DESCRIPTION

The Model V-W-1 is a V-Series "E" equal or positive pressure mixer for welding, brazing and heating with all fuel gases.

DETAILS

Capacity:

Welds to 1/2"/12.7mm Heats to 100,000 BTU

Duty: Medium

Thread size: Mixer to tip or

tube 23/64" - 26

Where Used: Metal fabrication,

maintenance, etc.

Featured in Steelworker ®, Expert ® and Port-A-Torch®

V-Series kits





	PART NO.	MODEL NO.	COMPATIBLE HANDLE(S)*	TIP TUBE MODEL NO.	ACETYLENE BRAZING/WELDING TIPS (SIZES)	ALTERNATE FUEL BRAZING TIPS (SIZES)	ACETYLENE HEATING TIPS (SIZES)	ALTERNATE FUEL HEATING TIPS (SIZES)
0105010	0105212	V-W-1	V-100C	_	23A90 (0-10)	_	J-63 (1 or 2)	_
	9105213		V-100C	8593	1390 (0-10)	1390-N (2-10)	-	1390 (B&H)

^{*}The V-W-1 is also compatible with Victor® 100C handles.



MEDIUM DUTY EQUAL PRESSURE MIXER

MODEL SHOWN: H-16-E

DESCRIPTION

The Model H-16-E is an "E" equal or positive pressure mixer for welding, brazing or heating and is for use with all fuel gas.

DETAILS

Capacity:

Welds to 1/2"/12.7mm Heats to 100,000 BTU

Duty: Medium

Thread size: Mixer to tip or tip

tube 5/16" - 27

Certification: UL® listed Where Used: Metal art, maintenance, production brazing



PART NO.	MODEL NO.	COMPATIBLE HANDLE(S)	TIP TUBE MODEL NO.	ACETYLENE BRAZING/WELDING TIPS (SIZES)	ALTERNATE FUEL BRAZING TIPS (SIZES)	ACETYLENE HEATING TIPS (SIZES)	ALTERNATE FUEL HEATING TIPS (SIZES)
	H-16-E	50-9	_	5090 (0-10)	_	J-16 (1&2)	_
		50-9	D-50-C (All Sizes)	1390 (0-10)	_	1390-HA	-
9100096		50-10	D-50-C (All Sizes)	_	1390-N (2-10)	-	1390 (B&H)
3100030	H-10-E	19-6 & 6A	TH-50-2 & 2XL	8490 (2, 4, 6 & 8)	8490-N (4-8)	8490-6-65	8490-6-65
		19-6 & 6A	D-50-C & CXL	1390 (0-10)	1390-N (2-10)	1390-HA	1390 (B&H)
		19-6 & 6A	-	5090 (0-10)	_	J-16 (1&2)	-

Orders: 1.800.733.4043



MIXERS

MEDIUM DUTY EQUAL PRESSURE MIXER

MODEL SHOWN: H-16-2E

ЦС-9 ГТ МОДЕL 1YR

DESCRIPTION

The Model H-16-2E is an "E" equal or positive pressure mixer for welding, brazing or heating with all fuel gas.

DETAILS

Capacity:

Welds to ½"/12.7mm Heats to 100,000 BTU **Duty:** Medium to heavy

Thread size: Mixer to tip or

tip tube 23/64" - 26

Certification: UL® listed

Where Used: Metal art, maintenance,

production brazing



PART NO.	MODEL NO.	COMPATIBLE HANDLE(S)	TIP TUBE MODEL NO.	ACETYLENE BRAZING/WELDING TIPS (SIZES)	ALTERNATE FUEL BRAZING TIPS (SIZES)	ACETYLENE HEATING TIPS (SIZES)	ALTERNATE FUEL HEATING TIP (SIZES)
		50-9	_	23A90 (0-10)	_	J-63 (1&2)	_
9100787	H-16-2E	50-10	8593	_	1390-N (2-10)	1390-HA	1390 (B&H)
9100707	N-10-2E	19-6 & 6A	8593	1390 (2, 4, 6 & 8)	1390-N (2-10)	1390-HA	1390 (B&H)
		19-6 & 6A	_	23A90 (0-10)	_	J-63 (1&2)	_

S-9 L MODEL 1YR WARRAUTY

MEDIUM DUTY ALTERNATE FUEL INJECTOR MIXER

MODEL SHOWN: H-16-S

DESCRIPTION

The Model H-16-S is an "F" injector or low pressure mixer for brazing and heating with alternate fuels.*

DETAILS

Capacity:

Heats to 100,000 BTU

Duty: Medium

Thread size: Mixer to tip

tube 5/16" - 27

Certification: UL® listed

Where Used: Metal art, maintenance,

Orders: 1.800.733.4043

production brazing, etc.



PART NO.	MODEL NO.	COMPATIBLE HANDLE(S)	TIP TUBE MODEL NO.	ACETYLENE BRAZING/WELDING TIPS (SIZES)	ALTERNATE FUEL BRAZING TIPS (SIZES)	ACETYLENE HEATING TIPS (SIZES)	ALTERNATE FUEL HEATING TIPS (SIZES)
	H-16-S	50-9	D-50-C (All Sizes)	_	1390-N (2-10)	_	1390 (B&H)
9100100		50-10	D-50-C (All Sizes)	-	1390 (2-10)	-	1390 (B&H)
9100100		19-6 & 6A	TH-50-2 & 2XL	-	8490-N (4-8)	-	8490-6-65
		19-6 & 6A	D-50-C & CXL	-	1390-N (2-10)	-	1390 (B&H)

^{*}Propylene or propane-based fuels and natural gas. NOT FOR USE WITH ACETYLENE.



MODEL

1YR

LIGHT DUTY EQUAL PRESSURE MIXER

MODEL SHOWN: B-15-3

DESCRIPTION

The Model B-15-3 is an "E" equal or positive pressure mixer for welding, brazing and heating with all fuel gases.

Where Used: Metal art,

maintenance, production brazing

DETAILS

Capacity:

Welds to 1/2"/12.7mm Heats to 60,000 BTU

Duty: Light

Thread size: Mixer to tip or

tube - 5/16" - 27



PART NO.	MODEL NO.	COMPATIBLE HANDLE(S)	TIP TUBE MODEL NO.	ACETYLENE BRAZING/WELDING TIPS (SIZES)	ALTERNATE FUEL BRAZING TIPS (SIZES)	ACETYLENE HEATING TIPS (SIZES)	ALTERNATE FUEL HEATING TIPS (SIZES)
	B-15-3	15-5	_	5090 (0-10)	-	_	_
9100070		15-5	D-50-C (All Sizes)	1390 (0-10)	1390-N (2-10)	1390 (HA)	1390-(B&H)
		15-5	TH-50-2 & 2XL	8490 (2, 4, 6 & 8)	8490-N (4-8)	8490-6-65	8490-6-65

LIGHT DUTY ALTERNATE FUEL INJECTOR MIXER

MODEL SHOWN: B-15-3S

DESCRIPTION

The Model B-15-3S is an "F" injector or low-pressure mixer for brazing and heating, providing maximum performance with alternate fuels.* Primarily for using 8493-N tip tube and 8490-N tips.

DETAILS

Capacity: Heats to 30,000 BTU

Duty: Light

Thread size: Mixer to tip or

tip tube 1/4" - 32

Where Used: Metal art,

maintenance, production brazing



PART NO.		COMPATIBLE HANDLE(S)				ACETYLENE HEATING TIPS (SIZES)	ALTERNATE FUEL HEATING TIPS (SIZES)
9100072	B-15-3S	15-5	8493-N	NA	8490-N (4-8)	NA	8490-(6-65)

Orders: 1.800.733.4043



MIXERS

89

^{*}Propylene or propane-based fuels and natural gas. NOT FOR USE WITH ACETYLENE.

MODEL 1VR WARRANT

DESCRIPTION

The Model B-15-3F is an "F" injector or low-pressure mixer primarily for brazing and or heating with alternate fuel gases.

DETAILS

Capacity: Heats to 100,000 BTU

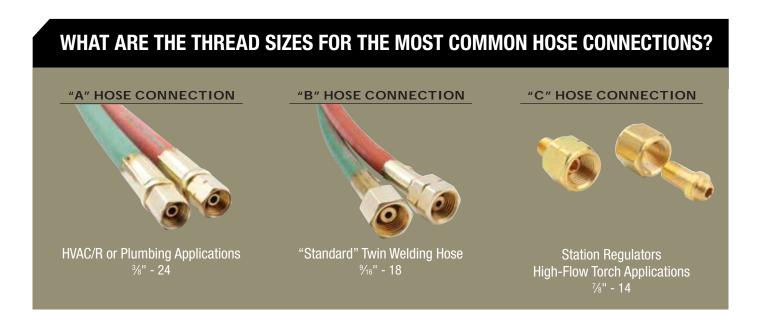
Duty: Light to Medium **Thread size:** Mixer to tip or tip tube 5/16" - 27

Where Used: Metal art, maintenance, production brazing



PART NO.	MODEL NO.	COMPATIBLE HANDLE(S)	TIP TUBE MODEL NO.	ACETYLENE BRAZING/WELDING TIPS (SIZES)	ALTERNATE FUEL BRAZING TIPS (SIZES)	ACETYLENE HEATING TIPS (SIZES)	ALTERNATE FUEL HEATING TIPS (SIZES)
9105207	B-15-3F	15-5	D-50-C (All Sizes) TH-50-2 (All Sizes) 8493B	- - -	1390-N (2-10) 8490-N (4-8) 8490-N	- - -	1390-(B+H) 8490-(6-65) 8490-6-65

^{*}Propylene or propane-based fuels and natural gas. NOT FOR USE WITH ACETYLENE.





CHANGING TO ALTERNATE FUELS

Use an injector style torch to maximize your performance with alternate fuel



There are tips designed for the alternate fuel of your choice



A Harris Model 25GX-50-510P is a great option



Grade "T" hose should always be used with all alternate fuels



View an alternate fuel equipment video at www.HarrisProductsGroup.com

/ WARNING

MIXING DIFFERENT FUEL GASES CAN CAUSE FIRE OR EXPLOSION.

- Do not change over equipment used with acetylene, like the regulator, tip or hose, to a different fuel gas.
 Be sure your equipment is rated for the fuel gas you plan to use and, if not, replace it with the proper equipment.
 Read and follow the Harris Equipment Operation Safety Guidelines available at http://www.harrisproductsgroup.com/and Compressed Gas Association (CGA) Safety Bulletin SB-8 available at http://www.cganet.com/

HAND CUTTING TORCHES

HARRIS CUTTING TORCHES FEATURE BRAZED CONNECTIONS FOR STRENGTH AND DURABILITY. ALL FEATURED TORCHES ARE AVAILABLE FOR USE WITH ALL FUEL GASES AND ARE AVAILABLE WITH CUTTING CAPACITIES OF UP TO 50".



GET CONNECTED

Go to www.youtube.com/harrisproductsgroup

OUICK SELECTION GUIDE



LOOKING FOR AN EXTENDED LENGTH TORCH OR A HIGH CUTTING CAPACITY TORCH?

CALL CUSTOMER SERVICE AND REQUEST OUR HEAVY INDUSTRIES CATALOG P/N 9502736





TURN TO THE PROS – TURN TO HARRIS.

To learn more about the most complete line of industrial grade tools in the world, visit us online.

www.harrisproductsgroup.com



OVERVIEW

Harris specializes in straight cutting torches that use readily available, low cost and safe alternate fuels. Harris pioneered and perfected the low-pressure injector mixer that maximizes performance when using alternate fuels.

TYPICALAPPLICATIONS

- Metal fabrication
- Shipbuilding
- Maintenance
- Construction

PRO INFO

Visit www.harrisproductsgroup.com for complete details on our entire product line.





MEDIUM DUTY CUTTING TORCH FOR USE WITH ALL FUEL GASES

MODEL SHOWN: 42-4E

MODEL 1YR WARRANTY

DESCRIPTION

The Model 42-4E is a medium duty straight cutting torch designed to use all fuel gases. The 42-4E is lightweight, has a solid forged head, brazed triangular tubes and a solid forged brass cutting lever.



DETAILS

Capacity: 6"/152.4mm

Duty: Medium

Mixer Type: Equal or positive

pressure

Lengths: 17" and 20"

Certifications: UL® listed

Where Used: Fabrication,

maintenance

Related Items: Flashback arrestors

P/N: 4302202

Equipped with: FlashGuard®

check valves

PART NO.	MODEL NO.	HEAD ANGLE	LENGTH	WEIGHT	TIP STYLES	
1001204	42-4E	90°	17" / 431.8 mm	2.4 lbs. / 1.1 kg.	6290, 6290AC,	
1001218	42-4EL-20	90°	20" / 508.0 mm	2.5 lbs. / 1.2 kg.	6290S, 6290NX, 6290NXP, 6290NFF	

42-4F

MEDIUM DUTY CUTTING FOR USE WITH ALTERNATE FUELS*

MODEL SHOWN: 42-4FL

DESCRIPTION

The Model 42-4F is a medium duty straight cutting torch designed to provide maximum performance using low-cost alternate fuel gases.* Our special "F" injector can produces the hottest flame possible at the lowest gas pressures (4 oz.-2 lbs.), making it the safest, most efficient design in the industry.

DETAILS

Capacity: 6"152.4mm

Duty: Medium

Mixer Type: Injector

Lengths: 17" and 20"

Certifications: UL® listed

Where Used: Fabrication,

maintenance

Related Items: Flashback Arrestors

P/N: 4302202

Equipped with: FlashGuard® check

valves

PART NO.	MODEL NO.	HEAD ANGLE	LENGTH	WEIGHT	TIP STYLES
1001210	42-4F	90°	17" / 431.8 mm	2.4 lbs. / 1.1 kg.	
1001212	42-4AF	70°	17" / 431.8 mm	2.4 lbs. / 1.1 kg.	6290 NX 6290 NXP
1001214	42-4FL	90°	20" / 508 mm	2.5 lbs. / 1.2 kg.	6290 NFF
1001216	42-4AFL	70°	20" / 508 mm	2.5 lbs. / 1.2 kg.	0200 1111

NOT FOR USE WITH ACETYLENE *Propane or propylene-based fuel gases and natural gas.



MEDIUM DUTY CUTTING TORCH FOR ACETYLENE FUEL

MODEL SHOWN: 980E



DESCRIPTION

The 980E is a medium duty straight cutting torch designed to be used with acetylene. The 980E features a unique patented head mixing system and a top rear cutting lever with locking clip. It's ease-on cutting valve allows for easy piercing and its solid forged head provides years of reliable performance.

DETAILS

Capacity: 8"/ 203 mm Mixer Type: Equal Pressure

Duty: Medium

Where Used: Fabrication, maintenance, construction

Related Items: Flashback arrestors Equipped with: Flash Guard® check values **Mixer Replacement Kit: 9100813**



			DESCRIPTION		
PART #	MODEL #	HEAD	LENGTH	WEIGHT	TIP STYLES
1001981	980E	90°	19" / 482 mm	2.6 lbs. / 1.11kg.	6290, 6290AC, 6290S

MEDIUM DUTY CUTTING TORCH FOR ALTERNATE FUELS

MODEL SHOWN: 980F



DESCRIPTION

The 980F is a medium duty straight cutting torch designed to be used with alternate fuel gases. The 980F features a unique patented head mixing system and a top rear cutting lever with locking clip. It's ease-on cutting valve allows for smooth, easy piercing and its solid forged head provides years of reliable performance.

DETAILS

Capacity: 8"/200mm

Mixer Type: Semi-Injector

Duty: Medium

Where Used: Fabrication, maintenance, construction

Related Items: Flashback arrestors Equipped with: Flash Guard® check values **Mixer Replacement Kit: 9100812**

			DESCRIPTION		
PART #	MODEL#	HEAD	LENGTH	WEIGHT	TIP STYLES
1001983	980F	90°	19" / 480mm	2.6 lbs. / 1.11kg.	6290-NX, NXP, NFF



"V" SERIES HAND CUTTING TORCH FOR USE WITH ALL FUEL GASES

MODEL SHOWN: V2422HV

DESCRIPTION

The Model V242 is a Victor® compatible medium duty straight cutting torch designed for use with all fuel gases. The V242 features stainless steel cutting lever, ease on cutting valve and triangular tube design.



DETAILS

Capacity: 6"/152.4 mm

Duty: Medium

Mixer Type: Equal pressure Lengths: 18" and 21" Certification: UL® listed Where Used: Fabrication,

maintenance

Related Items: Flashback arrestor

P/N: 4302202

Cutting Tip Style: Victor® Equipped with: FlashGuard®

check valves

			DESCRIPTION		
PART NO.	MODEL NO.	HEAD	LENGTH	WEIGHT	TIP STYLES
1004618	V2422HV	90°	18" / 457.2 mm	3.0 lbs. / 1.36 kg.	<u> </u>
1004639	V2422AHV	70°	18" / 457.2 mm	3.0 lbs. / 1.36 kg.	V1-101, V1-101AC,
1004603	V2422L	90°	21" / 533.4 mm	3.2 lbs./ 1.45 kg.	1-GPN, 1-GPP
1004637	V2422AL	70°	21" / 533.4 mm	3.2 lbs./ 1.45 kg.	

MODEL TYR WARRANTY

VICTOR® COMPATIBLE CUTTING TORCH FOR USE WITH ALL FUEL GASES

MODEL SHOWN: V42-4EL

DESCRIPTION

The Model V42-4E is a medium duty, Victor® compatible straight cutting torch designed to use all fuel gases. The 42-4E has a solid forged head, brazed triangular tubes and a flip up solid forged brass cutting lever. Also features visible, easily replaceable, external FlashGuard® flashback arrestors.



DETAILS

Capacity: 6"/152.4mm

Duty: Medium

Mixer Type: Equal or positive pressure

Lengths: 20"

Where Used: Fabrication, maintenance, etc.

Related Items: FlashGuard® check valves

Cutting Tip Style: Victor®

Equipped with:

Orders: 1.800.733.4043

Flashback arrestors P/N: 4302202

					TIP	STYLES
PART NO.	MODEL NO.	HEAD ANGLE	LENGTH	WEIGHT	ACETYLENE	ALT. FUELS
1001263	V42-4 EL	90°	20" / 508.0 mm	2.5 lbs. / 1.13 kg.	V-101	1-GPN
					V-101AC	GPP

Victor® Is a registered trademark of ESAB.

MODEL

HEAVY DUTY CUTTING TORCH FOR USE WITH ALL FUEL GASES

MODEL SHOWN: 62-5E

DESCRIPTION

The Model 62-5E is a heavy duty straight cutting torch designed to use any fuel gas. The 62 is an industry standard that is less expensive to own and operate, and is safer to use. Its triangular tube design and brazed connections offer strength, safety and a long service life.



DETAILS

Capacity: 12"/304.8mm

Duty: Heavy

Mixer Type: Equal pressure Lengths: 18", 21", 36"* Certifications: UL® listed

Where Used: Fabrication, demolition, etc.

Cutting Tip Style: Harris 6290 Related Items: Flashback arrestors

P/N: 4302202, 9302202 **Equipped with:** FlashGuard® check valves

Featured in Harris Classic and HardHat™

Cutter Pac®

PART NO.	MODEL NO.	HEAD ANGLE	LENGTH*	WEIGHT	**TIP STYLES
1003350	62-5AE	70°	18" / 457.2 mm	3 lbs. / 1.3 kg.	
1003430	62-5E	90°	18" / 457.2 mm	3 lbs. / 1.3 kg.	6290
1003464	62-5AEL	70°	21" / 533.4 mm	3.1 lbs. / 1.4 kg.	6290 AC
1003440	62-5EL	90°	21" / 533.4 mm	3.1 lbs. / 1.4 kg.	6290 NX 6290 NXP
1003351	62-5AEL	70°	36" / 914.4 mm	4.5 lbs. / 2.1 kg.	6290 NFF
1003441	62-5EL	90°	36" / 914.4 mm	4.5 lbs. / 2.1 kg.	Acetylene Specialty Tips
1003365	62-5EL	90°	48"/ 1219.2 mm	4.8 lbs. / 2.2 kg.	

^{*}Also available in other lengths as a special.
**All tips fit all torches

HEAD ANGLES







70° Head

90° Head

180° Head

Orders: 1.800.733.4043

ACCESSORIES



70°/90°Skid P/N: QC1HZSTK2



180° Slitting Skid P/N: QC1HZSTK5



Torch Type Flashback Arrestors P/N: 4302202 - (Sold in pairs only) See P. 159



LICONO DEL TYR WARRANTY

DESCRIPTION

The 62-5F is a heavy-duty straight cutting torch designed to give maximum performance using low-cost alternate fuel gases.* Our special "F" injector can produce the hottest flame possible at the lowest gas pressures, making it the safest, most efficient design in the industry.

st efficient design in the modsity.

DETAILS

Capacity: 12"/304.8mm

Duty: Heavy

Mixer Type: Injector Lengths: 18", 21", 27",

36" & 48"**

Certifications: UL® listed **Where Used:** Fabrication, shipbuilding, maintenance

Related Items:

Flashback arrestor P/N: 4302202

Slitting skid P/N: QC1HZSTK5 70°/90° Skid P/N: QC1HZSTK2

Equipped with:

FlashGuard® check valves

Featured in Classic and HardHat™

Cutter Pac ®

PART NO.	MODEL NO.	HEAD ANGLE	LENGTH**	WEIGHT	TIP STYLES
1003360	62-5AF	70°	18" / 457.2 mm	3 lbs. / 1.3 kg.	
1003450	62-5F	90°	18" / 457.2 mm	3 lbs. / 1.3 kg.	
1003460	62-5BF	180°	18" / 457.2 mm	3 lbs. / 1.3 kg.	
1003370	62-5AFL	70°	21" / 533.4 mm	3.1 lbs. / 1.4 kg.	6290 NX
1003470	62-5FL	90°	21" / 533.4 mm	3.1 lbs. / 1.4 kg.	6290 NXP
1003400	62-5AFL	70°	36" / 914.4 mm	3.8 lbs. / 1.7 kg.	6290 NFF
1003480	62-5FL	90°	36" / 914.4 mm	3.8 lbs. / 1.7 kg.	Alternate Fuel
1003426	62-5BFL	180°	36" / 914.4 mm	3.8 lbs. / 1.7 kg.	Specialty Tips
1003411	62-5AFL	70°	48" / 1219.2 mm	4.4 lbs. / 1.9 kg.	
1003481	62-5FL	90°	48" / 1219.2 mm	4.4 lbs. / 1.9 kg.	
1003421	62-5BFL	180°	48" / 1219.2 mm	4.4 lbs. / 1.9 kg.	

NOT FOR USE WITH ACETYLENE.

HEAD ANGLES







90° Head



180° Head

ACCESSORIES



70°/90°Skid P/N: QC1HZSTK2



180° Slitting Skid P/N: QC1HZSTK5



Torch Type Flashback Arrestors P/N: 4302202 - (Sold in pairs only) See P. 159



^{*}Propane or Propylene based fuels and natural gas
**Available in other lengths as a "special order."

DESCRIPTION

The V-62-5F is a Victore compatible heavy-duty straight cutting torch designed to give maximum performance using low-cost alternate fuel gases.* Our special "F" injector can produce the hottest flame possible at the lowest gas pressures, making it the safest and most efficient design in the industry. All the features of the classic Harris 62-5F Torch but compatible with Victor® style cutting tips.

DETAILS

Capacity: 12"/305 mm

Duty: Heavy

Mixer Type: Injector Lengths: 21" & 36" ** Certifications: UL® listed

Where Used: Fabrication. shipbuilding, maintenance

Related Items:

Flashback arrestor P/N: 4302202

Slitting skid P/N: QC1HZSTK5 70°/90° Skid P/N: QC1HZSTK2

Equipped with:

FlashGuard® check valves

PART NO.	MODEL NO.	HEAD ANGLE	LENGTH*	WEIGHT	TIP STYLES
1003261	V-62-5FL	90°/VICTOR® STYLE	21" / 533.4 mm	3.7 lbs. / 1.7 kg.	
1003266	V-62-5AFL	70°/VICTOR® STYLE	21" / 533.4 mm	3.4 lbs. / 1.6 kg.	1-GPP, 1-GPN (000 THRU 6)
1003287	V-62-5AFL	70°/VICTOR® STYLE	36" / 914.4 mm	4.5 lbs. / 2.0 kg.	innu uj
1003274	V-62-5FL	90°/VICTOR® STYLE	36" / 914.4 mm	4.5 lbs. / 2.0 kg.	

NOT FOR USE WITH ACETYLENE.

HEAD ANGLES







90° Head

ACCESSORIES



70°/90°Skid P/N: QC1HZSTK2



180° Slitting Skid P/N: QC1HZSTK5



Torch Type Flashback Arrestors P/N: 4302202 - (Sold in pairs only)

See P. 159

^{*}Propane or Propylene based fuels and natural gas
**Available in other lengths as a "special order."



DESCRIPTION

Model 62-5SSAFL is an extra capacity (14") heavy duty straight cutting torch with full-length handle for added strength and operator comfort. Features solid forged head, triangular tube design and brazed connections and is equipped with FlashGuard® check valves. * SPECIAL ORDER ONLY



DETAILS

Capacity: 14"/355.6mm Mixer Type: Injector Duty: Extra heavy Lengths: 36" and 48"* Certifications: UL® listed Where Used: Demolition, Steel Mills

Related Items: 70°/90° Skid, tube guard,

180° Slitting skid

Equipped with: FlashGuard® check valves



			DESCRIPTION			
PART NO.	MODEL NO.	HEAD	LENGTH**	WEIGHT	TIP STYLES	
QC1003550	62-5SSAFL-36K	70°	36" / 914.4mm	3 lbs. / 1.3607 kg.	— 6290 NX	
QC1003554	62-5SSFL-36	90°	36" / 914.4mm	3 lbs. / 1.3607 kg.	6290 NFF	
QC1003553	62-5SSBFL-36	180°	36" / 914.4mm	3 lbs. / 1.3607 kg.	6290 NXP	
QC1003551	62-5SSAFL-48	70°	48" / 1219.2mm	4.8 lbs. / 2.1772 kg.	Alternate Fuel	
QC1003555	62-5SSFL-48	90°	48" / 1219.2mm	4.8 lbs. / 2.1772 kg.	Specialty Tips	
QC1003552	62-5SSBFL-48	180°	48" / 1219.2mm	4.8 lbs. / 2.1772 kg.	— 6290-NH	

^{*}Also available as a special in other lengths.

HEAD ANGLES



70° Head



90° Head



180° Head

ACCESSORIES



70°/90°Skid P/N: QC1HZSTK2



Tube Guard P/N: QC1WHP625031P



180° Slitting Skid P/N: QC1HZSTK5

^{**}Propane or Propylene based fuels and natural gas. Not for use with acetylene.

HIGH CAPACITY CUTTING FOR USE WITH ALTERNATE FUELS

MODEL SHOWN: 136 - 2L-36"



DESCRIPTION

The Model 136 is a very high capacity (36") designed cutting torch for use with alternate fuels. The 136 features brazed triangular SS tubes, SS head and an internal tip nut for long service life under the most abusive working conditions.

Special order only.

DETAILS

Capacity: 36"/914.4mm

Mixer Type: Equal pressure

Duty: High capacity (extra heavy duty) Lengths: To 12'

Where Used: Demolition,

foundries, etc.



Related Items:

75°/90° Skid (special order torch with welded bracket required)

P/N: QC1HZSTK1 180° Slitting skid P/N:

QC1HZSTK6

			DESCRIPTION			
PART NO.	MODEL NO.	HEAD	LENGTH*	WEIGHT	TIP STYLES	
QC1362A21	136-2A-21"	75°	21" / 533.4mm	3.8 lbs. / 1.7236 kg.	136 & 140	
QC136221	136-2-21"	90°	21"/ 533.4mm	3.8 lbs. / 1.7236 kg.	136 & 140	
QC1362B21	136-2B-21"	180°	21"/ 533.4mm	3.8 lbs. / 1.7236 kg.	136 & 140	
QC1362A36	136-2A-36"	75°	36"/ 914.4mm	4 lbs. / 1.8143 kg.	136 & 140	
QC136236	136-2L-36"	90°	36"/ 914.4mm	4 lbs. / 1.8143 kg.	136 & 140	
QC1362B36	136-2BL-36"	180°	36"/ 914.4mm	4 lbs. / 1.8143 kg.	136 & 140	
QC1362A48	136-2AL-48"	75°	48"/ 1219.2mm	4.65 lbs. / 2.1092 kg.	136 & 140	
QC136248	136-2L-48"	90°	48"/ 1219.2mm	4.65 lbs. / 2.1092 kg.	136 & 140	
QC1362B48	136-2BL-48"	180°	48"/ 1219.2mm	4.65 lbs. / 2.1092 kg.	136 & 140	

^{*}Propane or Propylene based fuels and natural gas

TIPS



MODEL SHOWN: 136 (See P. 117)

ACCESSORIES



75°/90° Skid P/N: QC1HZSTK1 (Only for Model 136 Torches with special order welded on brackets.) (Special order only.)



180° Slitting Skid P/N: QC1HZSTK6 (For 180° heads only)



^{**}Requires 3/8" hose for proper gas flow. Not for use with acetylene.

MACHINE CUTTING TORCHES

NOBODY IN THE INDUSTRY KNOWS MORE ABOUT OXY-FUEL MACHINE CUTTING THAN HARRIS. WHETHER YOU ARE SHAPE CUTTING, STRIP CUTTING, OR BEVELING, HARRIS MACHINES TORCHES ALLOW YOU TO DO IT BETTER, FASTER, AND MORE ECONOMICALLY.



GET CONNECTED

Go to twitter.com/HarrisProducts

QUICK SELECTION GUIDE







www.harrisproductsgroup.com



THE HARRIS PRODUCTS GROUP www.harrisproductsgroup.com

MODEL 98 MACHINE TORCHES

Harris machine cutting torches are designed to handle all types of machine cutting applications. Rugged and dependable, these torches provide up to 15" cutting capacity. The Model 98 torches are available in two-hose and three-hose design for all fuel gases.

MODEL 98 FEATURES

- Solid head for maximum strength
- Standard 1¾" diameter barrel
- Use with 6290 high speed machine cutting tips
- Equipped with Flash Guard® check valves
- Rack supplied is 32 pitch (10.12 teeth/in.)





98-6TAFR-32 THREE-HOSE TORCHES

- · Quick opening cutting oxygen valve for immediate full flow
- · Separate preheat and cutting oxygen valves for high and low preheat control
- . Cutting capacity to 15"
- 98-6 torches supplied with check valves on preheat oxygen and preheat fuel



98-3TFR-32 THREE-HOSE **TORCHES**

- . Three-hose valveless design for pipe beveling, multiple beveling and similar applications
- . Cutting capacity to 15"

98-6FR-32 TWO-HOSE TORCHES

- . Cutting capacity to 8"
- 98-6 torches supplied with check valves on preheat oxygen and preheat fuel



BV-98-2 Beveling Head P/N: 1200124

Increases speed of quality bevel cuts. Preheat tip swivels for either left or right travel. Equipped with 1390-3H heating tip. Use with natural gas or propane 6290 tips (not included).



S-98-C Adjustable Tip Adapter P/N: 1200080

Adjust tip to any angle without moving the torch. Use with any 6290 tips (not included).



Model TH-98 **Adjustable Twin Tip** Holder P/N: 1200090

For making two cuts simultaneously with one torch. Adjust from 11/2" to 12" width. Use with any 6290 tips (not included).





ALTERNATE FUEL MACHINE CUTTING TORCH

MODEL SHOWN: 98-6TAFR-32

DESCRIPTION

The Model 98-6F machine cutting torch features a "F" or low pressure type injector mixer for maximum performance using alternate fuels. Model 98 three-hose machine cutting torches have a cutting capacity of 15". Two-hose 98-6 torches have a barrel diameter of 13/8" with a 32 pitch, 10.12 TPI rack that will fit any industry standard torch holder. Model 98 10" barrel torches have a cutting lever and 18" barrel torches have a separate valve knob to actuate the cutting oxygen. The 98-6F is also available in a three-hose valveless design for pipe beveling and multiple torch beveling.

DETAILS

Capacity: 2 hose - 8", 3 hose - 15"

Mixer Type: "F" or low pressure injector

Duty: Heavy

Length: 10", 18" and 51/2" Certifications: UL® listed

Where used: Straight and contour

machine cutting Related items:

BV-98-2 P/N: 1200124 S-98-C P/N: 1200080 TH-98 P/N: 1200090



						RECOMMENDED TIP STYLES	
PART NO.	MODEL NO.	STYLE	CUTTING VALVE TYPE	BARREL LENGTH	WEIGHT (LBS.)	ACETYLENE-H ₂	ALTERNATE FUELS*
1101455	98-6FR-32	2 Hose	Lever	10"	3.3	_	6290 VVC
1101465	98-6TFR-32	3 Hose	Knob	10"	3.3	_	6290 VVCU
1101475	98-6TAFR-32	3 Hose	Knob	18"	4.2		6290 VVCP
1100231	98-3TFR-32	3 Hose	None	5½"	2.2		66290 VVCM

^{*}Propylene or propane-based fuels and natural gas. NOT FOR USE WITH ACETYLENE.



ACETYLENE MACHINE CUTTING TORCH

MODEL SHOWN-98-6ER-32

DESCRIPTION

The Harris Model 98-6E machine cutting torch features an "E" or positive equal pressure mixer for all fuel gases. Harris Model 98-6 three hose cutting torches have a cutting capacity of 15" and two hose torches cut to 8". All machine torches have a barrel diameter of 1%" and 32 pitch, 10,12 TPI rack that will fit any industry standard torch holder. Model 98 10" barrel torches have a cutting lever and 18" barrel torches have a separate valve knob to actuate the cutting oxygen.

DETAILS

Capacity: 2 hose - to 8";

3 hose - to 15"

Mixer Type: "E" or positive pressure

Duty: Heavy Length: 10"-18" Certifications: UL® listed

Where used: Straight and contour cutting

Related items:

S-98-C - P/N: 1200080 TH-98 - P/N: 1200090



						RECOMMENDED TIP STYLES	
PART NO.	MODEL NO.	STYLE	CUTTING VALVE TYPE	BARREL LENGTH	WEIGHT (LBS.)	ACETYLENE-H ₂	ALTERNATE FUELS*
1101425	98-6ER-32	2 Hose	Lever	10"	3.3	6290	6290 VVC
1101435	98-6TER-32	3 Hose	Knob	10"	3.3	6290AC	6290 VVCM
1101445	98-6TAER-32	3 Hose	Knob	18"	4.2	6290S	6290 VVCP
							6290 VVCU



^{*}Recommended for Acetylene.

MACHINE CUTTING GUIDE


CT CUTS	
CORRECT	

PERFECT CUT - Regular surface with slightly sloping drag lines indicates a perfect cut. A slight amount of scale at the top of the cut is caused by preheat flames and is easily removed. This surface can be used for many purposes without machining.

PRODUCTION CUT - Moderately sloping drag lines and a reasonably smooth surface combination of quality and economy.



DIRTY TIP - Dirt or scale in the tip will deflect the oxygen stream and cause one or more of the following problems: Excess slag on the steel, an irregular cut surface, pitting and undercutting.



CUTTING SPEED

DISTANCE

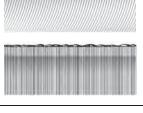
₽

GAS ADJUSTMENT


EXTREMELY FAST - Rake angle of drag lines shows extremely fast cutting speed. Top edge is good and cut face is smooth. However, slag adheres to the bottom side and there is danger of losing the cut. Not enough time is allowed for slag to blow out of the kerf. Cut face often slightly concave.

EXTREMELY SLOW - Pressure marks indicate too much oxygen for cutting conditions. Either the tip is too big, cutting oxygen pressure too high, or speed is too slow as shown by a rounded or beaded top edge as in this case. As oxygen volume nears correct proportions, pressure marks appear closer to the bottom edge until they finally disappear.

SLIGHTLY TOO FAST - Drag lines incline backwards, but a "drop cut" is still attained. Top edge is good. Cut face is smooth and slag free. Quality is satisfactory for most production work.



SLIGHTLY TOO SLOW - Cut is high quality although there is some surface roughness caused by vertical drag lines. Top edge is usually slightly beaded. Quality is generally acceptable, faster speeds are more desirable.



TOO CLOSE - Grooves and deep drag lines caused by unstable cutting action. Part of preheat cone burns inside kerf where normal gas expansion deflects oxygen cutting stream.

TOO HIGH - Top edge is beaded or rounded, cut face is not smooth and often is slightly beveled when preheat effectiveness is partially lost due to the tip being held too high. Cutting speed is reduced because of the danger of losing the cut.

TOO MUCH CUTTING OXYGEN - Pressure marks are caused by too much cutting oxygen. When more oxygen is supplied than can be consumed in oxidation, the remainder goes around the slag creating gouges, or pressure marks. Correct this fault by lowering cutting oxygen pressure, increasing speed, or using a smaller tip. As oxygen volume nears correct proportion, pressure marks appear closer to the bottom edge until they finally disappear.

TOO HOT PREHEAT - Rounded top edge caused by too much preheat. Excess preheat does not increase cutting speed, it only wastes gases.



GOOD QUALITY - Top edge is excellent and cut face extremely smooth. Slag should be easy to remove and the cut part dimensionally accurate. Cutting speed is slower than vertical cutting because preheat effect is partially deflected from plate.

POOR QUALITY - Gouging is the most common fault. It is caused by either a speed that is too fast or preheat flames that are too mild. Another fault is a rounded top edge, caused by too much preheat, indicating excessive gas consumption.

JUMBO MACHINE CUTTING TORCH



DESCRIPTION

The Model 80 Jumbo Machine Cutting Torch has a recommended cutting range of 8" to 30". (See P. 117 for Model 8090 tips) It operates on fuel pressures of 10-15 PSIG. It features a solid head for maximum strength, and requires 1/2" oxygen cutting hose with "C" or 1/8" - 14 connections. Equipped with standard barrel diameter of 1 3/8" and a 32 pitch, 10.12 TPI rack.

DETAILS

Capacity: 30"

Mixer Type: "E" equal or positive pressure

Duty: Heavy Length: 8"-30"

Where used: Heavy straight

or contour cutting



				TIP STYLES
PART NO.	MODEL NO.	STYLE	CUTTING VALVE TYPE	ALTERNATE FUELS*
1100010	80	3 Hose, no rack	Lever	8090
1100030	80-R	3 Hose, w/ rack	Lever	8090

^{*}Propylene or propane-based fuels and natural gas

TYR USA

ALTERNATE FUEL MACHINE CUTTING TORCH

MODEL SHOWN: QC1HS524RB-2



The 524 series machine torch is used in all types of applications from general to heavy cutting. The primary design feature of the 524 torch series is positive pressure tip mix design. This design allows for greater flow rates while enhancing safety and maximizing versatility. Torches can be used with alternate fuels (above 5psi) and are available in two hose and three hose models. Two hose models have a cutting range up to 15 inches, while three hose models have a cutting range up to 30". It has a standard 1-3/8" diameter barrel with and includes a 32 pitch 10.12 teeth per inch rack.

DETAILS

Capacity:

2 hose - to 15"; 3 hose - to 30"

Mixer Type:

"E" or positive pressure

Duty: Heavy

Where used:

Straight and contour cutting

Length: 10"-18" **Related items:**

TH-98 - P/N: 1200090



PART #	STYLE	HOSE FITTING	CUTTING VALVE TYPE	BARREL LENGTH	WEIGHT (LBS.)	FUEL TYPE	CUT CAPACITY	TIP STYLES
QC1HS524R	3 Hose	B-Ph/ C Cutting	1/4 Turn Ball	20"	6.5 lbs	Alternate	30"	136/139/140
QC1HS524RB-2	2 Hose	В	Lever	20"	5.5 lbs	Alternate	15"	136/139/140
QC1HS524RS	3 Hose	B-Ph/ C Cutting	1/4 Turn Ball	10"	4 lbs	Alternate	30"	136/139/140
QC1HS524RRSB-2	2 Hose	В	Lever	10"	3.5 lbs	Alternate	15"	136/139/140









TRAKMAX™ TRACTOR

MODEL SHOWN: QC2SCM2504

MODEL

DESCRIPTION

The Trakmax[™] features all metal construction including steel, aluminum, brass, and stainless steel. It has a welded steel, uni-body construction and a frame that is integral to the design of the machine. Its stainless steel drive wheels and casters are corrosion and abrasion resistant resulting in longer lasting wheels. The large diameter drive wheels are knurled for positive traction. The caster wheels can be locked into position in-line with the drive wheels for track free straight line cutting or left free wheeling for circles.

DETAILS

Cutting Capacity: 30"/ 762 mm* (with appropriate torch equipment) Weight: 32 lbs/ 14.5 kg. (Tractor Only)

Length: 15" / 381 mm Height: 6 3/8" / 161.92 mm Width: 7 1/4 / 184.15 mm

Circle Cutting Range: 2 - 96" /50.8 -1371.6 mm with optional radius rod kit


P/N QC25CM2710

Where used:

Straight, square, bevel & circle cutting plasma cutting, and welding

Related items:

BV-98-2 P/N: 1200124 S-98-C P/N: 1200080 TH-98 P/N: 1200090 See more accessories P.168



STANDARD PACKAGE PART# POWER REQUIREMENTS WEIGHT LBS. (KG) MAXIMUM 32lbs. 120 VAC, 1 AMP *0-40/0-110 OC2SCM1000 500 Portable track machine (14.5 kg) (Maximum) (Without Rigging or torch) 50/60 HZ, 1PH 120 VAC, 1 AMP 32lbs. Includes portable track machine and standard rigging OC2SCM2500 (14.5 kg) 500 *0-40/0-110 (Maximum) kit (cross slide & 24" gear rack, torch holder, connecting (Without Rigging or torch) 50/60 HZ, 1PH block, 3' hose set, flip style hose block) 120 VAC, 1 AMP Includes portable track machine and standard rigging kit OC2SCM2502 (14.5 kg) *0-40/0-110 (Maximum) (cross slide & 24" gear rack, torch holder, connecting 500 (Without Rigging or torch) 50/60 HZ, 1PH block, 3' hose set, flip style hose block) and 6' track Includes portable track machine and standard rigging kit 120 VAC, 1 AMP (cross slide & 24" gear rack, torch holder, connecting OC2SCM2503 (14.5 kg) 500 *0-40/0-110 (Maximum) block, 3' hose set, flip style hose block), 6' track and 50/60 HZ, 1PH (Without Rigging or torch) 98-6ER-32 machine torch Includes portable track machine and standard rigging kit 120 VAC, 1 AMP 32lbs. (cross slide & 24" gear rack, torch holder, connecting QC2SCM2504 (14.5 kg) 500 *0-40/0-110 (Maximum) block, 3' hose set, flip style hose block), 6' track and (Without Rigging or torch) 50/60 HZ, 1PH 98-6FR-32 machine torch Includes portable track machine, welding/plasma rigging 120 VAC, 1 AMP 32lbs. kit (cross slide & 24" gear rack, welding/plasma holder, QC2SCM2505 (14.5 kg) 500 *0-40/0-110 (Maximum) connecting block (staggered), extension block (4"- 3/4"F x (Without Rigging or torch) 50/60 HZ, 1PH 34"M) and 6ft track, cable guide clamp and torch holder **INTERNATIONAL (220VAC)** 220 VAC. 1 AMP 32lhs QC2SCM2518 (14.5 kg) 500 *0-350/0-100 (Maximum) Portable track machine (Without Rigging or torch) 50/60 HZ, 1PH 220 VAC, 1 AMP Includes portable track machine and standard rigging kit 32lbs. QC2SCM2520 (14.5 kg) 500 *0-350/0-100 (Maximum) (cross slide & 24" gear rack, torch holder, connecting (Without Rigging or torch) 50/60 HZ, 1PH block, 3' hose set, flip style hose block) 220 VAC, 1 AMP 32lbs. Includes portable track machine and standard rigging QC2SCM2522 *0-350/0-100 (Maximum) kit(cross slide & 24" gear rack, torch holder, connecting (14.5 kg) 500 50/60 HZ, 1PH (Without Rigging or torch) block, 3' hose set, flip style hose block) and 6" track Includes portable track machine and standard rigging 220 VAC, 1 AMP 32lbs. kit (cross slide & 24" gear rack, torch holder, connecting QC2SCM2523 (14.5 kg) 500 *0-350/0-100 (Maximum) block, 3' hose set, flip style hose block), 6" track and 50/60 HZ, 1PH (Without Rigging or torch) 98-6ER-32 machine torch Includes portable track machine and standard rigging 32lbs. 220 VAC, 1 AMP kit (cross slide & 24" gear rack, torch holder, connecting OC2SCM2524 (14.5 kg) 500 *0-350/0-100 (Maximum) block, 3' hose set, flip style hose block), 6" track and 50/60 HZ, 1PH (Without Rigging or torch) 98-6FR-32 machine torch Includes portable track machine, welding/plasma rigging 32lbs. 220 VAC, 1 AMP kit (cross slide & 24" gear rack, welding/plasma holder, QC2SCM2525 *0-350/0-100 (14.5 kg) (Maximum) connecting block (staggered), extension block (4"- 34"F x 50/60 HZ, 1PH (Without Rigging or torch) 34"M) and 6ft track, cable guide clamp and torch holder

Orders: 1.800.733.4043

* High/low range

(Torch packages do not include tips.)



MACHINE CUTTING ACCESSORIES



MODEL OHOWN	7111 Q02001112000
PART #	DESCRIPTION
QC2SCM2630	Gear,524 30" rack
QC2SCM2648	Gear,524 48" rack
OC2SCM2650	Gear.524 24" rack



Hose Blocks

MODEL SHOWN: P/N: QC2SCM2655

PART #	DESCRIPTION
QC2SCM2655	Hose block, 2 hose with flip-valve
QC2SCM2660	Hose block, 3 hose, without valves
QC2SCM2661	Hose block, 3 hose & flip valves
QC2SCM2662	Hose block, 3 hose rack mount
QC2SCM2663	Hose block, 3 hose with flip-valves and rack mount



Welding/Plasma Holder* P/N: QC2SCM0815

Universal holder that securely clamps most shapes, brands and or types of plasma and MIG torches.



Torch Holder P/N: QC2SCM0800

For mounting 1 3/8" diameter machine cutting torches and controlling the vertical movement of the torch.



Counter Weight P/N: QC2SCM2700

May be attached to opposite side of gear rack when off balance loading of equipment is encountered such as when running two torches on one side. Standard operation does not require counterweights.



Connecting Block* P/N: QC2SCM0518

Attaches torch or welding/ plasma holders to gear rack.

Connections: 3/4" dia. (F) x 3/4"dia. (F)



Extension Block (4")* P/N: OC2SCM0521

Attaches welding/plasma holder to connecting block.

Connections: 3/4" dia. (F) x 3/4"dia. (M)



Radius Rod Kit P/N: QC2SCM2710

18" radius bar, sliding pivot pin – cuts 2 – 54" diameter circles. For larger diameter circle cutting contact Harris Products Group.



50' 3/8" T Grade Hose P/N: 4300847

For all fuel gases

100' 3/8" T Grade Hose P/N: 4300848 For all fuel gases



3' Twin T-Grade Hose P/N: QC2SCM0400

3' twin, grade T, hose to connect the torch to the hose block



Universal* Connectible Track System

PART #	DESCRIPTION
QC2SCM2600	Track, 6'
QC2SCM2601	Track, 7.5'
QC2SCM2602	Track, 9'
QC2SCM2603	Track, 12'

Orders: 1.800.733.4043



Power Cord, with connector and plug

PART #	DESCRIPTION
QC2SCM2735	Cord,25' TRC 622 power
QC2SCM2737	Cord,50' TRC 622 power
QC2SCM2739	Cord,100' TRC 622 power

*Component of welding/plasma rigging kit (P/N: QC25CM2570)



^{*}Compatible with other domestic track systems





HEATING TORCHES AND ASSEMBLIES



PROPANE/NATURAL GAS AIR FUEL HEATING TORCH

MODEL SHOWN:

89-3

DESCRIPTION

The Model 89-3 heating and soldering torch is designed to operate with natural gas or propane 4 oz.-2 lbs. and compressed air 50-100 PSIG. The 89-3 is automatic. Once adjusted to the proper flame a pilot light can be retained during down time and a full flame returned instantly by pressing the hand lever. The pilot light can also be adjusted to a lower secondary flame when desired for applications like soldering. The tip can be adjusted in any direction. Order tip separately.

DETAILS

Capacity: BTU – natural gas, 85,000;

propane, 130,000 **Duty:** Heavy

Related Items: Heating tip - 81-12

P/N: 1601950

Large area soldering Preheat metal for welding

Heating pipes in chemical plants

Mold drying Burning vegetation Removing paint

Where Used:

Heating forming dies prior to hand facing

Stress relieving die shoes

Metal cleaning: Brewery vats, rubber molds, etc.

PART NO.	MODEL NO.	DESCRIPTION
1400382	89-3	Torch and Tube
1601950	81-12	Tip*

Orders: 1.800.733.4043



81-12 Tip P/N: 1601950

- Bell shaped design has wick flame adjustment eliminating the need for numerous sizes
- Stainless steel construction for long life and heat resistance

^{*}Tip sold separately.

MODEL

DESCRIPTION

The Model K-43 Heating Torch Assemblies features the heavy duty 42-3 heating handle, 2393 SS tip tube and the high-flow E3-43 (F-43) mixer. It is designed to use the Harris 2290-H and HPM high-performance multi-flame heating tips. Ideal for use with RBA and RBP flame cleaning heads. Tips ordered separately P.133

DETAILS

Capacity: 1,025,000 BTU

Mixer Type: "E" or positive pressure

Duty: Heavy Lengths: 20"- 46" Where Used: Shipbuilding, fabrication, etc.

Related Items: Model 2290-H

or HPM tips

Fuel gas pressure requirements: Minimum

10 PSIG **

** For fuel gas pressures of 10 PSIG or less order B-43-N mixer (P/N 9100306) Model 43-2 Handle (P/N 1401150) and select 2393 Tip Tube + Tip below. Limited to Tip sizes 2290 1-3H or HPM

PART NO.	MODEL NO.	HANDLE	MIXER	TIP TUBE	HEATING TIP RECOMMENDATIONS **
1801350	K-43-1	43-2	E3-43	2393-1F 36" / 914.4mm	2290-H or HPM Size 1-5
1801360	K-43-2	43-2	E3-43	2393-2F 28" / 711.2mm	2290-H or HPM Size 1-5
1801370	K-43-3	43-2	E3-43	2393-3F 16" / 406.4mm	2290-H or HPM Size 1-5
1801380	K-43-4	43-2	E3-43	2393-4F 10" / 254.0mm	2290-H or HPM Size 1-5

^{*}Propylene or propane-based fuels or natural gas

1/4" - NPT

Orders: 1.800.733.4043

2290-H and HPM PERFORMANCE DATA

2290-H ID HPM	OXYGEN PSIG	OXYGEN SCFH	FUEL GAS PSIG	FUEL GAS SCFH	PROPANE	PROPYLENE	MAPP®	NATURAL GAS
		CLASSIC E-3	-43/(F43) MIXE	R		BTU/HR. F	ATING	
Tip Size	10	160	4	40	103,000	95,000	96,000	65,000
NO.1	25	320	12	80	205,000	190,000	192,000	130,000
Tip Size	15	220	7	55	141,000	130,000	132,000	90,000
NO.2	45	520	22	130	333,000	308,000	312,000	212,000
Tip Size	25	340	8	85	218,000	201,000	204,000	139,000
NO.3	70	920	25	230	590,000	545,000	552,000	375,000
Tip Size	50	640	10	160	410,000	379,000	384,000	216,000
NO.4	110	1,300	30	325	833,000	770,000	780,000	530,000
Tip Size	60	720	14	180	461,000	427,000	432,000	293,000
NO.5	135	1.600	40	400	1.025.000	950.000	960.000	652,000

NOTES: 1. For maximum flow and BTU output use $\frac{3}{8}$ " hose.

- 2. On continuous duty, withdrawal manifolding of cylinders may be required.
- 3. For additional heating tip information see pages 133-135

COUPLINGS & ADAPTORS



Multiple arrangements of 2290-H Heating Tips can be assembled using Harris coupling 2327, nipple 2357 and standard 1/4" pipe fittings when wider bands of heat are necessary. Capacity of K-43 heating torch is 5 NO.1-H tips. Use coupling 2543-3 to couple 2393 Tip Tubes for extended reach. For extended tube and tip life, use adaptor 2357-3.

2393 HEATING TIP TUBES

PART NO.	MODEL NO.	LENGTH
1800200	2393-1F	36" Curved
1800210	2393-2F	28" Curved
1800220	2393-3F	16" Curved
1800230	2393-4F	10½" Curved
1800241	2393-F	60" Curved
1800240	2393-5F	36" Straight
1800211	2393-2F	28" Straight
1800221	2393-3F	16" Straight
1800231	2393-4F	10½" Straight
1800206	2393-6F	48" Straight
1800206	2393-6F	48" Straight

1/2"-25(M) X 1/2"-25(M)







^{**}B-43-N mixer is limited to sizes 1 thru 3 2290-H or HPM tip.

NOTE: Assembly does NOT include heating tip.

NEED A SPECIAL TORCH?

THE INFERNO® PROPANE TORCH

MAKING HOME, FARM, INDUSTRIAL AND CONSTRUCTION WORK EASIER.

- Repairing road surfaces.
- Removing paint.
- Burning brush, weeds and stumps.
- Melting snow and ice.
- Roofing, melts tar and asphalt.

FEATURES

- 500,000 BTU Output Excess flow safety valve
- Brass valve for flame adjustment
 10' LP Gas hose
 Flint striker











TIPS



HARRIS THERMITE HEATING AND CUTTING SYSTEMS.

The New Harris Products Group Thermite Heating and Cutting Torch Systems are purposely designed for one of railroads most special and critical applications. Product designs and materials of construction were selected to maximize operator safety, performance and service life. They promise to reduce costs associated with repair and or replacement even in extremely hostile work environments like those found in the railroad industry.

TWO SEPARATE SYSTEMS:

Thermite Heating Systems:

1. Thermite rail preheating system

Includes tip/tube assembly, mixer, hand and gauge set.

- Specifically designed for the application
- Maximizes performance
- Maximizes gas efficiency
- Maximizes service life
- Maximizes safety



2. Rail Cutting System With Guide Wheels

Includes handle, gauge set, cutting attachment, guide wheels and tip.





THE HARRIS PRODUCTS GROUP www.harrisproductsgroup.com

Gauge Set



GET CONNECTED

Go to www.facebook.com/HarrisProductsGroup

QUICK SELECTION GUIDE



ACETYLENE HAND CUTTING TIPS



3690 MODEL

ONE-PIECE GENERAL PREHEAT p.110

3690-AC MODEL TWO-PIECE HEAVY PREHEAT

p.110

6290 MODEL

ONE-PIECE GENERAL PREHEAT p.111

6290-S **MODEL**

ONE-PIECE HEAVY PREHEAT p.111

6290-AC MODEL

TWO-PIECE HEAVY PREHEAT p.112

ALTERNATE FUEL HAND CUTTING TIPS



3690-P MODEL

TWO-PIECE **GENERAL PREHEAT** p.113

6290-N&NX MODEL

TWO-PIECE GENERAL PREHEAT p.113

ALTERNATE FUEL HAND CUTTING TIPS



6290-NFF 6290-NXP MODEL MODEL

TWO-PIECE HEAVY PREHEAT p.114

TWO-PIECE GENERAL PREHEAT p.114

V-SERIES® CUTTING TIPS



V1-101 MODEL

ONE-PIECE General Preheat p.115

V1-101AC MODEL

TWO-PIECE HEAVY PREHEAT p.116

1-GPN MODEL

ONE-PIECE GENERAL PREHEAT p.117

1-GPP MODEL

ONE-PIECE HEAVY PREHEAT p.117

V3-101 MODEL

TWO-PIECE HEAVY PREHEAT p.118

V-SERIES® CUTTING TIPS



3-GPN MODEL

TWO-PIECE **HEAVY PREHEAT** p.119

3-GPP MODEL TWO-PIECE **GENERAL PREHEAT**

p.119

CUTTING TIPS NATE FUEL MACHINE



6290-VVC MODEL

PREMIUM NAT. GAS/ PROPANE HIGH SPEED TIP p.120



6290-VVCU MODEL

NATURAL GAS/PROPANE **HIGH SPEED TIP** p.121

Orders: 1.800.733.4043

6290-VVCP **MODEL**

PREMIUM PROPYLENE HIGH SPEED TIP p.122

8090 MODEL

NATURAL GAS/PROPANE **HEAVY MACHING CUTTING** p.123

FOR LONGER TIP LIFE AND A BETTER CUT, CHOOSE HARRIS

HARRIS TIPS ARE MANUFACTURED TO THE HIGHEST STANDARD IN THE INDUSTRY. EVERY HARRIS TIP IS 100% FLAME TESTED AT THE FACTORY TO ENSURE A PERFECT FLAME FOR YOUR PARTICULAR APPLICATION. THEY ARE MANUFACTURED UTILIZING THE HIGHEST GRADE METALS AVAILABLE. HARRIS TIPS DESIGNED TO OFFER A SIGNIFICANTLY LONGER TIP LIFE THAN COMPETITIVE OR AFTERMARKET TIPS.





DESCRIPTION

Acetylene cutting tips specifically used with the light duty Harris Model 36 series of cutting attachments.

DETAILS

Construction: One-piece Preheat Type: General Where Used: HVAC, maintenance, metal art, etc. Compatible Equipment: C-9 Tip cleaner P/N: 9000156



PART NO.	MODEL NO.	DEPTH OF CUT	O ₂ PSIG	O ₂ FLOW SCFH	FUEL PSIG	FUEL SCFH	CUTTING DRILL SIZE
1500650	3690-0	1/4" - 1/2"	20 - 25	70 - 80	5	10 - 15	NO. 60
1500660	3690-1	½" - 1"	25 - 40	95 - 105	5	15 - 25	NO. 56
1500670	3690-2	1" - 3"	40 - 60	180 - 215	5	20 - 30	NO. 52

AC 0698 MODEL

118

HEAVY PREHEAT TWO-PIECE HAND CUTTING TIPS

MODEL SHOWN: 3690AC

DESCRIPTION

Acetylene cutting tips specifically used with the Harris Model 36 cutting attachment. Heavy preheat facilitates cutting of steel that is rusted, painted and or heavy scaled.

DETAILS

Construction: Two-piece Preheat Type: Heavy Where Used: HVAC, maintenance, metal art, etc. Compatible Equipment: E-9 Tip cleaner P/N: 9000160



PART NO.	MODEL NO.	DEPTH OF CUT	O ₂ PSIG	O ₂ FLOW SCFH	FUEL PSIG	FUEL SCFH	DRILL CUT SIZE
36900AC	3690-0AC	1/4" - 1/2"	20-25	70-85	5	10-15	NO. 60
36901AC	3690-1AC	1/2" - 1"	25-45	95-105	5	15-25	NO. 56
36902AC	3690-2AC	1" - 2"	40-60	180-215	5	20-30	NO. 52



TIPS
Orders: 1.800.733.4043
THE HARRIS PRODUCTS GROUP
www.harrisproductsgroup.com

MODEL TYR USA

DESCRIPTION

A single-piece acetylene cutting tip for cutting relatively clean steel.

DETAILS

Construction: One-piece Preheat Type: General Where Used: Fabrication, maintenance, etc.

Compatible Equipment: C-9 Tip cleaner P/N: 9000156



PART NO.	SIZE	DEPTH OF CUT	O ₂ PSIG	TOTAL O2 SCFH	ACETYLENE FUEL PSIG	FUEL SCFH	CUTTING DRILL SIZE
1500810	000	Light gauge to 3/16"	15 - 20	35 - 40	5 - 15	10 - 15	NO. 68
1500820	00	3/16" - 3/8"	20 - 25	45 - 50	5 - 15	10 - 15	NO. 64
1500830	0	3/8" - 5/8"	35 - 40	45 - 50	5 - 15	10 - 15	NO. 60
1500840	1	5⁄8" - 1 "	35 - 40	100 - 110	5 - 15	15 - 25	NO. 56
1500850	2	1" - 2"	40 - 45	180 - 195	10 - 15	20 - 30	NO. 52
1500860	3	2" - 3"	45 - 50	270 - 290	10 - 15	20 - 35	NO. 48
1500870*	4	3" - 6"	50 - 75	450 - 600	10 - 15	25 - 40	NO. 42

^{*}To provide proper gas flow, use $\ensuremath{\%^{\text{"}}}$ 1D hose for size 4 tip and larger

SIOOS VALUE OF THE STATE OF THE

HEAVY PREHEAT SINGLE PIECE TIPS

MODEL SHOWN: 6290-S

DESCRIPTION

A single-piece acetylene tip with a heavy preheat to facilitate cutting steel that is painted, rusted or has a heavily scaled surface.

DETAILS

Construction: One-piece Preheat Type: Heavy Where Used: Demolition, maintenance, repair, etc. Compatible Equipment: C-9 Tip cleaner P/N: 9000156



PART NO.	SIZE	DEPTH OF CUT	O ₂ PSIG	TOTAL O ₂ SCFH	ACETYLENE FUEL PSIG	FUEL SCFH	CUTTING DRILL SIZE
1501470	18	5%" - 1"	35 - 40	100 - 110	5 - 15	15 - 25	NO. 56
1501480	2S	1" - 2"	40 - 45	190 - 205	5 - 15	20 - 30	NO. 52
1501490	3S	2" - 3"	45 - 50	285 - 305	5 - 15	20 - 35	NO. 48
1501500	4S	3" - 6"	50 - 75	465 - 615	10 - 15	25 - 40	NO. 42
1501510*	5S	6" - 8"	65 - 80	700 - 850	10 - 15	35 - 40	NO. 35
1501520*	6S	8" - 12"	70 - 90	960 - 1160	10 - 15	40 - 60	NO. 30

^{*}To provide proper gas flow, use % " ID hose for Size 4 tip and larger.



AC OC OC MODEL NR USA

DESCRIPTION

A two-piece acetylene tip with a heavy preheat to facilitate cutting steel that is painted, rusted or has a heavily scaled surface.

DETAILS

Construction: Two-piece
Preheat Type: Heavy
Where Used: Demolition,
maintenance acetylene machine
cutting

Compatible Equipment: E-9 Tip cleaner P/N: 9000160



PART NO.	SIZE	DEPTH OF CUT	O ₂ PSIG	TOTAL O ₂ SCFH	ACETYLENE FUEL PSIG	FUEL SCFH	CUTTING DRILL SIZE
1502170	00AC	3/16" - 3/8"	15 - 30	38 - 55	8 - 15	9 - 18	NO. 64
1502171	0AC	3/8" - 5/8"	20 - 35	45 - 73	8 - 15	9 - 18	NO. 60
1502172	1AC	5⁄8" - 1 "	30 - 50	73 - 128	8 - 15	18 - 36	NO. 56
1502173	2AC	1" - 2"	40 - 65	161 - 252	8 - 15	18 - 36	NO. 53
1502174	3AC	2" - 4"	40 - 65	196 - 287	8 - 15	18 - 36	NO. 52
1502175	4AC	4" - 7"	50 - 80	338 - 534	8 - 15	18 - 36	NO. 42
1502176*	5AC	7" - 10"	65 - 80	494 - 625	8 - 15	32 - 54	NO. 35
1502177	6AC	10" - 12"	70 - 95	565 - 731	8 - 15	32 - 54	NO. 31

^{*}To provide proper gas flow, use % " ID hose for Size 4 tip and larger.

TWO-PIECE OXY-ACETYLENE CUTTINGTIPS

TIPS

Commonly one-piece tips are for oxy-acetylene cutting and two-piece tips are for cutting with alternate fuels such as natural gas, propane and propylene. Harris, however, offers both one and two-piece tips for acetylene cutting.

WHATARETHEADVANTAGES OF HARRIS AC TWO-PIECE ACETYLENE TIPS?

Two-piece acetylene tips are less expensive, easier to clean, and produce a special high pre-heat for fast cutting of dirty, scaled and/or heavily rusted plate. AC tips are also highly recommended for acetylene machine cutting.

Available for both Harris and Victor® style torches.

HARRIS ALINCOLN ELECTRIC COMPANY

G-O698 MODEL TYRE USE

DESCRIPTION

Propane/natural gas cutting tips specifically designed for Harris Model 36 series cutting attachments.

DETAILS

Construction: Two-piece
Preheat Type: General
Where Used: HVAC, metal art,
maintenance, etc.

Compatible Equipment: E-9 Tip cleaner P/N: 9000160



					FUEL	PSIG		
PART NO.	MODEL NO.	DEPTH OF CUT	O ₂ PSIG	0 ₂ FLOW SCFH	EQUAL	INJECTOR OR LOW	FUEL SCFH	CUTTING DRILL SIZE
1500600	00P	T0 1/4"	15 - 30	50 - 60	5	4 oz 2 lbs.	8.7	NO. 64
1500610	0P	1/4" - 1/2"	20 - 25	65 - 75	5	4 oz 2 lbs.	8.7	NO. 60
1500620	1P	1/2" - 1"	25 - 45	85 - 105	5	4 oz 2 lbs.	8.7	NO. 56

GENERAL PREHEAT TWO-PIECE HAND CUTTING TIPS

MODEL SHOWN: 6290-NX

DESCRIPTION

Propane/natural gas cutting tips for the most popular Harris hand torches, machine torches and cutting attachments. Features a general preheat for a relatively clean plate.

DETAILS

Construction: Two-piece **Preheat Type:** General

Where Used: Steel fabricating, demolition, shipbuilding, etc.

Compatible Equipment:
E-9 Tip cleaner P/N: 9000160



					FUE	EL PSIG		
PART NO.	MODEL NO.	DEPTH OF CUT	O ₂ PSIG	O ₂ FLOW SCFH	EQUAL	INJECTOR OR LOW	FUEL SCFH	CUTTING DRILL SIZE
1500970	000N	LIGHT GAUGE	15 - 30	50 - 60	5 - 15	4 oz 2 lbs.	7.5	NO. 68
1501200	000NX	LIGHT GAUGE 3/8"	10 - 30	50 - 60	5 - 15	4 oz 2 lbs.	7.5	NO. 68
1501210	00NX	3/16" - 3/8"	20 - 30	65 - 75	5 - 15	4 oz 2 lbs.	7.5	NO. 64
1501220	ONX	3/8" - 5/8"	20 - 30	85 - 100	5 - 15	4 oz 2 lbs.	7.5	NO. 60
1501230	1NX	5/8" - 1"	35 - 50	100 - 135	5 - 15	4 oz 2 lbs.	8.7	NO. 56
1501240	2NX	1" - 2"	40 - 55	200 - 250	5 - 15	4 oz 2 lbs.	10	NO. 52
1501250	3NX	2" - 3"	45 - 60	290 - 365	5 - 15	4 oz 2 lbs.	10	NO. 48
1501260	4NX	3" - 6"	50 - 70	475 - 625	5 - 15	4 oz 2 lbs.	12.5	NO. 42
1501270	5NX	6" - 8"	65 - 80	710 - 860	5 - 15	4 oz 2 lbs.	15	NO. 35
1501280	6NX	8" - 12"	70 - 90	970 - 1100	5 - 15	4 oz 2 lbs.	17.5	NO. 30



NFF O O O NODEL TYR WARRAIT

DESCRIPTION

Propane/natural gas cutting tips with a heavy preheat for hand cutting steel with rusted, painted or heavily scaled surfaces.

DETAILS

Construction: Two-piece
Preheat Type: Heavy

Where Used: Demolition, maintenance, etc.

Compatible Equipment: E-9 Tip cleaner P/N: 9000160



						FUEL PSIG*		
PART NO.	MODEL NO.	DEPTH OF CUT	O ₂ PSIG	O ₂ FLOW SCFH	EQUAL	INJECTOR	FUEL SCFH	CUTTING DRILL SIZE
1501020	1NFF	T0 %"	20 - 35	115 - 140	5 - 15	4 oz 2 lbs.	17.5	NO. 56
1501030	2NFF	5/8" - 2"	30 - 55	170 - 230	5 - 15	4 oz 2 lbs.	17.5	NO. 53
1501040	3NFF	2" - 4"	45 - 65	355 - 420	5 - 15	4 oz 2 lbs.	17.5	NO. 47
1501050	4NFF	4" - 7"	55 - 75	520 - 645	5 - 15	4 oz 2 lbs.	17.5	NO. 42
1501060	5NFF	7" - 10"	60 - 80	660 - 870	10 - 15	4 oz 2 lbs.	17.5	NO. 35
1501070	6NFF	10" - 11"	80 - 90	870 - 1020	10 - 15	4 oz 2 lbs.	17.5	NO. 31
1501080	7NFF	12" - 13"	80 - 90	1050 - 1205	10 - 15	4 oz 2 lbs.	17.5	NO. 30

^{*}High fuel PSIG - "E" or positive pressure torches

NXP

TYR USA

GENERAL PREHEAT TWO PIECE HAND CUTTING TIPS

MODEL SHOWN: 6290-NXP

MODEL SHOWN:

6290-NFF

DESCRIPTION

A general preheat hand cutting tip designed for long life and excellent performance when using propylene gas.

DETAILS

Construction: Two-piece **Preheat Type:** General

Where Used: Fabrication, ship building, etc.

Compatible Equipment: E-9 Tip cleaner P/N: 9000160



						FUEL PSIG*		
PART NO.	MODEL NO.	DEPTH OF CUT	O ₂ PSIG	0 ₂ FLOW SCFH	EQUAL	INJECTOR	FUEL SCFH	CUTTING DRILL SIZE
1502150	000NXP	LIGHT GAUGE - 3/16	15 - 30	20 - 30	5 - 15	4 oz 2 lbs.	11.5	NO. 68
1502152	00NXP	3/16" - 3/8"	20 - 30	30 - 40	5 - 15	4 oz 2 lbs.	11.5	NO. 64
1502154	0NXP	3/8" - 5/8"	30 - 40	50 - 65	5 - 15	4 oz 2 lbs.	11.5	NO. 60
1502156	1NXP	⅓" - 1"	35 - 50	75 - 100	5 - 15	4 oz 2 lbs.	11.5	NO. 56
1502158	2NXP	1" - 2"	40 - 55	160 - 210	5 - 15	4 oz 2 lbs.	11.5	NO. 52
1502160	3NXP	2" - 3"	45 - 60	250 - 325	5 - 15	4 oz 2 lbs.	11.5	NO. 48
1502162	4NXP	3" - 6"	50 - 75	425 - 575	5 - 15	4 oz 2 lbs.	11.5	NO. 42
1502164	5NXP	6" - 8"	65 - 80	650 - 800	5 - 15	4 oz 2 lbs.	11.5	NO. 35
1502166	6NXP	8" - 12"	70 - 90	900 - 1100	5 - 15	4 oz 2 lbs.	11.5	NO. 30



^{*}High fuel PSIG - "E" or positive pressure torches

MODEL 1 TR WARRANT WARRANT WARRANT

V-SERIES® GENERAL PREHEAT ACETYLENE SINGLE PIECE HAND CUTTING TIP

DESCRIPTION

A single piece acetylene hand cutting tip for relatively clean steel. The V1-101 is compatible with V-Series and Victor $^{\odot}$ style torches.

DETAILS

Construction: One-piece Preheat Type: General Where Used: Metal fabrication,shipbuilding Compatible Equipment: C9 Tip cleaner P/N: 9000156



			OPERAT	ING PRESSURES	
PART NO.	TIP SIZE	DEPTH OF CUT	OXYGEN PSIG	ACETYLENE PSIG	CUTTING DRILL SIZE
1502088	000	LIGHT GAUGE to 1/8"	20-30	5	NO.70
1502089	00	1/8" - 5/16"	20-30	5	NO.69
1502090	0	5/16" - 5/8"	30-40	7	NO.61
1502091	1	5/8" - 1"	40-50	7	NO.56
1502092	2	1" - 2"	45-55	8	NO.53
1502093	3	2" - 3"	50-60	9	NO.50
1502094	4	3" - 4"	60-75	10	NO.46
1502095	5	4" - 6"	70-80	12	NO.39
1502096	6	6"	75-80	15	NO.31

^{*}For best performance use $^3\!/\!\!s^{\scriptscriptstyle \rm H}$ I.D. hose for tip sizes 6 and larger



AC MODEL TYR WARRANT WARRA

V-SERIES® HEAVY PREHEAT ACETYLENE TWO PIECE HAND / MACHINE CUTTING TIP

MODEL SHOWN: V1-101AC

DESCRIPTION

A two piece acetylene hand cutting tip for scaled, painted or rusted plate. The V1-101AC is compatible with V-Series and Victor $^{\circ}$ style torches.

DETAILS

Construction: Two piece
Preheat Type: Heavy

Where Used: Construction, demolition

maintenance

Compatible Equipment: E-9 Tip cleaner P/N: 9000160



			OPERATI	NG PRESSURES	
PART NO.	TIP SIZE NO.	DEPTH OF CUT	OXYGEN PSIG	ACETYLENE PSIG	CUTTING DRILL SIZE
1502069	000	LIGHT GAUGE to 1/4"	20-25	3-5	NO. 68
1502070	00	1/8" - 1/4"	20-25	3-5	NO. 64
1502071	0	1/4" - 1/2"	25-35	7	NO. 60
1502072	1	1/2" - 3/4"	30-35	3-5	NO. 56
1502073	2	3/4" - 1 1/2"	35-45	3-7	NO. 53
1502074	3	1 1/2" - 2 1/2"	40-50	4-10	NO. 51
1502075	4	2 1/2" - 3"	40-50	5-10	NO. 42
1502076	5	3"- 5"	45-55	5-13	NO. 35
1502077	6*	5" - 8"	45-55	7-14	NO. 31

^{*}For best performance use $^3\!/_{\!8"}$ I.D. hose for tip sizes 6 and larger



Orders: 1.800.733.4043 THE HARRIS PRODUCTS GROUP www.harrisproductsgroup.com

V-SERIES® GENERAL PREHEAT PROPANE / NATURAL GAS TWO PIECE HAND CUTTING TIP

MODEL SHOWN: 1-GPN

DESCRIPTION

A two piece propane/ natural gas hand cutting tip for relatively clean steel.

DETAILS

Construction: Two-piece Preheat Type: General Where Used: Metal fabrication, shipbuilding, construction

Compatible Equipment: E-9 Tip cleaner P/N: 9000160



			OPEF	RATING PRESSURES	
PART NO.	TIP SIZE NO.	DEPTH OF CUT	OXYGEN PSIG	FUEL GAS	CUTTING DRILL SIZE
1502300	000	LIGHT GAUGE to 1/8"	20-25	3-5	NO.71
1502301	00	1/4"	20-25	3-5	NO.67
1502302	0	3/8" - 1/2"	25-35	3-5	NO.60
1502303	1	3/4"	30-35	4-6	NO.56
1502304	2	1 - 11/2"	35-45	4-9	NO.53
1502305	3	2 - 21/2"	40-50	5-10	NO.50
1502306	4	3"	45-50	8-12	NO.45
1502307	5	4-5"	45-55	8-12	NO.39
1502308	6*	6"	45-55	10-15	NO.31

^{*}For best performance use $^{3}/_{8"}$ I.D. hose for tip sizes 6 and larger

MODEL 1YR WARRANTY WARRANTY

V-SERIES® GENERAL PREHEAT PROPYLENE TWO PIECE HAND CUTTING TIP

MODEL SHOWN: 1-GPP

DESCRIPTION

A two piece propylene gas hand cutting tip for relatively clean steel.

DETAILS

Construction: Two-piece Preheat Type: General Where Used: Metal Fabrication, shipbuilding, maintenance Compatible Equipment: E-9 Tip cleaner P/N: 9000160



			OPE	RATING PRESSURES	
PART NO.	TIP SIZE NO.	DEPTH OF CUT	OXYGEN PSIG	FUEL GAS	CUTTING DRILL SIZE
1502317	000	LIGHT GAUGE to 1/8"	20-25	3-5	NO. 68
1502318	00	1/4"	20-25	3-5	NO. 64
1502319	0	3/8" - 1/2"	25-35	7	NO. 60
1502320	1	3/4"	30-35	3-5	NO. 56
1502321	2	11/2" - 11/2"	35-45	3-7	NO. 53
1502322	3	2 - 21/2"	40-50	4-10	NO. 57
1502323	4	3"	40-50	5-10	NO. 42
1502324	5	4 - 5"	45-55	5-13	NO. 35
1502325	6*	6 - 8"	45-55	7-14	NO. 31

Orders: 1.800.733.4043

*For best performance use 3/8" I.D. hose for tip sizes 6 and larger





DESCRIPTION

A single piece acetylene hand cutting tip for relatively clean plate. The V3-101 is compatible with V-Series and Victor® style torches.

DETAILS

Construction: One piece **Preheat Type:** General

Where Used: Maintenance, metal art construction

Compatible Equipment: C-9 Tip cleaner P/N: 9000156



			OPE	RATING PRESSURES	
PART NO.	TIP SIZE NO.	DEPTH OF CUT	OXYGEN PSIG	ACETYLENE PSIG	CUTTING DRILL SIZE
1502080	000	LIGHT GAUGE to 1/8"	20-30	5	NO.70
1502081	00	1/8" - 5/16"	20-30	5	NO.69
1502082	0	⁵ / ₁₆ " - ⁵ / ₈ "	30-40	7	NO.61
1502083	1	5/8" - 1"	40-50	7	NO.56
1502084	2	1" - 2"	45-55	8	N0.53
1502085	3	2" - 3"	50-60	9	N0.50
1502086	4	3" - 4"	60-75	10	NO.46
1502136	5	4 - 6"	70-80	12	NO.39
1502137	6*	6"	75-80	15	NO.31

^{*}For best performance use $^3\!/\!\!\mathrm{s}^{\scriptscriptstyle \mathrm{o}}$ I.D. hose for tip sizes 6 and larger



THE HARRIS PRODUCTS GROUP www.harrisproductsgroup.com

V-SERIES® GENERAL PREHEAT TWO PIECE PROPANE/ NATURAL GAS HAND CUTTING TIP

MODEL SHOWN: 3-GPN

DESCRIPTION

A two piece propane/natural gas hand cutting tip for relatively clean steel.

DETAILS

Construction: Two-piece
Preheat Type: General
Where Used: Maintenance,
metal sculpture construction
Compatible Equipment:
E-9 Tip cleaner P/N: 9000160



			OPERAT	ING PRESSURES	
PART NO.	TIP SIZE NO.	DEPTH OF CUT	OXYGEN PSIG	FUEL GAS	CUTTING DRILL SIZE
1502309	000	LIGHT GAUGE to 1/8"	20-25	3-5	N0.71
1502310	00	1/4"	20-25	3-5	N0.67
1502311	0	3/8" - 1/2"	25-35	3-5	NO.60
1502312	1	3/4"	30-35	4-6	NO.56
1502313	2	1 - 11/2"	35-45	4-9	NO.53
1502314	3	2 - 21/2"	40-50	5-10	NO.50
1502315	4	3"	45-50	8-12	NO.45
1502316	5*	4-5"	45-55	8-12	N0.39

^{*}For best performance use $^3\!/\!\!e^{\scriptscriptstyle \rm H}$ I.D. hose for tip sizes 5 and larger

MODEL TYR USA WARRANT WARRA

V-SERIES® GENERAL PREHEAT SINGLE PIECE PROPYLENE HAND CUTTING TIP

MODEL SHOWN: 3-GPP

DESCRIPTION

A two piece propylene hand cutting tip for relatively clean steel.

DETAILS

Construction: Two-piece Preheat Type: General Where Used: Maintenance, Metal Art, Construction Compatible Equipment: E-9 Tip cleaner P/N: 9000160



			OPE	RATING PRESSURES	
PART NO.	TIP SIZE NO.	DEPTH OF CUT	OXYGEN PSIG	FUEL GAS	CUTTING DRILL SIZE
1502330	000	LIGHT GAUGE to 1/8"	20-25	3-5	N0.71
1502331	00	1/4"	20-25	3-5	NO.67
1502332	0	3/8" - 1/2"	25-35	3-5	NO.60
1502333	1	3/4"	30-35	4-6	NO.56
1502334	2	1" - 11/2"	35-45	4-9	NO.53
1502335	3	2 - 21/2"	40-50	5-10	NO.50
1502336	4	3"	45-50	8-12	NO.45
1502337	5	4 - 5"	45-55	8-12	NO.39

PREMIUM MACHINE CUTTING TIPS

DESCRIPTION

High-speed oxy-propane/natural gas cutting tip with a chrome-plated shell (.088 cup depth).

DETAILS

- Minimizes kerf
- Increased cutting speeds, reduces heat input
- . High-quality cut, reduces after work
- · Used with low-cost fuel gases
- NH tips listed are not plated and have heat-resistant heavy shell

Compatible Equipment:

E-9 Tip cleaner P/N: 9000160



						HEAT N PSIG						
PART NO.	TIP SIZE	PLATE THICKNESS INCHES	CUTTING SPEED I.P.M	CUTTING OXYGEN PSIG	HIGH	LOW	PREHEAT FUEL PSIG	CUTTING OXYGEN CONSUMPTION SCFH	LOW PREHEAT OXYGEN CONSUMP- TION SCFH	PROPANE CONSUMP- TION SCFH	NATURAL GAS CONSUMP- TION SCFH	APPROXI- MATE KERF INCHES
1501310	5/0	3/16	20	40	15	8	4 oz 2	15	20 - 30	6	15	.05
1501320	4/0	1/4	20	50	15	10	4 oz 2	40	20 - 35	7	18	.06
1501330	3/0	3/8	18	75	35	10	4 oz 2	80	20 - 35	7	18	.07
1501340	2/0	1/2	18	75	35	10	4 oz 2	90	25 - 35	7	18	.07
1501350	0	3/4	15	90	35	10	4 oz 2	125	25 - 35	7	18	.08
1501360	0 1/2	11/4	14	100	35	12	4 oz 2	170	25 - 40	8	20	.09
1501370	1	2	13	100	35	12	4 oz 2	200	25 - 40	8	20	.11
1501380	1 1/2	3	9	100	35	12	4 oz 2	250	25 - 40	8	20	.12
1501390	2	4	7	100	35	12	4 oz 2	325	25 - 40	8	20	.13
1501400	2 1/2	5	6	100	35	12	4 oz 2	395	25 - 40	8	20	.14
1501410	3	6	5	100	40	30	4 oz 2	425	25 - 40	8	20	.16
1501420	4	8	5	100	40	35	4 oz 2	525	25 - 40	8	20	.20
1501430	5	9	4	90	40	30	4 oz 2	580	50 - 100	20	50	.25
1501440	5 1/2	10	4	90	40	30	4 oz 2	600	50 - 100	20	50	.25
1501120	5NH*	10	4	60	40	30	4 oz 2	600	50 - 100	20	50	.25
1501130	6NH*	11	4	60	40	30	4 oz 2	690	50 - 100	20	50	.25
1501140	7NH*	12	4	60	50	40	4 oz 2	825	50 - 100	20	50	.25
1501190	8NH*	15	3	60	50	40	4 oz 2	925	50 - 100	20	50	.30



THE HARRIS PRODUCTS GROUP Orders: 1.800.733.4043 www.harrisproductsgroup.com

⁽¹⁾ Use next size larger tip with same PSIG for contour or intricate cutting.

⁽¹⁾ Ose hext size larger by with same roof to contout or mindate cutting.

(2) For thin plate cutting use a highly carburizing preheat flame.

(3) Cutting oxygen pressures should be measured at torch entry.

(4) When using two hose machine torches set oxygen pressure at cutting oxygen PSIG above.

* NH Tips are not plated

VVCU

ECONOMICAL MACHINE CUTTING TIPS

MODEL SHOWN: 6290 VVCU

6290 MODEL

1YR USA

DESCRIPTION

High-speed oxygen propane/natural gas cutting tip with an unplated shell (.062 cup depth).

DETAILS

- Minimizes kerf
- Increased cutting speeds, reduces heat input
- High-quality cut, reduces after work
- Used with low-cost fuel gases

Compatible Equipment:

E-9 Tip cleaner P/N: 9000160



					PREHEAT O	XYGEN PSIG						
PART NO.	TIP SIZE NO.	PLATE THICKNESS INCHES	CUTTING SPEED I.P.M	CUTTING OXYGEN PSIG	HIGH	LOW	PREHEAT FUEL PSIG	CUTTING OXYGEN CONSUMP- TION SCFH	LOW PREHEAT OXYGEN CONSUMP- TION SCFH	PROPANE CONSUMP- TION SCFH	NATURAL GAS CONSUMP- TION SCFH	APPROXI- MATE KERF INCHES
1502120	5/0	3/16	20	40	15	8	4 oz2PSIG	15	30	6	15	.05
1502121	4/0	1/4	20	50	15	10	4 oz2PSIG	40	35	7	18	.06
1502122	3/0	3/8	18	75	35	10	4 oz2PSIG	80	35	7	18	.07
1502123	2/0	1/2	18	75	35	10	4 oz2PSIG	90	35	7	18	.07
1502124	0	3/4	15	90	35	10	4 oz2PSIG	125	35	7	18	.08
1502125	0 1/2	11/4	14	100	35	12	4 oz2PSIG	170	40	8	20	.08
1502126	1	2	13	100	35	12	4 oz2PSIG	200	40	8	20	.09
1502127	1 1/2	3	9	100	30	25	4 oz2PSIG	250	40	8	20	.11
1502128	2	4	7	100	30	35	4 oz2PSIG	325	40	8	20	.12
1502129	2 1/2	5	6	100	30	35	4 oz2PSIG	395	40	8	20	.13
1502130	3	6	5	100	50	40	4 oz2PSIG	425	40	8	20	.14
1502131	4	8	5	100	50	40	4 oz2PSIG	525	40	8	20	.16
1502132	5	9	4	90	50	40	4 oz2PSIG	580	100	20	50	.20

NOTES

- (1) Use next size larger tip with same PSIG for contour or intricate cutting.
- (2) For thin plate cutting use a highly carburizing preheat flame.
- (3) Cutting oxygen pressures should be measured at torch entry.
- (4) When using two hose machine torches set oxygen pressure at cutting oxygen PSIG above.





AS MANUFACTURERS STRIVE TO REDUCE OVERALL COSTS,

HARRIS CAN ASSIST IN THOSE EFFORTS.

OUR TECHNICAL TEAM IS FOCUSED ON COST REDUCTION SOLUTIONS FOR SPECIFIC APPLICATIONS IN YOUR PLANT.



PREMIUM MACHINE CUTTING TIPS FOR PROPYLENE

MODEL SHOWN: 6290-VVCP



DESCRIPTION

High speed oxygen propylene cutting tips with a chrome-plated shell (.034 cup depth). Ideal for machining cutting using propylene-based fuel gases.

DETAILS

- · Minimizes kerf
- Increases cutting speed
- · Reduces heat input
- High-quality cut reduces after work
- Uses lower-cost fuel gases

Compatible Equipment:

E-9 Tip cleaner P/N: 900160



PART NO.	TIP SIZE NO.	PLATE THICKNESS INCHES	CUTTING SPEED I.P.M	CUTTING OXYGEN PSIG	HIGH	LOW	PREHEAT FUEL PSIG	CUTTING OXYGEN CONSUMPTION	LOW PREHEAT OXYGEN CONSUMPTION	PROPYLENE CONSUMPTION SCFH	APPROX. KERF IN.
1502200	5/0	3/16	20	40	12	8	4 oz - 2	15	32	13	.05
1502202	4/0	1/4	20	50	12	8	4 oz - 2	40	32	13	.06
1502204	3/0	3/8	18	75	25	8	4 oz - 2	80	32	13	.08
1502206	2/0	1/2	18	90	25	8	4 oz - 2	90	32	13	.07
1502208	0	3/4	15	100	25	8	4 oz - 2	125	32	13	.08
1502210	0 - 1/2	11/4	14	100	25	8	4 oz - 2	170	32	13	.08
1502212	1	2	13	100	25	10	4 oz - 2	200	40	16	.09
1502214	1 1/2	3	9	100	25	10	4 oz - 2	250	40	16	.11
1502216	2	4	7	100	25	10	4 oz - 2	325	40	16	.12
1502218	2 1/2	5	6	100	30	10	4 oz - 2	395	40	16	.13
1502220	3	6	5	100	30	10	4 oz - 2	425	40	16	.14
1502222	4	8	5	100	30	10	4 oz - 2	525	40	16	.16
1502224	5	9	4	90	30	10	4 oz - 2	580	40	16	.20

NOTES:

- (1) Use next size larger tip with same PSIG for contour or intricate cutting.
 (2) For thin plate cutting use a highly carburizing preheat flame.

- (3) Cutting oxygen pressures should be measured at torch entry.

 (4) When using two hose machine torches set oxygen pressure at cutting oxygen PSIG above.



THE HARRIS PRODUCTS GROUP Orders: 1.800.733.4043 www.harrisproductsgroup.com

HEAVY CUTTING MACHINE TIPS

MODEL SHOWN: 8090

MODEL 1YR USA

DESCRIPTION

For Model 8090 Jumbo Machine Torch (see p. 138) used with propane and natural gas.* Operates on fuel pressures of 10 to 15 PSIG.

DETAILS

Construction: Screw in/Tip mix **Where Used:** For heaving cutting

8"-30



PART NO.	TIP SIZE NO.	METAL THICKNESS INCHES	SPEED INCHES PER MINUTE	OPERATING PRESSURES PSIG	ORIFICE DIA. INCHES	GAS FLOW CUBIC FEET PER HOUR
1501910	0	8 - 12	6 - 3	CUT. 0XYGEN - 30-60	5/32	600 - 1500
1501920	1	-	-	P.H. OXYGEN - 20-40	3/16	200 - 375
				PROPANE - 10-15	-	55 - 105
1501920	1	12 - 16	6 - 3	CUT. OXYGEN - 30-60	3/16	1900 - 3600
1501930	2	-	-	P.H. OXYGEN - 25-50	1/4	250 - 425
				PROPANE - 10-20	_	55 - 125
1501930	2	16 - 20	4 - 2	CUT. OXYGEN - 25-50	1/4	1900 - 3600
1501940	3	-	-	P.H. OXYGEN - 25-50	9/32	250 - 425
				PROPANE - 10-20	-	55 - 125
1501940	3	20 - 25	3 - 1½	CUT. OXYGEN - 25-50	9/32	2100 - 4400
1501950	4	-	-	P.H. OXYGEN - 25-50	5/16	250 - 425
				PROPANE - 10-20	-	55 - 125
1501950	4	0VER 25	3 - 1	CUT/ OXYGEN - 40-90	5/16	2100 - 4400
1501960	41/2	-	-	P.H. OXYGEN - 25-50	11/32	250 - 425
				PROPANE - 10-20	-	55 - 125

^{*}NOTE: Propylene style available as SPECIAL ORDER.

HEAVY-DUTY HAND CUTTING TIPS

MODEL SHOWN: 136



Propane/natural gas* cutting tips specifically for Harris Model 136 (see p. 99) cutting torches.

DETAILS

- Heavy shell with shroud
- Captive nut
- General preheat



PART NO.	MODEL NO.	DEPTH OF CUT	O ₂ PSIG	0 ₂ FLOW SCFH	FUEL PSIG	FUEL SCFH	DRILL CUT SIZE	TORCH MODEL
QC13611	136-11	12 - 19"	60 - 80	950 - 2900	8 - 15	130 - 350	3/16"	136
QC13613	136-13	19 - 28"	60 - 80	2100 - 4000	10 - 15	150 - 400	1/4"	136
QC13615	136-15	28 - 36"	80 - 100	2500 - 4800	15 - 20	180 - 450	11/32"	136

Orders: 1.800.733.4043

MODEL

1YR USA



^{*}NOT FOR USE WITH ACETYLENE.



DESCRIPTION

Propane/natural gas* cutting tips specifically for Harris Model 136 cutting torches.

DETAILS

- Low cost
- Straight bore
- Heavy preheat
- Single-piece: requires separate tip nut P/N: QC1WHP13601P

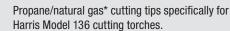


PART NO.	MODEL NO.	DEPTH OF CUT	O ₂ PSIG	0 ₂ FLOW SCFH	FUEL PSIG	FUEL SCFH	DRILL CUT SIZE	TORCH MODEL
QC14009	140-09	15"	65 - 85	1300 - 1500	12 - 15	100 - 120	5/32"	136
QC14011	140-11	19"	65 - 85	1700 - 1950	12 - 15	130 - 160	3/16"	136
QC14012	140-12	20"	65 - 85	1800 - 2250	12 - 15	165 - 180	⁷ / ₃₂ "	136
QC14013	140-13	25"	65 - 85	2100 - 2500	15 - 18	175 - 210	1/4"	136

^{*}NOT FOR USE WITH ACETYLENE.

HEAVY-DUTY HIGH SPEED MACHINE CUTTING TIPS

MODEL SHOWN: 140-HS



DETAILS

· High-speed divergent bore

DESCRIPTION

- General preheat
- Single-piece: requires separate tip nut P/N: QC1WHP13601P




PART NO.	MODEL NO.	DEPTH OF CUT	O ₂ PSIG	0 ₂ FLOW SCFH	FUEL PSIG	FUEL SCFH	DRILL SIZE	TORCH MODEL
QC140160	140-160	15"	90 - 130	2100 - 2300	12 - 15	100 - 120	-	136
QC140200	140-200	19"	90 - 130	3100 - 3500	12 - 15	130 - 160	-	136
QV140240	140-240	25"	90 - 130	4600 - 5100	12 - 15	165 - 180	-	136

*NOT FOR USE WITH ACETYLENE.

MODEL



THE HARRIS ADVANTAGE OUR MOST POPULAR WELDING & BRAZING TIPS



23A90 AND 5090

WELDING & BRAZING TIPS

- Are made from lead-free, environmentally friendly tellurium copper that has excellent machinability characteristics resulting in a higher quality tip with more precise flames.
- 2 Are swaged for more precise and consistent flames.
- 3 Use a universal mixer that fits the complete line of sizes (0-10) eliminating the extra expense of requiring a special mixer for each tip size.
- Have a metal to metal mixer contact seat virtually eliminating thread leaks and the need for thread sealants.

TIPS

ACETYLENE WELDING AND BRAZING TIPS

DESCRIPTION

Model 23A90 tips are manufactured using environmentally-friendly tellurium copper that has excellent machining properties resulting in a higher quality tip. They are swaged for more precise and consistent flames. They use a universal mixer for sizes 0-10, eliminating the expense of using a different mixer for every tip size. All 23A90 tips have a metal-to-metal seat, virtually eliminating possible leaks and the need for thread sealants.

DETAILS

Warranty: 1 year

Where Used: Fabricating,

maintenance

Compatible Equipment: C-9 Tip cleaner P/N: 9000156



			EQUAL	PRESSURE			
PART NO.	TIP SIZE NO.	METAL THICKNESS INCHES	OXYGEN PSIG	ACETYLENE PSIG	ACETYLENE SCFH *	RECOMMENDED HOSE ID **	TIP THREAD
1600840	0	1/64"	1	1	1 - 3	3/16"	²³ / ₆₄ - 26
1600850	1	1/32"	1	1	2 - 5	3/16"	²³ / ₆₄ - 26
1600860	2	3/64"	2	2	3 - 8	3/16"	²³ / ₆₄ - 26
1600870	3	1/16"	3	3	5 - 11	3/ ₁₆ "	²³ / ₆₄ - 26
1600880	4	3/ ₃₂ "	4	4	6 - 14	3/16"	²³ / ₆₄ - 26
1600890	5	1/8"	5	5	8 - 18	3/16"	²³ / ₆₄ - 26
1600900	6	3/ ₁₆ "	6	6	10 - 20	3/16"	²³ / ₆₄ - 26
600910	7	1/4"	7	7	13 - 25	3/16"	²³ / ₆₄ - 26
1600920	8	5/ ₁₆ "	8	8	16 - 32	3/ ₁₆ "	²³ / ₆₄ - 26
1600930	9	3⁄8"	9	9	20 - 37	1/4"	²³ / ₆₄ - 26
1600940	10	1/2"	10	10	24 - 42	1/4"	²³ / ₆₄ - 26
1600960	13	3/4"	13	13	30 - 50	3/8"	½ - 25
1600970	15	1"	15	15	35 - 65	3/8"	½ - 25

Observe 1/7th acetylene rule when determining gas supply.



Orders: 1.800.733.4043



THE HARRIS PRODUCTS GROUP www.harrisproductsgroup.com

^{*} Oxygen SCFH is equal to 1.1 times acetylene for neutral flame.

** Hose sizes are suitable for hoses up to 25'; for longer hoses higher pressures should be used.

ACETYLENE WELDING AND BRAZING TIPS

MODEL SHOWN: 5090

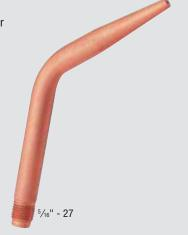
DESCRIPTION

Model 5090 tips are manufactured using environmentally-friendly tellurium copper that has excellent machining properties resulting in a higher quality tip. They are swaged for more precise and consistent flames. They use a universal mixer for sizes 0-10, eliminating the expense of using a different mixer for every tip size. All 5090 tips have a metal-to-metal mixer seat virtually eliminating the possibility of leaks and the need for thread sealants.

DETAILS

Where Used: Maintenance, metal art production, brazing

Compatible Equipment: C-9 Tip Cleaner P/N: 900156



			EQUAL P	RESSURE			
PART NO.	TIP SIZE NO.	METAL THICKNESS INCHES	OXYGEN PSIG	ACETYLENE PSIG	ACETYLENE SCFH *	RECOMMENDED HOSE ID **	TIP THREAD
1601690	0	1/64"	1	1	1 - 3	3/16"	5/16" - 27
1601700	1	1/3211	1	1	2 - 5	3/ ₁₆ "	5/16" - 27
1601710	2	3/64"	2	2	3 - 8	3/16"	5/16" - 27
1601730	3	1/16"	3	3	5 - 11	3/ ₁₆ "	5/16" - 27
1601740	4	3/32"	4	4	6 - 14	3/ ₁₆ "	5/16" - 27
1601760	5	1/8"	5	5	8 - 18	3/ ₁₆ "	5/16" - 27
1601780	6	3/ ₁₆ "	6	6	10 - 20	3/ ₁₆ "	5/16" - 27
1601800	7	1/4"	7	7	13 - 25	3/16"	5/16" - 27
1601810	8	5/16"	8	8	16 - 32	3/16"	5/16" - 27
1601830	9	3/8"	9	9	20 - 37	1/4"	5/16" - 27
1601840	10	1/2"	10	10	24 - 42	1/4"	5/16" - 27



^{*}Oxygen SCFH is equal to 1.1 times acetylene for neutral flame.

**Hose sizes are suitable for hoses up to 25'. For longer hoses, higher pressures should be used.

Observe ½th acetylene rule when determining gas supply.

1-060S MODEL 1YR WARRANT

ALTERNATE FUEL BRAZING TIPS

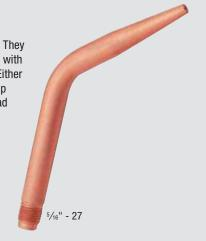
MODEL SHOWN: 5090-N

DESCRIPTION

Model 5090-N tips are manufactured using environmentally-friendly tellurium copper that has excellent machining properties resulting in a higher quality tip. They are swaged for more precise and consistent flames. They are designed for use with alternate fuels and can be used with either injector or equal pressure Mixers. Either of which will fit all 8490-N tip sizes. All 8490-N tips feature a metal to metal tip to mixer seat virtually eliminating the possibility of leaks and the need for thread sealants.

DETAILS

Where Used: Maintenance, metal art production, brazing Compatible Equipment: C-9 Tip Cleaner P/N: 900156 5090-N Tips can also be used with equal pressure mixers



		INJE	CTOR		EQUAL PRESSURE						
PART NO.	TIP SIZE NO.	OXYGEN PSIG	FUEL GAS PSIG		* NATURAL GAS SCFH	OXYGEN PSIG	PROPANE PSIG	OXYGEN SCFH	* PROPANE SCFH	THREAD SIZE	RECOMMENDED HOSE ID
1600134	3N	15	4 oz - 2 psig	10	5	2	1	20	5	⁵ /16" - 27	3/16"
1600135	5N	25	4 oz - 2 psig	13	6.5	2	1	22	5.5	⁵ / ₁₆ " - 27	3/16"
1600136	6N	25	4 oz - 2 psig	15	7.5	2	2	25	6.3	⁵ / ₁₆ " - 27	3/16"

^{*}For comparison purposes Natural Gas - 1000 BTU.CuFt, Propane - 2500 BTU/CuFt

^{**}Hose sizes are suitable for hoses up to 25'. For longer hoses, higher pressures should be used.



1390 and 1390-HA

MODEL TYR USA

DESCRIPTION

Model 1390 tips are manufactured using environmentally friendly tellurium copper that has excellent machining properties resulting in a higher quality tip. They are precision drilled for more precise and consistent flames. They use a universal separable tip tube and mixer system for tip sizes 0-10 eliminating the expense of using special mixers for each tip. All 1390 tips have a metal to metal tip contact seat virtually eliminating the possibility of leaks and the need for thread sealants.

DETAILS

Where Used: Maintenance, metal art production, brazing, etc. Compatible Equipment: C-9 Tip Cleaner P/N: 9000156

Threaded Pattern: Standard: 3/8"-24, 1390-13 and 15N - 1/2"-25



			EQUAL P	RESSURE			
PART NO.	TIP SIZE NO.	METAL THICKNESS INCHES	OXYGEN PSIG	ACETYLENE PSIG	ACETYLENE SCFH *	RECOMMENDED HOSE ID **	TIP THREAD
1600020	0	1/64"	1	1	1 - 3	3/16"	3/8" - 24
1600030	1	1/32"	1	1	2 - 5	3/16"	3/8" - 24
1600040	2	3/64"	2	2	3 - 8	3/16"	3/8" - 24
1600050	3	1/16"	3	3	5 - 11	³ / ₁₆ "	3/8" - 24
1600060	4	3/32"	4	4	6 - 14	³ / ₁₆ "	3/8" - 24
1600070	5	1/8"	5	5	8 - 18	³ / ₁₆ "	3/8" - 24
1600080	6	3/ ₁₆ "	6	6	10 - 20	³ / ₁₆ "	3/8" - 24
1600090	7	1/4"	7	7	13 - 25	³ / ₁₆ "	3/8" - 24
1600100	8	5/16"	8	8	16 - 32	³ / ₁₆ "	3/8" - 24
1600140	9	3/8"	9	9	20 - 37	1/4"	3/8" - 24
1600150	10	1/2"	10	10	24 - 42	1/4"	3/8" - 24
1600160	13	3/4"	13	13	30 - 50	3/8"	1/2" - 25
1600170	15	1"	15	15	35 - 65	3/8"	1/2" - 25
1800025	НА	Heating	5 - 10	5 - 10	35 - 52	1/4"	3/8" - 24

^{*}Oxygen SCFH is equal to 1.1 times acetylene for neutral flame.

Observe acetylene 1/rth rule when determining gas supply.

HEAVY DUTY **MEDIUM DUTY** LIGHT DUTY **EQUAL PRESSURE MIXERS EQUAL PRESSURE MIXER EQUAL PRESSURE MIXERS** FOR MODEL 43-2 HANDLE FOR MODEL 85 HANDLE FOR MODEL 16, 19 AND 50-9 HANDLES ⁵/₁₆" - 27 H-16-E E-43 D-85 23/64" - 26 H-16-2E 1/2" - 25 E3-43/(F-43) COMPATIBLE TIP TUBES -MATCH THREAD SIZE 1/2" - 25 5/16" - 27 23/64" - 26 1/2" - 25 1/2" - 25 E2-43 3/8" - 24 3/8" - 24 8593 D-50-C DC-50-CXL D-50-C12 T-43 P/N: 9003678 P/N: QCD50C12 P/N: 9100872 P/N: 9100322 P/N: 9100379 Length: 4" Length: 12" Length: 9.8" Length: 4" Length: 7"

Orders: 1.800.733.4043

NOTE: There are currently 3 different sizes of D-50-C's



^{**}Hose sizes are suitable for hoses lengths up to 25'. For longer lengths, higher pressures should be used.

ACETYLENE SEPARABLE WELDING AND BRAZING TIPS

MODEL SHOWN: 8490-1

MODEL WARRANTY WARRANTY

DESCRIPTION

The Model 8490 series separable welding and brazing tips are made of high-quality brass bar stock. The 8490 tips include a special compact multi-flame heating tip using standard mixer and tip tube combinations.

DETAILS

Where Used: Metal art, maintenance and production brazing

Compatible Equipment: C-9 Tip Cleaner P/N: 9000156



			EQUAI	. PRESSURE			
PART NO.	TIP SIZE NO.	METAL THICKNESS INCHES	OXYGEN PSIG	ACETYLENE PSIG	ACETYLENE SCFH *	RECOMMENDED HOSE ID **	TIP THREAD
1601990	2	3/6411	2	2	3 - 8	3/16"	1/4" - 27
1602010	4	3/32"	4	4	6 - 14	3/16"	1/4" - 27
1602030	6	3/16"	6	6	10 - 20	3/16"	1/4" - 27
1602060	8	5/16"	8	8	16 - 32	3/16"	1/4" - 27
1602040	6 - 65	Heating	8	8	45 - 56	1/4"	1/4" - 27

^{*}Oxygen SCFH is equal to 1.1 times acetylene for neutral flame.

Observe $\frac{1}{2}$ th acetylene rule when determining gas supply.





Orders: 1.800.733.4043

HARRIS ALIMON MELECTRIC COMBANI

THE HARRIS PRODUCTS GROUP www.harrisproductsgroup.com

^{**}Hose sizes are suitable for hoses up to 25'. For longer hoses, higher pressures should be used.

MODEL

DESCRIPTION

Model 1390-N separable brazing/heating tips are made from environmentally-friendly tellurium copper. They are designed to be used with a Harris universal tip tube and mixer system for tip sizes 2-10 and sizes 15-80N eliminating the expense of usig a special mixer for each size tip. The 1390-N series are designed with a counterbored tip end for maximum performance using alternate fuels. They are stable over an extremely broad BTU range, consequently one tip size can be used over a very wide range of joint sizes. A unique metal to metal seat reduces leaks eliminating the need for joint sealants.

DETAILS

Where Used: Production brazing, arts and crafts, HVAC, maintenance, etc. Thread Pattern: Standard - 3/8" 24 13N Through 80N and 3H-1/2"-25

Compatible Equipment:

E-9 Two-piece Tip cleaner P/N: 9000160 1390-N Tips can also be used with equal pressure mixers



1390-N



1390-B



3/8" - 24 1390-H

		INJECTOR*				EQUAL PRESSURE					
PART NO.	TIP SIZE	OXYGEN PSIG	INJECTOR FUEL GAS PSIG	OXYGEN SCFH	NATURAL GAS SCFH	OXYGEN PSIG	PROPANE PSIG	OXYGEN SCFH	PROPANE SCFH	THREAD SIZE	RECOMMENDED Hose ID
1600180	2N	15	4 oz to 2 PSIG	6	3	2	1	12	3	3⁄8" - 24	3/16"
1600190	3N	15	4 oz to 2 PSIG	10	5	2	1	20	5	¾" - 24	3/16"
1600200	4N	20	4 oz to 2 PSIG	12	6	2	1	20	5	3/8" - 24	3/16"
1600210	5N	25	4 oz to 2 PSIG	13	6.5	2	1	22	5.5	3/s" - 24	3/16"
1600220	6N	25	4 oz to 2 PSIG	15	7.5	2	2	25	6.3	3/8" - 24	3/ ₁₆ "
1600230	7N	30	4 oz to 2 PSIG	20	10.5	3	2	30	7.5	3/8" - 24	1/4"
1600240	8N	30	4 oz to 2 PSIG	25	12.5	3	2	35	7.8	3/8" - 24	1/4"
1600250	9N	35	4 oz to 2 PSIG	30	15	4	3	40	10	3/s" - 24	1/4"
1600260	10N	40	4 oz to 2 PSIG	35	17.5	4	3	45	11.2	3/8" - 24	1/4"
1600270	13N	40	4 oz to 2 PSIG	60	30	7	4	100	25	1/2" - 25	3/8"
1600280	15N	45	4 oz to 2 PSIG	65	32.5	12	8	150	38	1/2" - 25	3/8"
1600290	20N	50	4 oz to 2 PSIG	185	92.5	15	12	200	50	1/2" - 25	3/8"
1600300	30N	50	4 oz to 2 PSIG	200	100	18	14	225	56	1/2" - 25	3/8"
1600310	80N	60	4 oz to 2 PSIG	215	107.5	20	16	250	63	1/2" - 25	3/8"
1800020	1390-H Heating	50	4 oz to 2 PSIG	40 - 128	12 - 40	25 - 30	5 - 10	48 - 160	12 - 40	3/8" - 24	1/4"
1800098	1390-3H Heating	50	4 oz to 2 PSIG	90 - 250	20 - 65	30	15	250	63	1/2" - 25	3/8"
1800015	1390-B Heating	50	4 oz to 2 PSIG	40 - 128	12 - 40	25 - 30	5 - 10	48 - 160	12 - 40	3/8" - 24	1/4"

Orders: 1.800.733.4043

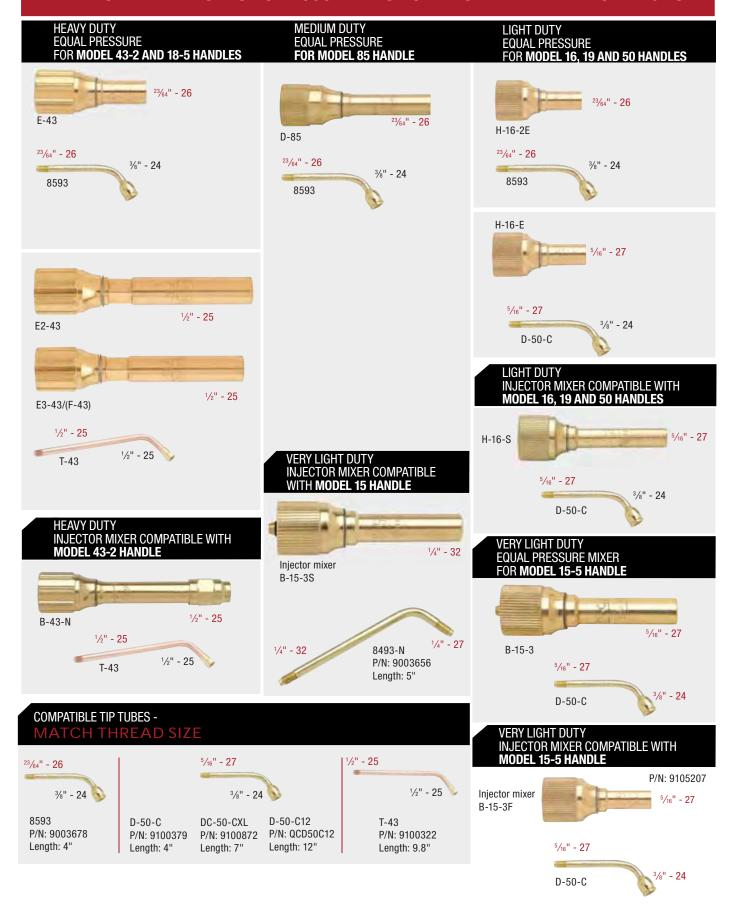
*NOTE: Low-pressure injector-type mixers

PERFORMANCE FOCUS

1390-N **BRAZING TIPS AND TIP TUBE ADVANTAGES**

- 1390-N tips are designed with a counter-bored tip end for maximum performance using alternate fuels. They produce flames that are stable over an extremely broad BTU range. One tip size can cover a very wide range of joint sizes.
- The 1390-N tips and tip tubes use a special universal size mixer covering a broad range of sizes. This unique design reduces initial equipment costs and storage space requirements.
- The mass of the bell-shaped tip tubes for the 1390 series tips help dissipate much of the reflective heat from the flame, allowing the tip tube to run cooler and last longer.
- The 1390-N brazing equipment also includes special compact multi-flame heating tips that can produce up to 100,000 BTUs using the standard mixer and tip-tube configuration.

MIXERS AND TIP TUBES FOR 1390-N TIPS FOR PROPANE AND NATURAL GAS





N-0678

DESCRIPTION

The Model 8490-N series separable brazing tips are made of high-quality brass bar stock. The 8490-N series tips are designed with a counter bored tip end for maximum performance with alternate fuels. They are stable over a broad BTU range, consequently, one tip size can be used over a wide range of joint sizes. The 8490-N series includes a special multi-flame heating tiip, Model 8490-6-65.

DETAILS

Where Used: Production brazing, maintenance, arts and crafts, HVAC, etc.

Compatible Equipment: E-9 Two-piece tip cleaner P/N: 9000160 8490-N Tips can also be used with equal pressure mixers.



INJECTOR*			EQUAL PRESSURE								
PART NO.	MODEL NO.	OXYGEN PSIG	FUEL GAS PSIG	OXYGEN SCFH	NATURAL GAS SCFH	OXYGEN PSIG	PROPANE PSIG	OXYGEN SCFH	PROPANE SCFH	THREAD SIZE "F"	HOSE ID
1602090	4N	20	4 oz 2 lbs	12	6	2	1	8	2	1/4" - 27	3/ ₁₆ "
1602100	5N	25	4 oz 2 lbs	13	6.5	2	1	10	2.5	1/4" - 27	3/ ₁₆ "
1602110	6N	25	4 oz 2 lbs	15	7.5	3	1	12	3	1/4" - 27	³ / ₁₆ "
1602120	7N	30	4 oz 2 lbs	20	10.5	4	1	20	4	1/4" - 27	1/4"
1602130	8N	30	4 oz 2 lbs	25	12.5	5	2	24	6	1/4" - 27	1/4"
1602040	6-65 (heating)	50	4 oz 2 lbs	30	15	8	8	30	8	1/4" - 27	1/4"

^{*}NOTE: Low-pressure F injector-type mixers





MEDIUM DUTY INJECTOR MIXER COMPATIBLE WITH

MODEL 16, 19, 50-9 AND 50-10



Injector mixer H-16-S

H-16-E

VERY LIGHT DUTY EQUAL PRESSURE MIXERS FOR **MODEL 15-5 HANDLE**



VERY LIGHT DUTY INJECTOR MIXER COMPATIBLE WITH MODEL 15 HANDLE



B-15-3S

Orders: 1.800.733.4043

VERY LIGHT DUTY INJECTOR MIXER COMPATIBLE WITH MODEL 15-5 HANDLE

Injector mixer B-15-3F P/N: 9105207

COMPATIBLE TIP TUBES MATCH THREAD SIZE



ALTERNATE FUEL HEAVY HEATING TIPS

MODELS SHOWN: 2290-H & HPMs

2290 MODEL

ΨŚĀ

DESCRIPTION

Model 2290 heating tips are capable of producing more than 1 million BTU per hour using low-cost, readily available, safe alternate fuels. They are available in five sizes. Each size is adjustable over a broad heat range.

DETAILS

Warranty: 1 year

Where used: Fabrication,

 $ship building, \, etc. \,$

Related items:

Adaptors P/N: 2373-9000738

P/N: 2357-9000734 P/N: 2327-9000720 P/N: 2543-9000584





			PROP	ANE & NATURAL GAS		PROPYLENE
HANDLE MODEL NO.	MIXER MODEL NO.	MIXER PART NO.	MODEL NO.	PART NO.	MODEL NO.	PART NO.
43-2	E2-43	9100314	2290-1H	1800130	2290-1HPM	1800136
43-2	E2-43	9100314	2290-2H	1800140	2290-2HPM	1800146
43-2	E2-43	9100314	2290-3H	1800150	2290-3HPM	1800156
43-2	E3-43 (or F-43)	9100316	2290-4H	1800160	2290-4HPM	1800166
43-2	E3-43 (or F-43)	9100316	2290-5H	1800170	2290-5HPM	1800176


2290-H and HPM PERFORMANCE DATA

2290-H ID HPM	OXYGEN PSIG	OXYGEN SCFH	FUEL GAS PSIG	FUEL GAS SCFH	PROPANE	PROPYLENE	MAPP®	NATURAL GAS
		CLASSIC	F43 MIXER			BTU/HR. R	ATING	
Tip Size	10	160	4	40	103,000	95,000	96,000	65,000
NO.1	25	320	12	80	205,000	190,000	192,000	130,000
Tip Size	15	220	7	55	141,000	130,000	132,000	90,000
NO.2	45	520	22	130	333,000	308,000	312,000	212,000
Tip Size	25	340	8	85	218,000	201,000	204,000	139,000
NO.3	70	920	25	230	590,000	545,000	552,000	375,000
Tip Size	50	640	10	160	410,000	379,000	384,000	216,000
NO.4	110	1,300	30	325	833,000	770,000	780,000	530,000
Tip Size	60	720	14	180	461,000	427,000	432,000	293,000
NO.5	135	1,600	40	400	1,025,000	950,000	960,000	652,000

NOTES: 1. For maximum flow and BTU output use %" hose.

2. On continuous duty, withdrawal manifolding of cylinders may be required.

COUPLINGS & ADAPTORS



Multiple arrangements of 2290-H Heating Tips can be assembled using Harris coupling 2327, nipple 2357 and standard 3" pipe fittings when wider bands of heat are necessary. Capacity of 43-2 heating torch is 5 N0.1-H tips. Use coupling 2543-3 to couple 2393 Tip Tubes for extended reach. For extended tube and tip life, use adaptor 2357-3.

2393 HEATING TIP TUBES

23/3 HE	II IODES	
PART NO.	MODEL NO.	LENGTH
1800200	2393-1F	36" Curved
1800210	2393-2F	28" Curved
1800220	2393-3F	15" Curved
1800230	2393-4F	10½" Curved
1800241	2393-F	60" Curved
1800240	2393-5F	36" Straight
1800211	2393-2F	28" Straight
1800221	2393-3F	15" Straight
1800231	2393-4F	10½" Straight
1800206	2393-6F	48" Straight

1/2"-25(M) X 1/2"-25(M)





Orders: 1.800.733.4043



142 TIPS

2290 H TIPS FOR PROPANE OR NATURAL GAS

FOR EQUAL (POSITIVE) **PRESSURE** MIXING **SYSTEMS**











Length 3.06"

Length 3.06"

-1.33" dia. -

Length 3'

Length 3.18'

Length 3.18"

PART	MODEL	OXYGEN PRESSURE	PROPANE PRESSURE	FLAME CONE	OXYGEN	PROPANE
NUMBER	Number	PSIG	PSIG	LENGTH	CFH	CFH
1800130	2290 1-H	10 - 25	4 - 12	1/4" - 3/4"	160 - 320	40 - 80
1800140	2290 2-H	15 - 45	7 - 22	1/4" - 3/4"	220 - 520	55 - 130
1800150	2290 3-H	25 - 70	8 - 25	1/4" - 1"	340 - 920	85 - 230
1800160	2290 4-H	50 - 110	10 - 30	1/4" - 1"	640 - 1300	160 - 325
1800170	2290 5-H	60 - 135	14 - 40	5/16" - 1-1/4"	720 - 1600	180 - 400

2290 HPM TIPS FOR PROPYLENE

FOR EQUAL (POSITIVE) **PRESSURE** MIXING









Length 2.60"

2H-PM Length 2.62"

Length 2.62"

SYSTEMS


PART NUMBER	MODEL Number	OXYGEN PRESSURE PSIG	PROPYLENE PSIG	FLAME CONE LENGTH	OXYGEN CFH	PROPYLENE CFH
1800136	1H-PM	10 - 25	4 - 12	1/4" - 3/4"	160 - 320	40 - 80
1800146	2H-PM	15 - 45	7 - 22	1/4" - 3/4"	220 - 520	55 - 130
1800156	3H-PM	25 - 70	8 - 25	1/4" - 1"	340 - 920	85 - 230
1800166	4H-PM	50 - 110	10 - 30	1/4" - 1"	640 - 1300	160 - 325
1800176	5H-PM	60 - 135	14 - 40	5/16" - 1-1/4"	720 - 1600	180 - 400

When using natural gas, fuel flow rates of Propane or Propylene will double. BTU/CU.FT. - Propane = 2560 • Propylene = 2370 • Nat. GAS = 1000 For LPG cylinder withdrawal rates see chart on next page.

USE MODEL 43-2 HANDLE, PN: 1401150 • MODEL V-315C, PN: 1400315 FOR 2290 H & HPM HEATING TIPS

HARRIS 2393 TIP TUBE

PART #	MODEL#	LENGTH	STYLE	THREAD
1800200	2393-1F	36"	"Curved" 70°	½" - 25
1800210	2393-2F	28"	"Curved" 70°	½" - 25
1800220	2393-3F	16"	"Curved" 70°	½" - 25
1800230	2393-4F	10½"	"Curved" 70°	1/2" - 25
1800241	2393-F	60"	"Curved" 70°	1/2" - 25
1800240	2393-5F	36"	"Straight" 180°	½" - 25
1800211	2393-2F	28"	"Straight" 180°	½" - 25
1800221	2939-3F	16"	"Straight" 180°	½" - 25
1800231	2393-4F	10½"	"Straight" 180°	1/2" - 25
1800206	2393-6F	48"	"Straight" 180°	1/2" - 25



HARRIS EQUAL (POSITIVE PRESSURE) MIXERS

PART	HARRIS® MODEL	MAX CAPACITY				
NUMBER	NUMBER	OXYGEN	LPG	V-SERIES®		
9100316	E3-43	1600 CFH	400 CFH	V-W-3		
9100314	E2-43	920 CFH	230 CFH	V-W-2		



HARRIS INJECTOR (LOW PRESSURE) MIXERS

PART	HARRIS® MODEL	MAX (CAPACITY	
NUMBER	NUMBER	OXYGEN	LPG	
9100306	R-43-N	920 CFH	230 CEH	





WITHDRAWAL RATE OF LPG FROM 100 LB CYLINDER

Temperature in °F

PERCENTAGE OF FULL CYL.	0	20	40	60	70
100	45	67	85	110	120
90	42	61	80	99	110
80	38	55	72	86	95
70	33	49	64	80	86
60	30	43	56	70	77
50	26	38	50	62	67
40	22	32	42	52	56
30	18	26	34	43	47
20	14	20	27	33	37
10	11	15	20	24	26
		Withdra	awal rates i	n SCFH	

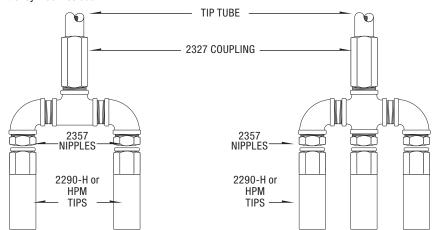
All though Chart is specifically for Propane fuel gas it can be used to closely approximate rates for other LPG liquid petroleum gases such as Propylene and Propane blend

2290 H & HPM MULTIPLE HEATING TIPS ASSEMBLIES

For special heating tip assemblies featuring multiple heating tips, Harris recommends the Harris Model 43-2 handle, E3-43 mixer, 2393 tip tubes, 2290 heating tips, model 2327 couplings and Model 2357 nipples. These Harris parts and standard 1/4" NPT steel pipe and couplings can be used to create special multiple heating tip assemblies (example shown below) with certain restrictions.

.....

- Use only tips specified for the gas being used.
- Multiple tips must be the same size to insure equal flame length.
- Maximum BTU output or fuel gas flow cannot exceed the flow capacity listed for the mixer being used.
- Operating /Lighting procedures: Same as those for single heating tips.
- Maximum aggregate fuel flow capacity should not exceed 400 SCFH of LPG.
- Calculate total fuel requirements by multiplying number of tips by individual tip flow rate from tip charts.
- Total assembly flow rate requirements may necessitate manifolding of multiple cylinders to insure safe equipment operation and to control cylinder residual.



COUPLINGS & ADAPTORS



Orders: 1.800.733.4043

Note: For extended tube and tip life, use tip adaptor - 2357-3

THE HARRIS PRODUCTS GROUP www.harrisproductsgroup.com

144 TIPS

SERIES

ACETYLENE HEATING TIPS AND ASSEMBLIES

MODELS SHOWN:
"J" & "H"



DESCRIPTION


The Model "J" heating tips are a single-piece, all copper tip tube and tip combination specifically used for oxygen acetylene heating applications. The Model "H" series heating tips are a tip tube, tip and mixer combination that are available for the most popular Harris torch handles.

DETAILS

Warranty: 1 year

Where used: Fabrication, shipbuilding, maintenance, etc. Related items: C-9 Tip cleaner

P/N: 9000156



TORCH A	AND MIXER	MIXER	"J" SER	IES TIP LESS MIXER	"H" SERIES TI	P ASSEMBLY WITH MIXER
HANDLE MODEL NO.	MIXER MODEL NO.	PART NO.	MODEL NO.	PART NO.	MODEL NO.	PART NO.
43-2	E-43	9100312	J-63-1	1800710	H-63-1	1800810
43-2	E-43	9100312	J-63-2	1800720	H-63-2	1800820
43-2	E2-43	9100314	J-63-3	1800730	H-63-3	1800830
43-2	E2-43	9100314	J-63-4	1800740	H-63-4	1800840
43-2	E3-43	9100316	J-43-5	1800117	H-43-5	1800115
V-315-C	V-W	9105214	J-63-1	1800710	-	-
V-315-C	V-W	9105214	J-63-2	1800720	-	-
V-315-C	V-W-2	9105217	J-63-3	1800730	-	-
V-315-C	V-W-2	9105217	J-63-4	1800740	-	-
V-315-C	V-W-3	9105220	J-63-5	1800117	_	-
85	D-85	9100614	J-63-1	1800710	H-85-1	1800500
85	D-85	9100614	J-63-2	1800720	H-85-2	1800510
16 or 19-6	H-16-E	9100096	J-16-1	1800102	H-16-1	1800100
16 or 19-6	H-16-E	9100096	J-16-2	1800112	H-16-2	1800110
16 or 19-6	H-16-2E	9100787	J-63-1	1800710	-	-
16 or 19-6	H-16-2E	9100787	J-63-2	1800720	-	-
V-100C	V-W-1	9105213	J-63-1	1800710	-	-
V-100C	V-W-1	9105213	J-63-2	1800720	-	-

			OXY-ACETYLENE	EQUAL PRESSURE	ACETYLI	ENE SCFH ³	HEAT OUTF	PUT BTU/HR4
TIP SIZE NO.	HOLE PATTERN Drawing	ORIFICE (NUMBER) & SIZE	MIN PSIG1	MAX PSI ²	MIN FLOW	MAX FLOW	MIN	MAX
1	(° ° ° ° ° ° ° ° ° ° ° ° ° ° ° ° ° ° °	NO.60(6) (.040)	2	6	20	35	29,500	51,500
2		NO.60(8) (.040)	3	7	30	50*	44,000	74,000
3	(°°°) (°°°°)	NO.56(8) (.0465)	4	8	50*	80*	74,000	118,000
4	(°°°°)	NO.56(12) (.065)	8	15	80*	140*	118,000	206,500
5		NO.52(13) (.0635)	0xy-12 Acet-8	0xy-20 Acet-15	160*	300*	236,000	442,500

Orders: 1.800.733.4043

^{*}Caution: Exceeds the withdrawal capacity of one standard 320 CF acetylene cylinder 1/7th Rule



THE HARRIS PRODUCTS GROUP www.harrisproductsgroup.com

¹Minimum pressure – neutral flame with no flame blow-off (lowest stable flame)

²Maximum pressure – neutral flame with no flame pop-out (highest stable flame)

³Acetylene flow shown – oxygen flow theoretically 1.1 of acetylene for neutral flame

 $^{^4}$ Heat output calculated with 1,475 BTU/cu.ft. NOTE: Hose size recommendations – 4 " ID for sizes 1 and 2; 4 " ID for sizes 3, 4 and 5

MODEL

FLAME CLEANING HEADS

DESCRIPTION

Model RBA flame cleaning heads are designed specifically for cleaning rust, mill scale and paint from metal surfaces prior to welding, painting, etc. They can also be used for general surface heating or spalling using oxy-acetylene⁽¹⁾. Features steel-scraping plate on either side of the tip.

DETAILS

Warranty: 1 year

Where used: Flame cleaning

and general heating

Related items: Tip tubes select from 2393 chart below



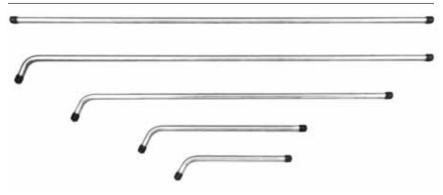
RECOM	MENDED	DED MIXER FLAME CLEANING HEAD			GAS PRESSURES PSIG MIN-MAX			GAS FLOWS SCFH ⁽¹⁾	
HANDLE MODEL NO.	MIXER MODEL NO.	MIXER PART NO.	MODEL NO.	PART NO.	WIDTH	OXYGEN	ACETYLENE	OXYGEN	ACETYLENE
	E3-43	9100312	RBA-2	1800440	2"	6 - 10	6 - 10	29 - 40	25 - 35
43-2	or	or							
	E2-43	9100314	RBA-4	1800450	4"	10 - 12	10 - 12	55 - 59	49 - 53
	V-W-3	9105220	RBA-2	1800440	2"	6 - 10	6 - 10	29 - 40	25 - 35
V-315-C	or	or							
	V-W-2	9105217	RBA-4	1800450	4"	10 - 12	10 - 12	55 - 59	49 - 53

2393 HEATING TIP TUBES

PART NO.	MODEL NO.	LENGTH	STYLE	THREAD
1800200	2393-1F	36"	"Curved" 70°	1/2" - 25
1800210	2393-2F	28"	"Curved" 70°	1/2" - 25
1800220	2393-3F	15"	"Curved" 70°	1/2" - 25
1800230	2393-4F	10½"	"Curved" 70°	1/2" - 25
1800241	2393-F	60"	"Curved" 70°	1/2" - 25
1800240	2393-5F	36"	"Straight" 180°	1/2" - 25
1800211	2393-2F	28"	"Straight" 180°	1/2" - 25
1800221	2939-3F	15"	"Straight" 180°	1/2" - 25
1800231	2393-4F	10½"	"Straight" 180°	1/2" - 25
1800206	2393-6F	48"	"Straight" 180°	1/2" - 25

Orders: 1.800.733.4043

2393 TIP TUBE 1/2" - 25(M) X 1/2" - 25(M)



For additional heating tip adaptors and instructions refer to page 101 or page 127.

THE HARRIS PRODUCTS GROUP www.harrisproductsgroup.com

146 **TIPS**

⁽¹⁾ Multiply acetylene SCFH times 1470 to calculate BTU/Hr Observe % th" rule of acetylene when determining acetylene supply required.

MODEL SHOWN: RBP-43-2, 4 & 6w

MODEL

DESCRIPTION

FLAME CLEANING HEADS

Model RBP flame cleaning heads are designed specifically for removing rust, paint and mill scale from metal surface before welding, painting, etc. They are also used for general surface heating and spalling using oxy-propane or natural gas. Features steel scraping plates on either side of tip.

DETAILS

Duty: Heavy

Related items: Select 2393 tip tube length and style from chart




CLEAN	CLEANING HEAD OXYGEN		FUEL		BTU PER HOUR (PROPANE)				
PART NO.	MODEL NO.	TIP WIDTH	RECOMMEN HANDLE	DED MIXER	PSIG MIN/MAX	SCFH MIN/MAX	PSIG MIN/MAX	SCFH MIN/MAX	MIN/MAX
1800470	RBP-43-2	2"	43-2	E3-43 or E2-43	5 - 10	90 - 120	4 - 8	27 - 38	69,200 - 97,395
1800480	RBP-43-4	4"	43-2	E3-43 or E2-43	10 - 22	225 - 300	6 - 1 2	65 - 88	166,600 - 225,544
1800490	RBP-43-6	6"	43-2	E3-43 or E2-43	25 - 55	490 - 640	10 - 20	106 - 146	271,700 - 374,200
1800470	RBP-43-2	2"	V-315-C	V-W-2 or V-W-3	5 - 10	90 - 120	4 - 8	27 - 38	69,200 - 97,395
1800480	RBP-43-4	4"	V-315-C	V-W-2 or V-W-3	10 - 22	225 - 300	6 - 12	65 - 88	166,600 - 225,544
1800490	RBP-43-6	6"	V-315-C	V-W-2 or V-W-3	25 - 55	490 - 640	10 - 20	106 - 146	271,700 - 225,544

To calculate BTU/hr using Propylene, multiply fuel gas flow by 2375. To calculate BTU/hr using Natural Gas, multiply BTU/hour by 1000.

2393 HEATING TIP TUBES

PART NO.	MODEL NO.	LENGTH	STYLE	THREAD
1800200	2393-1F	36"	"Curved" 70°	½" - 25(M)
1800210	2393-2F	28"	"Curved" 70°	½" - 25(M)
1800220	2393-3F	15"	"Curved" 70°	½" - 25(M)
1800230	2393-4F	10½"	"Curved" 70°	½" - 25(M)
1800241	2393-5F	60"	"Curved" 70°	½" - 25(M)
1800240	2393-1F	36"	"Straight" 180°	½" - 25(M)
1800211	2393-2F	28"	"Straight" 180°	½" - 25(M)
1800221	2393-3F	15"	"Straight" 180°	½" - 25(M)
1800231	2393-4F	10½"	"Straight" 180°	½" - 25(M)
1800206	2393-5F	48"	"Straight" 180°	½" - 25(M)

2393 TIP TUBES 1/2" - 25(M) X 1/2" - 25(M)



Orders: 1.800.733.4043

For additional heating tip adaptors and instructions refer to page 101 or page 127.



900EL

ALTERNATE FUEL SPECIALTY TIPS

MODELS SHOWN: 6290-GG & H-62-1P

DESCRIPTION

Model 6290 alternate fuel specialty tips are designed to allow additional performance from our straight cutting torches. Applications like heating, rivet washing, rivet cutting, gouging and extended reach cutting can be performed using standard cutting torches eliminating the need for separate handles, tip tubes etc. Tips are designed for use with alternate fuels.* Especially useful where storage space is at a premium.



DETAILS

Duty: Heavy

Where used: Metal heating, beam cutting and weld repair

Related items: 62-5F, 62-5SSF and 98-6 torches

Additional 6290 Tips

6290-NFFL 6290-NFW 6290-NFFR



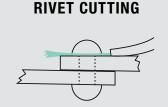


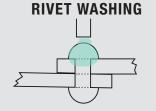
HEATING, CUTTING	AND WASHING TIPS				FU	EL PSIG
PART NO.	MODEL NO.	APPLICATION	0 ₂ PSIG	0 ₂ FLOW SCFH	EQUAL PRESSURE	INJECTOR
9100516	H-62-1P	HEATING TIP	45	160*	5 - 15	4 oz. 2 lbs. PRESSUF
9100518	H-62-2P	HEATING TIP	50	220*	5 - 15	4 oz. 2 lbs. PRESSUF
9100520	H-62-3P	HEATING TIP	55	340*	5 - 15	4 oz. 2 lbs. PRESSUF
1501090	6290-NFFR	RIVET CUTTING	45	-	-	4 oz. 2 lbs. PRESSUF
1501100	6290-NFW	RIVET WASHING	50	-	_	4 oz. 2 lbs. PRESSUF
1501110	6290-8NFW	RIVET WASHING	50	-	_	4 oz. 2 lbs. PRESSUF
1501054	6290-0NFFL	8" CUTTING TIP	80	75 - 100	5 - 15	4 oz. 2 lbs. PRESSUF
1501055	6290-1NFFL	8" CUTTING TIP	80	100 - 150	5 - 15	4 oz. 2 lbs. PRESSUF
1501053	6290-2NFFL	8" CUTTING TIP	80	175 - 200	5 - 15	4 oz. 2 lbs. PRESSUF
1501051	6290-4NFFL	8" CUTTING TIP	80	350 - 400	5 - 15	4 oz. 2 lbs. PRESSUF
1501052	6290-6NFFL	8" CUTTING TIP	80	500 - 650	5 - 15	4 oz. 2 lbs. PRESSUF
PROPANE GOUGING TIPS		GOUGE SIZE				
1500940	6290-1GG	1/8" - 1/4" WIDE	35	-	5 - 15	4 oz. 2 lbs. PRESSUF
1500950	6290-2GG	3/16" - 3/8" WIDE	50	-	5 - 15	4 oz. 2 lbs. PRESSUF
1500960	6290-3GG	1/4" - 1/2" WIDE	50	-	5 - 15	4 oz. 2 lbs. PRESSUF
PROPYLENE GOUGING TIPS		GOUGE SIZE				
1500944	6290-1GGM	1/8" - 1/4" WIDE	35	-	5 - 15	4 oz. 2 lbs. PRESSUF
1500954	6290-2GGM	3/16" - 3/8" WIDE	50	-	5 - 15	4 oz. 2 lbs. PRESSUF
1500964	6290-3GGM	1/4" - 1/2" WIDE	50	_	5 - 15	4 oz. 2 lbs. PRESSUF

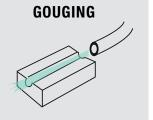
For maximum performance use straight torch NOT FOR USE WITH ACETYLENE.



148







A LINCOLN ELECTRIC COMPANY

TIPS
Orders: 1.800.733.4043
THE HARRIS PRODUCTS GROUP www.harrisproductsgroup.com

^{*} Fuel SCFH - Oxy: Fuel ratio at neutral should be - Natural Gas 1.5:1, Propane 3.7:1, Propylene: 2.6:1

ACETYLENE SPECIALTY TIPS FOR HARRIS CUTTING TORCHES

MODEL SHOWN: 6290-G, -HA & -R

DESCRIPTION

Acetylene tips are made available to add more versatility to the Harris cutting torch line. Specialty tips allow the use of existing torches to heat gouge and rivet cut without the need to purchase additional equipment.

DETAILS

Duty: Heavy*

Where used: Metal heating, gouging, rivet cutting







6290-G

6290-HA**

6290-R

					FUEL PSIG	
PART NO.	MODEL NO.	APPLICATION	O ₂ PSIG	O ₂ FLOW SCFH	EQUAL PRESSURE	FUEL SCFH
1500910	6290-1G	GOUGE - 1/8" - 1/4"	35	_	5 - 15	_
1500920	6290-2G	GOUGE - 3/16" - 3/8"	50	-	5 - 15	_
1500930	6290-3G	GOUGE - 1/4" - 1/2"	50	-	5 - 15	-
1501290	6290-R	RIVET CUTTING	45	-	5 - 15	-
1800495	6290-1HA	HEATING	12	90	5 - 15	28 ***
1800496	6290-2HA	HEATING	14	170	5 - 15	40 ***

^{*}For maximum performance Harris recommends the use of tips only with straight cutting torches.

^{**6290-}HA cannot be used with "V" Series torches.
*** Estimated MAXIMUM

CAN'T FIND THE BRAZING EQUIPMENT YOU LIKE? CHECK OUT OUR CUSTOM BRAZING

EQUIPMENT SOLUTIONS

Contact your Harris Products Group Representative in your area: 1-800-241-0804



MODEL 50-10P PISTOL TORCH

It is an ergonomically designed, full featured Model 50-10P automatic torch with a pistol grip. The new design retains all the features of the original Model 50-10P but with greater operator comfort to help eliminate the unnatural hand position that causes fatigue and often results in carpal tunnel syndrome.

The original Harris Model 50-10P automatic torch handles feature a unique gas control system to reduce operating cost and improve safety and convenience. The thumb operated on/off gas control and adjustable pilot light eliminates relighting and flame readjustment each time the torch is used. The on/off feature can be used for welding, brazing and heating.

TIPS



MODEL 19-6AP PISTOL TORCH

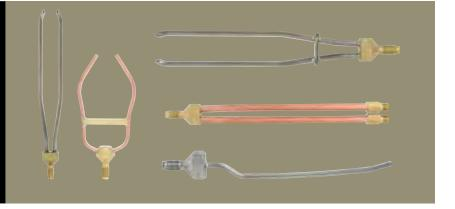
The newly designed Model 19-AP Pistol torch is an ergonomically designed, light weight, front valve medium duty torch for welding, brazing and heating. The pistol grip, "A" class hose fittings and light weight are for operator comfort and to help eliminate the unnatural hand position that causes fatigue and often results in carpal tunnel syndrome.

The Model 19-6AP also features silver brazed twin tube construction and front valves for more precise control while welding, soldering and brazing. The 19-6AP is suitable for use with any fuel gas.

CUSTOM BRAZING TIPS TO MEET YOUR SPECIFICATIONS

Contact your Harris Products Group Representative in your area: 1-800-241-0804

150



DUCTS GROUP etsgroup.com

Orders: 1.800.733.4043 THE HARRIS PRODUCTS GROUP
www.harrisproductsgroup.com

KITS

WHAT'S YOUR STYLE?

HARRIS OFFERS THREE STYLES OF KITS.

Harris Combination Kits are equipped with a handle, cutting attachment, welding/brazing mixer and cylinder regulators. These kits contain all the basic equipment necessary to cut, weld/braze and heat. Choose kits with or without accessories such as hose, striker, goggles/glasses, tool bag, etc. Deluxe kits include a selection of welding/brazing tips and "Plus" kits include a multi-flame heating tip. Combination kits are available for use with acetylene specific, all gases or alternate fuels (LPG). Alternate fuel combination kits generally do not include a welding/brazing mixer or tips. These kits are available in both Harris® "Classic" and "V"-Series® designs.

Cutter Pac® Kits are equipped with a straight cutting torch and cylinder regulators. The Cutter Pac® kits are specifically for cutting and specialty cutting/heating applications. Order the Cutter Pac® Kits by specific gas type (acetylene, propane, propylene, LPG, or all fuel gases). These kits are available in both Harris® "Classic" and "V"-Series® designs.

Port-A-Torch® Kits are generally combination-style kits including a cylinder tote putting an emphasis on portability and convenience. All Port-A-Torch® Kits come equipped with torch handle, cutting attachment, mixer, regulators, hose and other accessories including cutting and welding tips. They can be ordered with or without cylinders.



Orders: 1.800.733.4043

151

ΨŠÄ

COMBINATION KITS-ALL FUEL GASES

MODEL SHOWN: 43425-510 DXL

DESCRIPTION

This combination Pipeliner® Classic standard kit contains all the major components needed for cutting, welding, brazing and heating using all fuel gases. As supplied, the outfit is capable of cutting up to a 1" plate and welding up to a 1/8"plate. The outfit can also cut up to a 5" plate and weld up to a 1" plate with optional larger tips.

DETAILS

Capacity: Cuts to 1" (25.4mm) plate with supplied tips. Cuts to 5" (127.0mm) plate with larger tips.

Welds to 1/8" (3.2mm) plate with supplied tips. Welds to 1" (25.4mm) plate with larger tips.

Regulator Seat: One-piece encapsulated seat design with internal filter and PTFE Teflon® seat

Mixer Type: Equal pressure

Handle equipped with: FlashGuard®

Check Valves

Warranty: 7 years - Regulator; 1 year - All

other components



		TORCH			CUTTING	WELDING/	REGULA	TORS		
PART NO.	MODEL NO.	HANDLE	MIXER	CUTTING TIP			OXYGEN	FUEL	ACCESSORIES	WEIGHT
4403236	43425-300 DLX	43-2	E-43	6290-1AC	73-3	23A90-5	425-125-540	425-15-300	• Goggles • Striker	18.9 lbs./
4403235	43425-510 DLX	43-2	E-43	6290-1AC	73-3	23A90-5	425-125-540	425-15-510	• 20' x ¼" Hose • Tool Bag	8.57 kg.
4403237	43425-300 STD	43-2	E-43	6290-1AC	73-3	23A90-5	425-125-540	425-15-300	• Tool Bag	17.6 lbs./ 7.98 kg.
4403234	43425-510 STD	43-2	E-43	6290-1AC	73-3	23A90-5	425-125-540	425-15-510	• Tool Bag	17.6 lbs./ 7.98 kg.

CLASSIC COMBINATION STEELWORKER ALL FUELS/ACETYLENE

WSA

COMBINATION KITS-ALL FUEL GASES

MODEL SHOWN: 8525GX-300 DXL

DESCRIPTION

This combination Steelworker® Classic deluxe kit contains all the major components needed for cutting, welding, brazing and heating using all fuel gases. As supplied, the outfit is capable of cutting up to a 1" plate and welding up to a 1/8" plate. The outfit can also cut up to a 5" plate and weld up to a 1/2" plate with optional larger tips.

DETAILS

Capacity: Cuts to 1" (25.4mm) plate with supplied tips. Cuts to 5" (127.0mm) plate with larger tips.

Welds to 1/8" (3.2mm) plate with supplied tips. Welds to 1" (25.4mm) plate with larger

tips.

Duty: Medium **Gauges:** 2.5" Steel

Regulator Seat: One-piece encapsulated seat design with internal filter and PTFE Teflon® seat

Mixer Type: Injector

Handle equipped with: FlashGuard®

Orders: 1.800.733.4043

Check Valves

Warranty: 7 years - Regulator; 1 year - All

other components



		TOPOU	TORCH CUTTING BRAZING		WELDING/	REGUL	ATORS			
PART NO.	MODEL NO.	HANDLE	MIXER	CUTTING TIP	ATTACHMENT	TIPS	OXYGEN	FUEL	ACCESSORIES	WEIGHT
4403225	8525GX-300 DLX	85	D-85	6290-1AC	72-3	23A90-5	25GX-145-540	25GX-15-300	• Goggles • Striker	15.8 lbs./ 7.17 kg.
4403224	8525GX-510 DLX	85	D-85	6290-1AC	72-3	23A90-5	25GX-145-540	25GX-15-510	• 20' x 3/16" Hose • Tool Bag	
4403227	8525FGX-300 STD	85	D-85	6290-1AC	72-3	23A90-5	25GX-145-540	25GX-15-300	• Tool Bag	11.14 lbs./ 5.05 kg.
4403226	8525FGX-510 STD	85	D-85	6290-1AC	72-3	23A90-5	25GX-145-540	25GX-15-510	• Tool Bag	11.14 lbs./ 5.05 kg.

152 KITS

CLASSIC COMBINATION EXPERT® COMBINATION EXPERT® ALL FUELS/ACETYLENE

COMBINATION KITS-ALL FUEL GASES

DESCRIPTION

Expert® Cutting, Welding and Brazing Kits are available with or without Hose Striker, Goggle & Tool Bag

DETAILS

Capacity: Cuts to 1" (25.4mm) plate with supplied tips. Cuts to 4" (101.6mm) plate with larger tips.

Welds to 1/8" (3.2mm) plate with supplied tips. Welds to 1/2" (12.7mm) plate with larger tips

Regulator Seat: One-piece encapsulated seat design with internal filter and PTFE Teflon® seat

Mixer Type: Equal pressure

Handle equipped with: FlashGuard® Check Valves

Warranty: 7 years - Regulator; 1 year - All other components



		TOTAL QUETTING WELDING/		REGUI	LATORS					
PART NO.	MODEL NO.	TORCH HANDLE	MIXER	CUTTING TIP	CUTTING ATTACHMENT	BRAZING TIPS	OXYGEN	FUEL	ACCESSORIES	WEIGHT
4403229	85601-300 DLX	85	D-85	6290-1AC	72-3	23A90-5	601-80-540	601-15-300	• Goggles • Striker - • 20' x ³ / ₁₆ " • Tool Bag	12.9 lbs./ 5.85 kg.
4403228	85601-510 DLX	85	D-85	6290-1AC	72-3	23A90-5	601-80-540	601-15-510	20 X 716 9 1001 Bag	J.03 kg.
4403244	85601-300 STD	85	D-85	6290-1AC	72-3	23A90-5	601-80-540	601-15-300	• Tool Bag	11.28 lbs./ 5.12 kg.
4403243	85601-510 STD	85	D-85	6290-1AC	72-3	23A90-5	601-80-540	601-15-510	• Tool Bag	11.28 lbs./ 5.12 kg.

CLASSIC COMBINATION PIPELINER®

DESCRIPTION

This combination Pipeliner® Classic deluxe kit contains all the major components needed for cutting, welding, brazing and heating using alternate fuels/propane. With supplied propane tip, this outfit is capable of cutting up to a 1" plate. The outfit can also cut up to a 5" plate with optional larger tips.

DETAILS

Capacity: Cuts to 1" (25.4mm) plate with supplied tips. Cuts to 5" (127.0mm) plate with larger tips.

Duty: Heavy Gauges: 2.5" Brass


Regulator Seat: One-piece encapsulated seat design with internal filter and PTFE

Teflon® seat

Mixer Type: Equal pressure

Handle equipped with: FlashGuard® Check

Warranty: 7 years - Regulator; 1 year - All other components



						REGULATORS			
PART NO.	MODEL NO.	TORCH HANDLE	MIXER	CUTTING TIP	CUTTING ATTACHMENT	OXYGEN	FUEL	ACCESSORIES	WEIGHT
4403240	43425F-510P DLX	43-2	-	6290-1NX	49-3F	425-125-540	425-50-510P	• Goggles • 20' x 1/4" "T" • Tool Bag Hose • Tip	15.8s. / 7.08 kg.

CLASSIC COMBINATION STEELWORKER

COMBINATION KITS-ALTERNATE FUEL GASES

MODEL SHOWN: 8525FGX-510P DLX

DESCRIPTION

This combination Pipeliner® Classic deluxe kit contains all the major components needed for cutting using alternate fuels/ propane. With supplied propane tip, this outfit is capable of cutting up to a 1" plate. The outfit can also cut up to a 4" plate with optional larger tips.

DETAILS

Capacity: Cuts to 1" (25.4mm) plate with supplied tips. Cuts to 4" (101.6mm) plate with larger tips.

Duty: Medium **Gauges:** 2.5" Steel

Regulator Seat: One-piece encapsulated seat design with internal filter and PTFE

Teflon® seat

Mixer Type: Equal pressure

Handle equipped with: FlashGuard®

Check Valves

Warranty: 7 years - Regulator; 1 year - All other components



						REGUL	ATORS			
PART NO.	MODEL NO.	TORCH HANDLE	MIXER	CUTTING TIP	CUTTING ATTACHMENT	OXYGEN	FUEL	ACCESSORIES		WEIGHT
4403239	8525FGX-510P DLX	85	_	6290-1NX	39-3F	25GX-145- 540	25GX-15-510P	• Goggles • 20' x 1/4" "T" Hose	• Striker • Tool Bag	14.7 lbs. / 2.13 kg.

^{*}Supplied with Propane/Natural Gas or Propylene tips.



Orders: 1.800.733.4043 THE HARRIS PRODUCTS GROUP www.harrisproductsgroup.com

CLASSIC COMBINATION PIPELINER®

DESCRIPTION

This combination Pipeliner® Classic deluxe kit contains all the major components needed for cutting using alternate fuels/ propane. With supplied propylene tip, this outfit is capable of cutting up to a 1" plate. The outfit can also cut up to a 5" plate with optional larger tips.

DETAILS

Capacity: Cuts to 1" (25.4mm) plate with supplied tips. Cuts to 5" (127.0mm) plate with larger tips.

Regulator Seat: One-piece encapsulated seat design with internal filter and PTFE Teflon® seat

Handle equipped with: FlashGuard® Check Valves

Warranty: 7 years - Regulator; 1 year - All other components



		Tabau		011771110	CUTTING CUTTING		TORS			
PART NO.	MODEL NO.	TORCH HANDLE	MIXER	TIP	ATTACHMENT	OXYGEN	FUEL	ACCESSORIES		WEIGHT
4403255	43425F-510P DLX	43-2	_	6290-1NXP	49-3F	425-125-540	425-50-510P	• Goggles • 20' x 1/4" "T" Hose	StrikerTool Bag	20 lbs./ 9.07 kg.

^{*}Supplied with Propane/Natural Gas or Propylene tips.

COMBINATION KITS-ALTERNATE FUEL GASES

MODEL SHOWN: 8525FGX-510P DLX



This combination Pipeliner® Classic deluxe kit contains all the major components needed for cutting using alternate fuels/ propane. With supplied propylene tip, this outfit is capable of cutting up to a 1" plate. The outfit can also cut up to a 4" plate with optional larger tips.

DETAILS

 $\mbox{\bf Capacity:}$ Cuts to 1" (25.4mm) plate with supplied tips. Cuts to 4" (101.6mm) plate with larger tips..

Regulator Seat: One-piece encapsulated seat design with internal filter and PTFE Teflon® seat

Orders: 1.800.733.4043

Handle equipped with: FlashGuard® Check Valves

Warranty: 7 years - Regulator; 1 year - All other components



		-anau			011771110	REGUL	ATORS			
PART NO.	MODEL NO.	TORCH HANDLE	MIXER	CUTTING TIP	CUTTING ATTACHMENT	OXYGEN	FUEL	ACCESSORIES		WEIGHT
4403254	8525FGX-510P DLX	85	-	6290-1NXP	39-3F	25GX-145-540	25GX-15-510P	• Goggles • 20' x 1/4" "T" Hose	• Striker • Tool Bag	19 lbs./ 8.62 kg.

^{*}Supplied with Propane/Natural Gas or Propylene tips.

USA



TTFRPA

Cutter Pac® Kits are equipped with a straight cutting torch and cylinder regulators. The Cutter Pac® kits are specifically for cutting and specialty cutting/heating applications. Order the Cutter Pac® Kits by specific gas type (acetylene, propane, propylene, LPG, or all fuel gases). These kits are available in both Harris® "Classic" and "V"-Series® designs.

CUTTER PAC® - ACETYLENE

MODEL SHOWN: 6225EGX-300

DESCRIPTION

This Cutter Pac® Classic kit contains all the major components needed for cutting and special applications using acetylene gas. This outfit is capable of cutting up to 12" plate with optional larger tips. (Sold Separately)

DETAILS

Capacity: Cuts to 12" (304.8mm) plate with optional larger tips. (Sold Separately)

Gauges: 2.5" Steel Mixer Type: Equal pressure

Typical Application: Demolition, Construction, Fabrication, Shipbuilding, and Railroads

Warranty: 7 years - Regulator; 1 year - All other components



		TORCH HEAD			REGULA	ATORS		
PART NO.	MODEL NO.	TORCH	TORCH LENGTH	ANGLE	CUTTING TIP	OXYGEN	FUEL	WEIGHT
4401640	6225EGX-300	62-5E	18"	90°	-	25GX-145-540	25GX-15-300	10.42 lbs. / 4.73 kg.

CUTTER PAC® - ACETYLENE

MODEL SHOWN: 6225EGX-510

DESCRIPTION

This Cutter Pac® Classic kit contains all the major components needed for cutting and special applications using acetylene gas. With supplied acetylene tip, this outfit is capable of cutting up to 1" plate, and can cut up to 12" plate with optional larger tips. (Sold Separately)

Orders: 1.800.733.4043

DETAILS

Capacity: Cuts to 1" (25.4mm) plate with supplied tip. Cuts to 12" (304.8mm) plate with optional larger tips.

Mixer Type: Equal pressure

Typical Application: Demolition, Construction, Fabrication, Shipbuilding, and

Warranty: 7 years - Regulator; 1 year - All other components



			TORCH HEAD		REGUL	ATORS		
PART NO.	MODEL NO.	TORCH	TORCH LENGTH	ANGLE	CUTTING TIP*	OXYGEN	FUEL	WEIGHT
4401638	6225EGX-510	62-5E	18"	90°	6290-1AC	25GX-145-540	25GX-15-510	10.69 lbs./ 4.85 kg.

^{*}Includes Acetylene tip—other tips available.





CUTTER PAC® - ALTERNATE FUELS

DESCRIPTION

This Cutter Pac® Classic kit contains all the major components needed for cutting and special applications using alternate fuels/propane gas. With supplied propane tip, this outfit is capable of cutting up to 1" plate, and can cut up to 12" plate with optional larger tips. (Sold Separately)

DETAILS

Capacity: Cuts to 1" (25.4mm) plate with supplied tip. Cuts to 12" (304.8mm) plate with optional larger tips.

Mixer Type: Injector

Warranty: 7 years - Regulator; 1 year - All other components



				TORCH HEAD		REGUL	ATORS	
PART NO.	MODEL NO.	TORCH	TORCH LENGTH	ANGLE	CUTTING TIP*	OXYGEN	FUEL	
4401639	6225FGX-510P	62-5F	18"	900	6290-1NX	25GX-145-540	25GX-50-510P	10.68 lbs./ 4.84 kg.

^{*}Includes Propane tip—other alternate fuel tips available.

PORT-A-TORCH®

CLASSIC PORT-A-TORCH® WITH CYLINDERS

CLASSIC PORT-A-TORCH®

MODEL SHOWN: 85601-200

DESCRIPTION

This Classic Port-A-Torch® deluxe kit with cylinders contains all the quality equipment needed for cutting, welding and brazing packaged in a rugged, molded plastic carrying case. The outfit is designed to carry one MC acetylene cylinder and one 20 cu. ft. oxygen cylinder. As supplied, the outfit is capable of cutting up to a 1" plate and welding up to a 1/16" plate. The outfit can also cut up to a 4" plate and weld up to a 1/2" plate with optional larger tips and an acetylene cylinder.

DETAILS

Capacity: Cuts to 1" (25.4mm) with supplied tip(s). Cuts to 4" (101.6mm) with optional larger tip(s) and acetylene cylinder.

Welds to 1/16" (1.6mm) with supplied tip(s). Welds to 1/2" (12.7mm) with optional larger tip(s) and acetylene cylinder.

Duty: Light to Medium **Gauges:** 50mm ABS plastic **Mixer Type:** Equal pressure

Typical Application: HVAC, maintenance, hobby arts & crafts Warranty: 7 years - Regulator; 1 year - All other components



						WELDING/		ATORS		
PART NO.	MODEL NO.	TORCH HANDLE	MIXER	CUTTING TIP	CUTTING ATTACHMENT		OXYGEN	FUEL	ACCESSORIES	WEIGHT
4403211	85601-200 w/Cyl.	85	D-85	6290-1AC	72-3	23A90-3	601-80-540B	601-15- 200B	• Goggles • Striker • 12' x 3/16" Hose • Acet. Cylinder Wrench • 20 CU. Ft. O ₂ Cylinder * • 10 CU. FT. Acet. Cylinder * • Tool Bag * Cylinders shipped empty	38.0 lbs. / 17.24 kg.

CLASSIC PORT-A-TORCH®

MODEL SHOWN: 85601-200

DESCRIPTION

This Classic Port-A-Torch® deluxe kit without cylinders contains all the quality equipment needed for cutting, welding and brazing packaged in a rugged, molded plastic carrying case. The outfit is designed to carry one MC acetylene cylinder and one 20 cu. ft. oxygen cylinder. As supplied, the outfit is capable of cutting up to a 1" plate and welding up to a 1/16" plate. The outfit can also cut up to a 4" plate and weld up to a 1/2" plate with optional larger tips and an acetylene cylinder.

DETAILS

Capacity: Cuts to 1" (25.4mm) with supplied tip(s). Cuts to 4" (101.6mm) with optional larger tip(s) and acetylene cylinder.

Welds to 1/16" (1.6mm) with supplied tip(s). Welds to 1/2" (12.7mm) with optional larger tip(s) and acetylene cylinder.

Mixer Type: Equal pressure

KITS

Typical Application: HVAC, maintenance, hobby arts & crafts Warranty: 7 years - Regulator; 1 year - All other components



158

						WELDING/	REGUL	ATORS		
PART NO.	MODEL NO.	TORCH HANDLE	MIXER	CUTTING TIP	CUTTING ATTACHMENT	BRAZING TIPS	OXYGEN	FUEL	ACCESSORIES	WEIGHT
4403213	85601-200 w/o Cyl.	85	D-85	6290-1AC	72-3	23A90-3	601-80-540B	601-15-200B	• Goggles • 12' x ³ / ₁₆ " Hose • Striker • Acet. Cylinder Wrench	16.0 lbs. / 7.26 kg.

CLASSIC V SERIES COMBINATION PIPELINER®

V-SERIES® COMBINATION KIT - ALL FUEL GASES

DESCRIPTION

This Combination V-Series® Pipeliner® Deluxe All Gas/Acetylene Kit contains all the major components needed for cutting, welding and brazing.

DETAILS

Capacity: Cuts to 1" (25.4mm) plate with supplied tips. Cuts to 6" (152.4mm) plate with larger tips.

Welds to 1/8" (3.2mm) plate with supplied tips. Welds to 1" (25.4mm) plate with larger tips.

Duty: Heavy

Regulator Seat: One-piece encapsulated seat design with internal filter and PTFE

Teflon® seat

Mixer Type: Equal pressure

Handle equipped with: FlashGuard® Check Valves

Warranty: 7 years - Regulator; 1 year - All other components



						WELDING/	REGULA	rors			
PART NO.	MODEL NO.	TORCH HANDLE	MIXER	CUTTING TIP	CUTTING ATTACHMENT	BRAZING TIPS	OXYGEN	FUEL	ACCESSORIES	s	WEIGHT
4403223	V-3152500-300 DLX	V-315C	V-W	N/A	V-2460	23A90-5	2500-125-540	2500-15- 300	• Goggles	• Striker	13.36 lbs. /
4403221	V-3152500-510 DLX	V-315C	V-W	N/A	V-2460	23A90-5	2500-125-540	2500-15- 510	• 20' x ¹ / ₄ " Hose	Tool Bag	9.01 kg
4403230	V-3152500-510 DLX (Plus)	V-315C	V-W	1-V1-101	V-2460	23A90-3, 5 & 8	2500-125-540	2500-15- 510	• Goggles • Striker • 20' x 1/4" Hose	• Tool Bag • J-63-2 Heating Tip	19.86 lbs. / 6.17 kg.

CLASSIC V SERIES COMBINATION STEELWORKER® ALL FUELS/ACETYLENE

ΨŞÄ

V-SERIES® COMBINATION KIT - ALL FUEL GASES

MODEL SHOWN:

V-100C25GX-300 DLX

DESCRIPTION

This Combination V-Series® Steelworker® Deluxe All Gas/Acetylene Kit contains all the major components needed for cutting, welding and brazing.

DETAILS

Capacity: Cuts to 1" (25.4mm) plate with supplied tips. Cuts to 4" (101.6mm) plate with optional larger tips.

Welds to 1/8" (3.2mm) plate with supplied tips. Welds to 1/2" (12.7mm) plate with optional larger tips.

Duty: Medium

Regulator Seat: One-piece encapsulated seat design with internal filter and

PTFE Teflon® seat

Mixer Type: Equal pressure

Handle equipped with: FlashGuard® Check Valves

Warranty: 7 years - Regulator; 1 year - All other components





						WELDING/	REGULATO	RS		·	
PART NO.	MODEL NO.	TORCH HANDLE	MIXER	CUTTING TIP	CUTTING ATTACHMENT	BRAZING TIPS	OXYGEN	FUEL	ACCESSORIE	6	WEIGHT
4403220	V-100C25GX-510	V-100C	V-W-1	1-V3-101	V-1350	23A90-5	25GX-145-540	25GX- 15-510	• Goggles • 20' x ¹ / ₄ " Hose	• Striker • Tool Bag	14.92 lbs. / 6.77 kg.
4403222	V-100C25GX-300 DLX	V-100C	V-W-1	1-V3-101	V-1350	23A90-5	25GX-145-540	25GX- 15-300	• Goggles • 20' x ½" Hose	• Striker • Tool Bag	14.92 lbs. / 6.77 kg.
4403231	V-100C25GX-510 DLX (Plus)	V-100C	V-W-1	1-V3-101	V-1350	23A90-3, 5 & 8	25GX-145-540	25GX- 15-510	• Goggles • 20' x ¹ / ₄ " Hose	• Striker • Tool Bag • J-63-2 Heating Tip	14.92 lbs. / 6.77 kg.

ASSIC V SERIES ABINATION EXPERT® FUELS/ACETYLENE

V-SERIES® COMBINATION KIT - ALL FUEL GASES

V-100601-300 DLX

SERIES

DESCRIPTION

The Model V100601-510 DLX V-Series® Expert® combination outfit is designed for use with all fuel gases. The kit includes Model 601-80-540B oxygen regulator and Model 601-15-510B fuel gas regulator. The regulators are equipped with encapsulated Teflon® seats for safety and extended service life. They include Harris' seven year warranty. The Model V-100C

medium-duty Victor® compatible torch handle is ideal for welding, brazing, heating and cutting using all fuel gases. It features silver-brazed, twin-tube construction. The Model V-W-1 mixer is a V-Series "E" equal or positive pressure mixer for welding, brazing and heating with all fuel gases. The Model V-1350 cutting attachment is a Victor® compatible handle that features brazed triangular stainless steel tubes, making it lightweight, while still providing exceptional strength. The cutting attachment is 100% compatible with Victor® Series 3 tips. Also included are the 1-V3-101 cutting tip and 23A90-5 welding/brazing tip. The accessories include goggles, striker, and a 20' x 1/4" hose all packed in a convenient tool bag. The outfit cuts up to 1" plate and welds up to 1/8" plate with supplied tips. Cuts up to 4" plate and welds up to a 1/2" plate with larger optional tips (sold separately).



DETAILS

Capacity: Cuts to 1" (25.4mm) plate with supplied tips. Cuts to 4" (101.6mm) plate with optional larger tips. Welds to 1/8" (3.2mm) plate with supplied tips. Welds to 1/2" (12.7mm) plate with optional larger tips.

Duty: Medium

Regulator Seat: One-piece encapsulated seat design with internal filter and PTFE Teflon® seat

Mixer Type: Equal pressure

Handle equipped with: FlashGuard® Check Valves

Warranty: 7 years - Regulator; 1 year - All other components

		TOROU		OUTTING	OUTTING	WELDING/	REGUL	ATORS		
PART NO.	MODEL NO.	TORCH HANDLE	MIXER	CUTTING TIP	CUTTING ATTACHMENT	BRAZING TIPS	OXYGEN	FUEL	ACCESSORIES	WEIGHT
4403233	V-100601-300 DLX	V-100C	V-W-1	1-V3-101	V-1350	23A90-5	601-80-540 B	601-15-300 B	• Goggles • Striker	13.16 lbs./
4403232	V-100601-510 DLX	V-100C	V-W-1	1-V3-101	V-1350	23A90-5	601-80-540 B	601-15-510 B	• 20' x 1/4" Hose • Tool Bag	5.97 kg.
4403246	V-100601-300 STD	V-100C	V-W-1	1-V3-101	V-1350	23A90-5	601-80-540 B	601-15-300 B	T I D	11.28 lbs. /
4403245	V-100601-510 STD (Plus)	V-100C	V-W-1	1-V3-101	V-1350	23A90-5	601-80-540 B	601-15-510 B	Tool Bag	5.12 kg.

CLASSIC V SERIES COMBINATION PIPELINER® ALL FUELS

V-SERIES® COMBINATION KIT - ALL FUEL GASES

MODEL SHOWN:

V-315C-2500-510P DLX

DESCRIPTION

Model V315C2500F-510 DIx LPG Deluxe Pipeliner® (Plus) V-Series® LPG Combination Bag Kit for Welding, Cutting and Brazing Kit with Hose Striker, Goggle & Tool Bag

DETAILS

Capacity: Cuts to 1" (25.4mm) plate with supplied tips. Cuts to 6" (152.4mm) plate with larger tips.

Regulator Seat: One-piece encapsulated seat design with internal filter and PTFE Teflon® seat

Mixer Type: Injector

Warranty: 7 years - Regulator; 1 year - All other components



		TOROU		OUTTING	OUTTING	WELDING/	REGUL	ATORS			
PART NO.	MODEL NO.	TORCH HANDLE	MIXER	CUTTING TIP	CUTTING ATTACHMENT	BRAZING TIPS	OXYGEN	FUEL	ACCESSORIES		WEIGHT
4403241	V-315C-2500-510P DLX	V-315C	-	_	V-2460-F	-	2500-125-540	2500-50-510 P	• Goggles • 20' x 1/4" "T" Grade Hose	• Striker • Tool Bag	15.56 lbs. / 7.06 kg.

HARRIS.

ALINCOLN ELECTRIC COMPANY

160 KITS

CLASSIC V SERIES PORT-A-TORCH® W/OR W/O CYLINDERS

V-SERIES® CLASSIC PORT-A-TORCH®

DESCRIPTION

A V-Series® Port-A-Torch® contains all the quality equipment needed for cutting, welding and brazing packaged in a rugged, molded plastic carrying case. The outfit is designed to carry one MC acetylene cylinder and one

20 cu. ft. oxygen cylinder. As supplied, the outfit is capable of cutting up to a 1" plate and welding up to a 1/16" plate . The outfit can cut up to a 4" plate and weld up to a 1/2" plate with larger tips and acetylene cylinder.

DETAILS

Capacity: Cuts to 1" (25.4mm) plate with supplied tips. Cuts to 4" (101.6mm) plate with optional larger tips and acetylene cylinder.

Welds up to 1/16" (1.6mm) plate with supplied tips. Welds up to 1/2" (12.7mm) plate with larger tips and acetylene cylinder.

Duty: Medium

Gauges: 50mm ABS plastic

Regulator Seat: One-piece encapsulated seat design with internal filter and PTFE Teflon® seat

Mixer Type: Equal pressure

Handle equipped with: FlashGuard® Check Valves

Warranty: 7 years - Regulator; 1 year - All other components





							WELDING/	REGUL	ATORS		
P.	ART NO.	MODEL NO.	TORCH HANDLE	MIXER	CUTTING TIP	CUTTING ATTACHMENT	BRAZING TIPS	OXYGEN	FUEL	ACCESSORIES	WEIGHT
4	403214	V-100601- 200 DLX	100C	V-W-1	1-V3-101	V-1350	23A90-3	601-80-540	601-15-200	• Goggles •Striker • 12' x ³/6" Hose • Acet. Cylinder Wrench • 20 CU. Ft. 0 ₂ Cylinder * • 10 CU. FT. Acet. Cylinder * • Tool Bag * (Cylinders shipped empty)	38.30 lbs. / 17.37 kg.
4	403215	V-100601- 200 STD.	100C	V-W-1	1-V3-101	V-1350	23A90-3	601-80-540	601-15- 200	Goggles •Striker 12' x ³/₁e" Hose Acet. Cylinder Wrench Tool Bag	33 lbs./ 14.97 kg.

All Harris® Ironworker® Kits feature a thermally insulated fabric tool bag that protects valuable equipment during storage and transportation. These kits are available in both Harris® "Classic" and "V"-Series® designs. Both designs are for use with acetylene for medium, heavy or extra-heavy duty applications. Harris' "V"-Series equipment is compatible with original Victor® cutting attachments, combination handles and welding/brazing acetylene mixers. Harris "V"-Series® cutting attachments use Victor®-style seats and the "V"-Series® welding/brazing mixers use Harris®-style tips and tip tubes. All Harris® Ironworker® Combination Kits include a striker, goggles and 20' R-Grade ¼" ID hose.

RONWORKER® CLASSIC COMBINATION

MODEL

MEDIUM DUTY ACETYLENE OUTFITS

MODEL SHOWN: 85801-510

DESCRIPTION

The Harris HMD medium duty welding and cutting outfit features the new Model 801 regulators and Harris' most popular combination torch handle and cutting attachment. The Model 801 regulators include one-piece encapsulated seats for longer service life, and a 7 year warranty. The Model 85 torch handle features twin-tube, silver-brazed connections for safety and durability when welding, brazing, cutting or heating with acetylene. It is equipped with FlashGuard® check valves. The Model 72-3 cutting attachment with brazed triangular stainless steel tubes makes it light in weight while providing exceptional strength and rigidity. The ease-on cutting valve provides smoother, controlled starts. The forged solid brass head provides years of safe, dependable service, even under the most abusive conditions.

DETAILS

Capacity: Cuts up to 5" plate with optional tips, welds to ½" plate with optional tips

Duty: Medium

Seat: One-piece encapsulated seat design with internal filter and PTFE Teflon® seat

Mixer Type: Equal pressure

Torch equipped with: FlashGuard® Check Valves

Warranty: 7 years - Regulator

1 year - All other components



						WELDING/	REGU	LATORS		
PART #	MODEL #	TORCH HANDLE	MIXER	CUTTING TIP	CUTTING ATTACHMENT	BRAZING TIPS	OXYGEN	FUEL	ACCESSORIES	WEIGHT
4400366	85801-510-DLX HMD	85	D-85	6290-1AC	72-3	23A90-5	801-145-540	801-15-510	• Goggles • Striker • 20' x 1/4" Hose • Insulated tool bag	12.3 lbs. / 5.6 kg.
4400369	85801-300 DLX HMD	85	D-85	6290-1AC	72-3	23A90-5	801-145-540	801-15-300	 Goggles Striker 20' x 1/4" Hose Insulated tool bag 	12.3 lbs. / 5.6 kg.

Orders: 1.800.733.4043



162 KITS

MODEI

HEAVY DUTY ACETYLENE OUTFITS

DESCRIPTION

The Harris HHD heavy duty welding and cutting outfit features Harris' most popular regulators, combination torch handle and cutting attachment. The Model 25GX regulators include large, easy-to-read, 2 ½" dual gauges, an ergonomic adjusting knob for precise pressure adjustments, one-piece encapsulated seats for longer service life, and a 7 year warranty. The Model 85 torch handle features twin-tube, silver-brazed connections for safety and durability when welding, brazing, cutting or heating with acetylene. It is equipped with FlashGuard® check valves. The Model 72-3 cutting attachment with brazed triangular stainless steel tubes makes it light in weight while providing exceptional strength and rigidity. The ease-on cutting valve provides smoother, controlled starts. The forged solid brass head provides years of safe, dependable service, even under the most abusive conditions.

DETAILS

Capacity: Cuts up to 5" plate with optional tips, welds to 1/2" plate with optional tips

Seat: One-piece encapsulated seat design with internal filter and PTFE Teflon® seat

Mixer Type: Equal pressure

Torch equipped with: FlashGuard® Check Valves

Warranty: 7 years - Regulator

1 year - All other components



					CUTTING	WELDING/	REGUL	ATORS		
PART #	MODEL #	TORCH HANDLE	MIXER	CUTTING TIP	ATTACH- MENT	BRAZING TIPS	OXYGEN	FUEL	ACCESSORIES	WEIGHT
4400367	8525GX-510-DLX HHD	85	D-85	6290-1AC	72-3	23A90-5	25GX-145-540	25GX-15-510	• Goggles • Striker • 20' x 1/4" Hose • Insulated tool bag	13.0 lbs. / 5.9 kg.
4400370	8525GX-300 DLX HHD	85	D-85	6290-1AC	72-3	23A90-5	25GX-145-540	25GX-15-300	 Goggles Striker 20' x ¹/₄" Hose Insulated tool bag 	13.0 lbs. / 5.9 kg.

EXTRA HEAVY DUTY ACETYLENE OUTFITS

MODEL SHOWN: 43450-510

DESCRIPTION

The Harris HXT is an extra-heavy duty welding and cutting outfit that includes Model 450 regulators, Model 43-2 combination torch handle and 73-3 cutting attachment. The industrial duty Model 450 regulator has many of the premium features found only in high priced regulators. Its stainless steel diaphragm and Harris' exclusive tamper-proof, self-seating safety relief device, makes it standout for heavy duty welding applications. Model 43-2 features a stainless steel connection on the head to reduce galling and features tube-within-a-tube construction for use in the most severe applications. The Model 73-3 cutting attachment with brazed triangular stainless steel tubes makes it light in weight while providing exceptional strength and rigidity. The ease-on cutting valve provides smoother, controlled starts. The forged solid brass head provides years of safe, dependable service, even under the most abusive conditions.

DETAILS

Capacity: Cuts up to 6" plate with optional tips, welds to 1" plate with optional tips

Duty: Extra-heavy

Seat: One-piece encapsulated seat design with internal filter and PTFE Teflon® seat

Mixer Type: Equal pressure

Torch equipped with: FlashGuard® Check Valves

Warranty: 7 years - Regulator 1 year - All other components



						WELDING/	REGUL	ATORS		
PART	# MODEL #	TORCH HANDLE	MIXER	CUTTING TIP	CUTTING ATTACHMENT	BRAZING TIPS	OXYGEN	FUEL	ACCESSORIES	WEIGHT
44003	68 43450-510-DLX HXT	43-2	E-43	6290-1AC	73-3	23A90-5	450-125-540	450-15-510	• Goggles • Striker • 20' x 1/4" Hose • Insulated tool bag	17.6 lbs. / 8.0 kg.
44003	71 43450-300 DLX HXT	43-2	E-43	6290-1AC	73-3	23A90-5	450-125-540	450-15-300	• Goggles • Striker • 20' x 1/4" Hose • Insulated tool bag	17.6 lbs. / 8.0 kg.

Orders: 1.800.733.4043

MODEI



The Harris "V" Series products allow users of Victor® style cutting torches, handles, cutting attachments, mixers and tips to convert to and enjoy the benefits of genuine Harris designed gas apparatus.

RONWORKER® V SERIE COMBINATION LL FUELS/ ACETYLENE

MODEL

MEDIUM DUTY ACETYLENE OUTFITS

MODEL SHOWN: VH10C-801-510 DLX

DESCRIPTION

The Harris VMD medium duty welding and cutting outfit features the new Model 801 regulators, VH10 combination torch handle and VH31 cutting attachment. The Model 801 regulators include one-piece encapsulated seats for longer service life, and a 7 year warranty. The Model VH10 torch handle features a tube within a tube construction. It is equipped with FlashGuard® check valves. The Model VH13 cutting attachment features an all gas in-tube mixer which allows for easy maintenance.

DETAILS

Capacity: Cuts up to 4"/101.6 mm plate with optional tips, welds to $\frac{1}{2}"/12.7$ mm plate with optional tips

Duty: Medium

Regulator Seat: One-piece encapsulated seat design

with internal filter and PTFE Teflon® seat

Mixer Type: Equal pressure

Torch equipped with: FlashGuard® Check Valves

Warranty: 7 years - Regulator Warranty

1 year - all other components1 year - All other components



				011771110		WELDING/	REGULATORS			
PART #	MODEL#	TORCH HANDLE	MIXER	CUTTING TIP	CUTTING ATTACHMENT	BRAZING TIPS	OXYGEN	FUEL	ACCESSORIES	WEIGHT
4400372	VH10C801-510 DLX	VH31	V-W-1	1-V3-101	VH13	23A90-5	801-145-540	801-15-510	• Goggles • Striker • 20' x 1/4" Hose • Insulated tool bag	12.9 lbs. / 5.7 kg.
4400375	VH10C801-300 DLX	VH31	V-W-1	1-V3-101	VH13	23A90-5	801-145-540	801-15-300	• Goggles • Striker • 20' x 1/4" Hose • Insulated tool bag	12.9 lbs. / 5.7 kg.

Orders: 1.800.733.4043

THE HARRIS PRODUCTS GROUP www.harrisproductsgroup.com

164 KITS

DESCRIPTION

The Harris VHD heavy duty welding and cutting outfit features Harris' most popular V-Series regulators, combination torch handle and cutting attachment. The Model 25GX regulators include large, easy-to-read, 2 ½" dual gauges, an ergonomic adjusting knob for precise pressure adjustments, one-piece encapsulated seats for longer service life, and a 7 year warranty. The Model VH31 handle features a tube within a tube construction for high gas volume applications. It is equipped with FlashGuard® check valves. The Model VH24 cutting attachment features an all gas in-tube mixer for easy maintenance.

DETAILS

Capacity: Cuts up to 8"/ 203.2 mm plate with optional tips, welds to 1/2" / 12.7 mm plate with optional tips

Duty: Heavy

Regulator Seat: One-piece encapsulated seat design

with internal filter and PTFE Teflon® seat

Mixer Type: Equal pressure

Torch equipped with: FlashGuard® Check Valves

Warranty: 7 years - Regulator 1 year - All other components



					CUTTING	WELDING/	REGUL	ATORS		
PART #	MODEL #	TORCH HANDLE	MIXER	CUTTING TIP	ATTACH- MENT	BRAZING TIPS	OXYGEN	FUEL	ACCESSORIES	WEIGHT
4400373	VH31-25GX-510 DLX	VH31	V-W	V1-101-1	VH24	23A90-5	25GX-145-540	25GX-15-510	• Goggles • Striker • 20' x 1/4" Hose • Insulated tool bag	16.6 lbs. / 7.4 kg.
4400376	VH31-25GX-300 DLX	VH31	V-W	V1-101-1	VH24	23A90-5	25GX-145-540	25GX-15-300	Goggles Striker 20' x 1/4" Hose Insulated tool bag	16.6 lbs. / 7.4 kg.

EXTRA HEAVY DUTY ACETYLENE OUTFITS

MODEL SHOWN: VH31-450-510 DLX

DESCRIPTION

The Harris VXT is an extra-heavy duty V-Series welding and cutting outfit that includes Model 450 regulators, Model VH31 combination torch handle and VH24 cutting attachment. The industrial duty Model 450 regulator has many of the premium features found only in high priced regulators. Its stainless steel diaphragm and Harris' exclusive tamper-proof, self-seating safety relief device, makes it standout for heavy duty welding applications. The Model VH31 handle features a tube within a tube construction for high gas volume applications. It is equipped with FlashGuard® check valves. The Model VH24 cutting attachment features an all gas in-tube mixer for easy maintenance.

DETAILS

Capacity: Cuts up to 8"/ 203.2 mm plate with optional tips, welds to 1/2" / 12.7 mm plate with optional tips

Regulator Seat: One-piece encapsulated seat design

with internal filter and PTFE Teflon® seat

Mixer Type: Equal pressure

Torch equipped with: FlashGuard® Check Valves

ranty: 7 years - Regulator

1 year - All other components



PART#	MODEL #	Į.
N	MODEL	Warı

						WELDING/	REGULATORS			
PART #	MODEL #	TORCH HANDLE	MIXER	CUTTING TIP	CUTTING ATTACHMENT	BRAZING TIPS	OXYGEN	FUEL	ACCESSORIES	WEIGHT
4400374	VH31-450-510 DLX	VH31	V-W	V1-101-1	VH24	23A90-5	450-125-540	450-15-510	• Goggles • Striker • 20' x 1/4" Hose • Insulated tool bag	18.9 lbs. / 8.4 kg.
4400377	VH31-450-300 DLX	VH31	V-W	V1-101-1	VH24	23A90-5	450-125-540	450-15-300	• Goggles • Striker • 20' x 1/4" Hose • Insulated tool bag	18.9 lbs. / 8.4 kg.

HARD HAT® CLASSIC COMBINATION ALTERNATE FUELS

CLASSIC HARDHAT® CUTTER PAC® - ALTERNATE FUELS

DESCRIPTION

Model 42450F Cutter-Pac® outfit is designed for use with alternate fuels such as propane, propylene and natural gas. Its components are industrial grade for professional use. The outfit includes Model 450-125-540 oxygen regulator and Model 450-50-510P fuel gas regulator. The regulators are equipped with encapsulated Teflon® seats for safety and extended service life and stainless steel diaphragms. They include Harris' seven year warranty. Also included are the Model 62-5FL-21 hand cutting torch featuring a sold forged head that resists flashback damage, triangular stainless steel tubes with brazed connections for added strength, a solid brass forged cutting oxygen lever for ease of operation, and a handle with non-slip grooves to provide maximum comfort and control. The torch-style flashback arrestors provide high capacity in a small, compact size while providing the user with maximum protection. Harris' special "F" injector mixer produces the hottest flame possible at the lowest gas pressure (4 oz. – 2 PSIG) making it the safest, most efficient design in the industry. The outfit can cut up to 12" with optional tips (sold separately).

DETAILS

Capacity: Maximum capacity. Cuts to 12" (304.8mm) plate with optional larger tips.

Equipped with: Oxygen and fuel flashback arrestors.

Mixer Type: Injector

Warranty: 7 years - Regulator; 1 year - All other components

			FLASHBACK ARRESTORS					WELDING/	REGULATORS		
PART NO.	MODEL NO.	TORCH Handle	OXYGEN	FUEL	MIXER	CUTTING TIP	CUTTING ATTACHMENT	BRAZING TIPS	OXYGEN	FUEL	WEIGHT
4401743	43450F-510P	43-2	88-5N FBTR	88-5N FBTL	-	-	49-3F	-	450-125-540	450-50-510P	15.5 lbs. / 7.03 kg.

HARD HAT® CLASSIC CUTTER PAC® ALL FUELS

CLASSIC HARDHAT® CUTTER PAC® - ALL FUEL GASES

MODEL SHOWN: 62450E-510

DESCRIPTION

Model 62450F Cutter-Pac® outfit is designed for use with alternate fuels such as propane, propylene and natural gas. Its components are industrial grade for professional use. The outfit includes Model 450-125-540 oxygen regulator and Model 450-50-510P fuel gas regulator. The regulators are equipped with encapsulated Teflon® seats for safety and extended service life and stainless steel diaphragms. They include Harris' seven year warranty. Also included are the Model 62-5FL-21 hand cutting torch featuring a sold forged head that resists flashback damage, triangular stainless steel tubes with brazed connections for added strength, a solid brass forged cutting oxygen lever for ease of operation, and a handle with non-slip grooves to provide maximum comfort and control. The torch-style flashback arrestors provide high capacity in a small, compact size while providing the user with maximum protection. Harris' special "F" injector mixer produces the hottest flame possible at the lowest gas pressure (4 oz. – 2 PSIG) making it the safest, most efficient design in the industry. The outfit can cut up to 12" with optional tips (sold separately).

DETAILS

Capacity: Cuts to 12" (304.8mm) plate with optional larger tips. Equipped with: Oxygen and fuel flashback arrestors.

Mixer Type: Injector

Warranty: 7 years - Regulator; 1 year - All other components

			FLASHBACK ARRESTORS TORCH TORCH				REGUL		
PART NO.	MODEL NO.	TORCH	OXYGEN	FUEL	LENGTH	HEAD ANGLE	OXYGEN	FUEL	WEIGHT
4401739	62450E-510	62-5EL-21	88-5N FBTR	88-5N FBTL	21"	90°	450-125-540	450-15-510	14.20 lbs. / 6.44 kg.



166 KITS

HARD HAT® CLASSIC CUTTER PAC® ALTERNATE FUEL

CLASSIC HARDHAT® CUTTER PAC® - ALTERNATE FUELS

DESCRIPTION

Model 62450F Cutter-Pac® outfit is designed for use with alternate fuels such as propane, propylene and natural gas. Its components are industrial grade for professional use. The outfit includes Model 450-125-540 oxygen regulator and Model 450-50-510P fuel gas regulator. The regulators are equipped with encapsulated Teflon® seats for safety and extended service life and stainless steel diaphragms. They include Harris' seven year warranty. Also included are the Model 62-5FL-21 hand cutting torch featuring a sold forged head that resists flashback damage, triangular stainless steel tubes with brazed connections for added strength, a solid brass forged cutting oxygen lever for ease of operation, and a handle with non-slip grooves to provide maximum comfort and control. The torch-style flashback arrestors provide high capacity in a small, compact size while providing the user with maximum protection. Harris' special "F" injector mixer produces the hottest flame possible at the lowest gas pressure (4 oz. – 2 PSIG) making it the safest, most efficient design in the industry. The outfit can cut up to 12" with optional tips (sold separately).

DETAILS

Capacity: Cuts to 12" (304.8mm) plate with optional larger tips.

Equipped with: Oxygen and fuel flashback arrestors.

Mixer Type: Injector

Warranty: 7 years - Regulator; 1 year - All other components



			FLASHBACK	ARRESTORS			REGULATORS		
PART NO.	MODEL NO.	TORCH	OXYGEN	FUEL	LENGTH	TORCH HEAD ANGLE	OXYGEN	FUEL	WEIGHT
4401735	62450F-510P	62-5FL-21	88-5N FBTR	88-5N FBTL	21"	90°	450-125-540	450-50-510P	13.5 lbs. / 6.12 kg.
4401733	62425F-510P	62-5FL-21	88-5N FBTR	88-5N FBTL	21"	90°	425-125-540	425-50-510P	13.5 lbs. / 6.12 kg.

IARD HAT® CLASSIC SUTTER PAC® LTERNATE FUEL

CLASSIC HARDHAT® CUTTER PAC® - ALTERNATE FUELS

MODEL SHOWN: 42450F-510P

DESCRIPTION

Model 42450F Cutter-Pac® outfit is designed for use with alternate fuels such as propane, propylene and natural gas. Its components are industrial grade for professional use. The outfit includes Model 450-125-540 oxygen regulator and Model 450-50-510P fuel gas regulator. The regulators are equipped with encapsulated Teflon® seats for safety and extended service life and stainless steel diaphragms. They include Harris' seven year warranty. Also included are the Model 62-5FL-21 hand cutting torch featuring a sold forged head that resists flashback damage, triangular stainless steel tubes with brazed connections for added strength, a solid brass forged cutting oxygen lever for ease of operation, and a handle with non-slip grooves to provide maximum comfort and control. The torch-style flashback arrestors provide high capacity in a small, compact size while providing the user with maximum protection. Harris' special "F" injector mixer produces the hottest flame possible at the lowest gas pressure (4 oz. – 2

PSIG) making it the safest, most efficient design in the industry. The outfit can cut up to 6" with optional tips (sold separately).

DETAILS

Capacity: Cuts to 6" (152.4mm) plate with optional larger tips. Equipped with: Oxygen and fuel flashback arrestors.

Mixer Type: Injector

Warranty: 7 years - Regulator; 1 year - All other components



			FLASHBA	CK ARRESTORS	TORCH	TORCH	REGULATORS		
PART NO.	MODEL NO.	TORCH	OXYGEN	FUEL	LENGTH	HEAD ANGLE	OXYGEN	FUEL	WEIGHT
4401734	42450F-510P	42-4FL-20	88-5N FBTR	88-5N FBTL	20"	900	450-125-540	450-50-510P	13.5 lbs. / 6.12 kg.
4401732	42425F-510P	42-4FL-20	88-5N FBTR	88-5N FBTL	20"	90°	425-125-540	425-50-510P	13.5 lbs. / 6.12 kg.

CLASSIC HARDHAT® V-SERIES® - ALL FUEL GASES

HARD HAT® V SERIES COMBINATION ALL FUELS

DESCRIPTION

Designed with contractors in mind, the new HardHat Metalworking Outfits contain regulators, torches and flashback arrestors – the ideal set for the professional looking to upgrade equipment. They contain Harris' most popular combinations of torches and regulators. The equipment delivers superior results for cutting, brazing and welding using oxy-acetylene or alternate fuels. The outfits include both classic style and the Harris "V" series, for those who utilize Victor®-style tips. While the classic outfit includes cutter-pacs, both outfits are combination - meant for a variety of applications. All of them include safety features, such as an encapsulated seat in the regulators and flashback arrestors that are offer the user maximum protection.

DETAILS

Capacity: Cuts to 6" (152.4mm) plate with optional larger tips. Welds to 1/2" (12.7mm) plate with optional larger tips.

Equipped with: Oxygen and fuel flashback arrestors.

Mixer Type: Injector

Warranty: 7 years - Regulator; 1 year - All other components



		TORCH	FLASHBACK	ARRESTORS	CUTTING	WELDING/	REGU		
PART NO.	MODEL NO.		OXYGEN	FUEL	ATTACHMENT	BRAZING TIPS	OXYGEN	FUEL	WEIGHT
4401741	V-315450-300	V-315C	88-5N FBTR	88-5N FBTL	V-2460	_	450-125-540	450-15-300	13.8 lbs. / 6.26 kg.
4401737	V-315450-510	V-315C	88-5N FBTR	88-5N FBTL	V-2460	-	450-125-540	450-15-510	13.8 lbs. / 6.26 kg.
4401740	V-315425-300	V-315C	88-5N FBTR	88-5N FBTL	V-2460	-	425-125-540	425-15-300	11.6 lbs. / 5.26 kg.
4401736	V-315425-510	V-315C	88-5N FBTR	88-5N FBTL	V-2460	_	425-125-540	425-15-510	11.6 lbs. / 5.26 kg.

CLASSIC HARDHAT® V-SERIES® - ALL FUEL GASES

DESCRIPTION Designed with contractors in

Designed with contractors in mind, the new HardHat Metalworking Outfits contain regulators, torches and flashback arrestors – the ideal set for the professional looking to upgrade equipment. They contain Harris' most popular combinations of torches and regulators. The equipment delivers superior results for cutting, brazing and welding using oxy-acetylene or alternate fuels. The outfits include both classic style and the Harris "V" series, for those who utilize Victor®-style tips. While the classic outfit includes cutter-pacs, both outfits are combination - meant for a variety of applications. All of them include safety features, such as an encapsulated seat in the regulators and flashback arrestors that are offer the user maximum protection.

DETAILS

 $\textbf{Capacity:} \ \text{Cuts to 4" (101.6mm) plate with optional larger tips.}$

Welds to 1/2" (12.7mm) plate with optional larger tips.

Equipped with: Oxygen and fuel flashback arrestors.

Regulator Seat: One-piece encapsulated seat design with internal filter and

PTFE Teflon® seat

Warranty: 7 years - Regulator; 1 year - All other components



MODEL SHOWN: V-100C425-300

		TORCH	FLASHBACK	ARRESTORS	CUTTING	WELDING/	REGULATORS		
PART NO.	MODEL NO.	HANDLE	OXYGEN	FUEL		BRAZING TIPS	OXYGEN	FUEL	WEIGHT
4401738	V-100C450-510	V-100C	88-5N FBTR	88-5N FBTL	V-1350	_	450-125-540	450-15-510	11.2 lbs. /5.08 kg.
4401742	V-100C425-300	V-100C	88-5N FBTR	88-5N FBTL	V-1350	_	425-125-540	425-15-300	11.2 lbs. /5.08 kg.

Orders: 1.800.733.4043

168 KITS

STRIBUTION



Go to twitter.com/HarrisProducts

LASER KITS

BASIC LASER GAS START-UP KITS





TYPICAL APPLICATION

Harris Universal Basic Laser Start-Up Kits provide the most common equipment necessary for supplying resonator and assist gases to the laser. Basic kits contain high purity regulators for resonator gases, high-flow dome-loaded regulators for nitrogen and oxygen assist gases. Laser grade hose is included for the resonator gas, as well as, two high-capacity hoses for the assist gases and various fittings.

DETAILS:

- High purity laser gas regulator with purge for resonator kits
- High flow dome loaded regulators for N2 and O2 for assist kits
- High flow assist gas and high purity laser hose for assist kits
- Assorted fittings for easy hook-up

PART NO.	DESCRIPTION	
4703521	Universal Basic Assist Gas Start-Up Kit	
4703522	Harris Basic Resonator Laser Start-Up Kit, Premix Gas Universal	
4703519	Harris Basic Resonator Laser Start-Up Kit, 3-Gas Universal	
4703514	Mazak® Laser Start-Up Kit Resonator and Assist Gas	

PREMIUM LASER GAS START-UP KITS





TYPICAL APPLICATION

Harris Universal Premium Laser Start-Up Kits provide the essential equipment for supplying resonator and assist gases from source to point-of-use. All premium kits include switchover systems for the resonator gases, high-flow dome-loaded regulators for the assist gases and cylinder process stations.

DETAILS

- High purity laser gas switchover with purges (Resonator kits only)
- High flow dome loaded regulators for N, and O,
- · High flow assist gas and high purity laser hose
- T-Type particle filters to protect optics (Assist gas kits only)
- · Assorted fittings for easy hook-up



PART NO.	DESCRIPTION
4703515	Universal Premium Assist Gas Start-Up Kit
4703518	Nitrogen Only Premium Assist Start-Up Gas Kit
4703516	Harris Premium Laser Start-Up Kit, Premix Universal
4703517	Harris Premium Laser Start-Up Kit, 3-Gas Universal



TWO-GAS BLENDERS

FOR WELDING GASES AND OTHER APPLICATIONS





DESCRIPTION

Harris offers a full range of industrial gas blenders for a wide array of applications including welding processes, packaging and food service. These gas blenders are designed to create a custom gas mixture defined by the user with the turn of a single knob.

FEATURES

- Variable ratios up to 100% on some Models
- Flow ranges up to 2500 SCFH
- 1/4" NPT or 1/2" NPT inlet/outlet connection
- Accuracy +/- 2%



PART NO.	MODEL NO.	GAS SERVICE	MAXIMUM FLOW	RANGE	RECEIVER TANK REQUIRED
4302053	US-S10-1	Ar/CO ₂	500 SCFH	0-100% CO ₂ in Ar	No
4302054	US-S10-2	Ar/0 ₂	500 SCFH	0-25% 0 ₂ in Ar	No
4302063	US-S10-3	Ar/He	500 SCFH	0-100% He in Ar	No
4302068	US-S10-4	N2/0s	500 SCFH	0-25% $\mathrm{O_2}$ in $\mathrm{N_2}$	No
4302067	MG 75-2 Fixed	Ar/CO ₂	2500 SCFH	Custom Fixed Blend of Ar/CO ₂ (specify when ordering)	Not required
4302066	MG 75-2 Flex	Ar/CO ₂	2500 SCFH	Variable Ratio of Ar/CO ₂ from 5-41%	Not required
ACCESSORY					
4302076	Oxybaby M+	CO ₂ and O ₂ Blends	N/A	CO ₂ and O ₂ Gas Analyzer	N/A

GAS MANIFOLDS

BOXED SWITCHOVER MANIFOLDS

MODEL 220 AND 220HP —

High pressure cylinder switchover systems

The Models 220 and 220HP are automatic switchover systems designed to provide uninterrupted gas supply from high pressure gas cylinders.

MODEL 240 AND 240HP —

Liquid cylinder switchover systems

The Models 240 and 240HP are automatic switchover systems designed to provide uninterrupted gas supply from liquid cylinders.

See our INDUSTRIAL MANIFOLD BROCHURE (P/N: 9503065) Order online www.harrisproductsgroup.com





GAS MANIFOLDS

OPEN SWITCHOVER SYSTEMS





MODEL260AND260LE(LIQUIDCYLINDER)— High pressure/high flow cylinder switchover systems

The Model 260 and 260 LE are automatic switchover systems designed to deliver flows to 5500 SCFH and pressures up to 500 psig. Typical applications include laser assist gas supply, bulk gas back-up and high flow blanketing.

FEATURES

- · Outlet line control regulator included
- Max inlet 3000 PSIG for Model 260 and 350 PSIG for Model 260 LE
- 72" pigtails with integral check valves
- Inlet/outlet 1/2" NPT
- · Stainless steel panel
- . Model 260 LE has built-in gas economizer circuit

	3	
PART NO.	DESCRIPTION	GAS SERVICE
4701502	Model 260 Switchover (250 PSI)	Industrial High Purity
4701508	Model 260-IR42-1L72-580 (250 PSI)	Ar/He/N ₂
4701525	Model 260-IR72-1L72-540	Oxygen

^{*} For a complete listing, see the Gas Distribution systems catalog

MODEL 900 — High Purity or Industrial Switchover System

The Model 900 is an automatic switchover system designed to provide uninterrupted gas supply from cylinders.

FEATURES

- · Outlet line control regulator included
- Max inlet 3000 PSIG
- Delivery pressure 0-125 PSIG
- Inlet/Outlet 1/4" NPT

PART NO.

4700232

4700250

4700247

4700233

- Max flow up to 750 SCFH
- · Can be used with industrial or high-purity gases

DESCRIPTION

Model 900 Switchover 125 PSI

Model 900BR-IR-IL-580

Model 900BR-IR-IL-540

Model 900BR-IR-IL-320

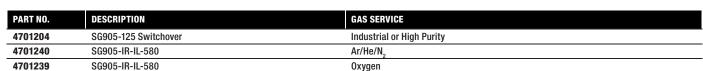


MODEL 905 — Economical High Purity or Industrial Switchover System

The Model 905 is a compact economical automatic switchover system designed to provide uninterrupted gas supply from cylinders.

FEATURES

- Compact design
- Includes outlet line control regulator
- Delivery pressure 0-125 PSIG
- Inlet/Outlet 1/4" NPT
- 24" or 36" pigtails available
- Can be used with industrial or high-purity gases



Orders: 1.800.733.4043

For more information on Harris' complete line of manifolds, see the Gas Distribution Systems catalog.







^{*}For a complete listing, see the Gas Distribution systems catalog

^{*}For a complete listing, see the Gas Distribution systems catalog

GAS MANIFOLDS

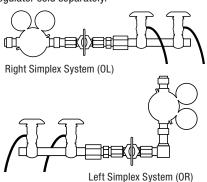
SIMPLEX AND DUPLEX ALL BRASS INDUSTRIAL MANIFOLDS





MODEL 200 — Single Regulator Simplex (R or L) or Duplex System

The Model 200 is a manual switchover system for single source or dual source gas supply. High flow Model 3510 line control regulator sold separately.





MODEL 210* — Duplex Automatic Switchover/Manual Reset System

The Model 210 is a basic automatic switchover system requiring manual resetting of cylinder tanks when empty. *Line control regulator sold separately.



LOOKING FOR SPECIALTY GAS REGULATORS OR MANIFOLDS?

Contact your Harris Products Group Representative in your area: 1-800-241-0804





ACCESSORIES



GET CONNECTED

Go to www.youtube.com/harrisproductsgroup

GAUGES

1½" DUAL SCALE STEEL (PSI/kPA)		
PART NO. PRESSURE PSI/kPA		
9006044	30/200 Red Zone	
9006051	30/200	
9006035	150/1,000	
9006030 400/2,800		
9006025	4,000/28,000	

NOTE: 1/8-NPT Stem

2" DUAL SCALE STEEL (PSI/kPA)			
PART NO.	PRESSURE PSI/kPA		
9006127	30/200 Red Zone		
9006128	30/200		
9006120	60/400		
9006125	150/1,000		
9006130	400/2,800		
9006131	1,000/700		
9006135	4,000/28,000		

NUII	E: I/	4-NF	118	tem

2½" DUAL SCALE BRASS (PSI/kPA)			
PART NO.	PRESSURE PSI/kPA		
9006100	30/200 Red Zone		
9006070	60/400		
9006075	100/700		
9006065	200/1,400		
9006060	400/2,800		
9006080	2,000/14,000		
9006050	4,000/28,000		

REPLACEMENT GAUGE CRYSTALS		
PART NO. GAUGE DIAMETER		
1½" DIA.		
2" DIA.		
9006228 2½" DIA.		

NOTE: 1/4-NPT Stem

2½" DUAL SCALE BRASS PLATED (PSI/BAR)			
PART NO.	PRESSURE PSI/BAR		
9006118	30/2		
9006289	100/7		
9006109	200/14		
9006108	400/28		
9006117	500/35		
9006302	600/40		
9006203	3,000/200		
9006107	4,000/280		
9006252	6 000/400		

10,000/700

NOTE: 1/4-NPT Stem

9006251

2½" DUAL SCALE STEEL (PSI/ kPA)				
PART NO.	T NO. PRESSURE PSI/BAR			
9007248	30/200 Red Zone			
9007249	30/200			
9007246	60/400			
9007247	200/1,400			
9007250	400/2,800			
9007251	1,000/7,000			
9007253	4,000/28,000			
NOTE: 1/4-NPT Stem				

FLOWGAUGES* 1/4-NPT			
PART NO.	SIZE	FLOW SCFH	(DRILL) 5/8" F
9006133	2"	0-60	(N0.59-P/N 9100408)
9006417	2"	5-30	(N0.64-P/N 9100906)
9006139	21/2"	0-100	(N0.76-P/N 9100908)
9007252	21/2"	0-60	(N0.59-P/N 9100408)
9007254	21/2"	0-40	(N0.64-P/N 9100906)
9007255	21/2"	0-80	(N0.55-P/N 9100925)

NOTE: 1/4-NPT Stem

*Flowgauge must be matched with the proper drilled orifice and gas to be accurate.



50MM DUAL SCALE ABS (PSI/BAR)			
PART NO. PRESSURE PSI/BAR			
30/2			
100/7			
400/28			
4000/300			

NOTE: 1/8-BSP Stem - Requires Gasket P/N: 9000643

50MM DUAL SCALE ABS (SCFH/LPM)				
PART NO.	PART NO. PRESSURE SCFH/LPM			
9006253	60 CFH/Ar/CO ₂			
9006303 30 CFH/Ar				

NOTE: 1/8-BSP Stem - Requires Gasket P/N: 9000643

GAUGE GUARDS

- Sturdy steel, heavy-duty gauge guard that can withstand multiple impacts
- 100% carbon steel construction
- Laser cut and hand TIG welded fabrication not stamped.
- Easy gas identification with color coded exterior (green for oxygen and red for fuel)
- Powder coated surfaces that resist fading from exposure to sunlight and harsh environments
- Cork lined clamp band for contact with the regulator that will not damage regulator finish and dampens vibration that may cause guard to loosen
- Clear, unobstructed view of pressure readings with complete protection of the gauges
- Fits Harris Models 25GX, 425 and 45 regulators





TIP NUTS

PART NO.	MODEL NO.	DESCRIPTION	THREAD
9002560	6259-B	Tip Nut (for 98, 62, 72-3, 71-3,39-3, 49-3 and 42-4)	INT
9005227	7259-2R	Tip Nut (for V-1350)	EXT
9005236	6259-V	Tip Nut (for V-2460, V-62 and V-242)	EXT
9002537	213159	Tip Nut (for 2101, 3101 and 880)	EXT
9002925	110059	Tip Nut (for 1000)	EXT
9008437	3659-1	Tip Nut (for 36 CAs)	INT
QC1WHP8001P	8059	Tip Nut (for 80 Torch)	INT







Internal Thread

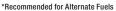
NEEDLE VALVES-NPT

PART NO.	INLET	OUTLET
9100412	1/4"	1/4"
9100416	1/4"	%6"-18 RH
9100414	1/4"	%6"-18 LH



HOSES

PART NO.	DESCRIPTION
4300556	3/16" x 12' twin hose
4300725	%6" x 12.5' twin hose, B & B fittings, "T" grade
4300005	¾6" x 12' twin hose, A & B fittings
4300771	3/16" x 12.5' twin hose, A & B fittings, "T" grade*
4300499	3/16" x 20' twin hose
4300532	¾6" x 20' twin hose, "T" grade*
4300772	3/16" x 20' twin hose, A & B fittings,"T" grade*
4300583	1/4" x 12.5' twin hose,"T" grade*
4300683	1/4" x 20' twin hose
4300533	1/4" x 20' twin hose, "T" grade*
4300530	1/4" x 50' twin hose
4300138	¾6" x 10' single line inert gas hose
4300847	%" x 50' twin hose, "T" grade*
4300848	%" x 100' twin hose, "T" grade*





HOSE ADAPTORS - "A" AND "B"

PART NO.	DESCRIPTION
9004418	Hose Adaptor - B x A (R)
9004419	Hose Adaptor - B x A (L)
9004688	Hose Adaptor - B x A (R)
9004718	Hose Adaptor - B x A (L)



P/N: 9004418



P/N: 9004419



P/N: 9004688



P/N: 9004718

OTHER ACCESSORIES ARE AVAILABLE

Contact your Harris Products Group Representative in your area: 1-800-241-0804 WELDING CABLE
SOAPSTONE
WELDING HELMETS
BRUSHES
GLOVES
CYLINDER CAPS
CHIPPING HAMMERS

Orders: 1.800.733.4043

WELPERS
LENSES
ANTI-SPATTER
FLINTS & LIGHTERS
GOUGING CARBONS
ELECTRODE HOLDERS

GAS BLOCK

The lever on the Gas BlockTM acts as an on/off control which eliminates the need to reset the torch each time it is used and offers quick ignition. The Gas BlockTM comes equipped with a set screw and lock nut which allows the user to easily adjust the shut off lever. The Gas BlockTM is a safer option than other competitive models that pose a safety risk with open flames. It is available in two and three gas version. The three gas version offers control of the nitrogen purge line for brazing applications. Ask the Pros at Harris to help document a nitrogen gas cost savings today.

2 GAS VERSION & 3 GAS VERSION

- Heavy-duty rigid design with a laser cut and formed
 10 gauge stainless steel base
- Welded stainless steel swivel bracket and stainless steel plunger
- Can be used with the LightPro Spark, Harris' electric ignitor and the valveless torches on the Perfect Flame.

DETAILS

Capacity: Heavy Duty

Where Used: Used at brazing stations, gas welding stations, test labs, schools

and training centers

Weight: 3.5 lbs./ 1.59 kg. (2 gas P/N: 4300943)

4.9 lbs./ 2.22 kg. (3 gas P/N: 4300944)

Related Items: Light Pro Spark P/N: 4304535

3 GAS VERSION

- Offers control of the nitrogen purge line for brazing applications
- Ensures nitrogen use compliance when the torch is lit, the nitrogen is on
- Offers nitrogen cost reduction –
 gas won't flow when the operator is away
- Offers more control of nitrogen usage with the ability to turn the purge line on and off with the flame.



PART #	DESCRIPTION	GAS	INLET CONNECTION	OUTLET CONNECTION
4300943	GAS BLOCK, 2 GAS ASY	Propane, Natural Gas, Hydrogen, Propylene, Acetylene	Fuel 9/16" - 18 (LH) Oxy 9/16" - 18 (RH)	Fuel ⁹ / ₁₆ " - 18 (LH) Oxy ⁹ / ₁₆ " - 18 (RH)
4300944 GAS BLOCK, 3 GAS ASY	GAS BLOCK, 3 GAS ASY	Propane, Natural Gas, Hydrogen, Propylene, Acetylene	Fuel ⁹ /16" - 18 (LH) Oxy ⁹ /16" - 18 (RH)	Fuel ⁹ / ₁₆ " - 18 (LH) Oxy ⁹ / ₁₆ " - 18 (RH)
		Nitrogen	5/8" - 18 (F)	1/4" NPT (M)

LIGHT PRO SPARK II

The LightPro Spark is a portable, hands-free piezoelectric ignitor for use in repetitive brazing operations. When the lever is depressed the piezoelectric ignitor is engaged and a spark is created. It offers a quicker and more reliable ignition compared to typical hand held strikers and offers greater safety than afforded by open pilot lights. The unit is battery powered and eliminates the need for an external power source.

- Safer and less expensive than an open pilot light*
- Replaces manual hand-held strikers
- Shock proof, metal housing
- Powered by two standard AA batteries (sold separately)
- Compact design 2" x 3" x 4"
- No need to replace striker flint

Orders: 1.800.733.4043

 Not recommended for use with large multi-flame heating tips

DETAILS

Capacity: Medium duty **Housing:** Zinc die cast

Where used: Brazing and welding operations

Weight: 0.43 lbs. / 0.20 kg.

PART#	DESCRIPTION	POWER REQUIREMENTS	OUTPUT	IGNITION RATING
4304536	IGNITOR,LIGHTPRO SPARK	STANDARD AA BATTERIES	14K	100,000

^{*} Estimated savings of \$5.00/mo. For more information about gas cost savings please contact your Harris representative.





TIP CLEANERS

Always use the proper type and size tip cleaners. The right tip cleaner does the job more efficiently, maintaining the proper gas stream, and lessening the chance of permanent damage to more expensive torches and tips.

CLEANING INSTRUCTIONS: Care should be taken not to be too aggressive when cleaning tips. Always use the proper size tip cleaner and be careful not to enlarge or distort the original tip bore size.

C-9 Standard Tip Cleaner MODEL SHOWN: P/N: 9000156

TWO-PIECE AND DIVERGENT BORE TIP CLEANER

CLEANING INSTRUCTIONS: The wire brush included with tip cleaner E-9 (P/N: 9000160) should be used for cleaning preheat slots and for removing spatter from the tip face. When cleaning the preheat slots, do not brush across the slots as this motion can damage the slots. Always brush along the length of the slot to remove dirt or spatter.

E-9 Two-piece Tip Cleaner MODEL SHOWN:

P/N: 9000160

CIRCLE CUTTING ATTACHMENT



MODEL R-69-3B CIRCLE CUTTING ATTACHMENT*

The Model R-69-3B can be used for cutting circles up to 30" in diameter, as well as straight line cutting. A swivel nut permits circle cutting without tangling hoses. Wheels are adjustable for individual torch height. The R-69-3B makes it possible to have better quality cuts with hand torches

*Not for use with Pro Series equipment, Model 36 cutting attachment, Model 880 cutting torch or V-Series equipment.



MODEL SHOWN: QC2SCA7700



DESCRIPTION

The Harris Guide Wheel Assembly is specially designed to withstand extrtemely harsh environments such as rail road and ship yard maintenance and mining. The Guide Wheel Assembly is of all stainless steel and brass construction and is adjustable for bevel cutting. The Model QC2SCA770 fits Harris medium and heavy cutting attachments and straight cutting torches using 6200 series tips. It is adjustable for coupling distance and bevel cutting.

Orders: 1.800.733.4043

DETAILS

Duty: Heavy Width: 4"/101.6 cm

Weight: .90 lbs./.40 kg

Where Used: Fabrication, construction, shipbuilding, etc.
Related Equipment: Spare tip nuts P/N: 9SCA7762, 6290

Cutting tips



				TIP S'	TYLES
PART #	MODEL #	CUTTING ATTACHMENT	COMPATIBLE HANDLES	ALTERNATE* FUEL	ACETYLENE
4300995	QC2SCA7700	49-3F	43-2	6290-NX, 6290-NFF	6290, 6290-AC

INLET NUTS AND STEMS











CGA 200 "MC" Cylinder (10 CF)



CGA 320













CGA 326

CGA 346

346 CGA 350







CGA 510

CGA 520 "B" Cylinder (40 CF)

CGA 540











CGA 590 CGA 580 CGA 600

	COMMON INLET NUTS AND STEMS					SUR	GE GUARD PROTE	CTION	
CGA CONN NO.	STANDARD CONN FOR (TYPE GAS)	NUT NO.	STEM NO. 1/4" NPT	RING NO.	NUT	STEM NO. 15MM	CGA CONN NO.	STANDARD CONN OXYGEN	STEM NO. 1/4" NPT
CGA 200	Acetylene	9100603 9005132	- 9005126	9005133	9005132 (Assembly 9100	9000667 934)	540	Oxygen	9105602
CGA 300	Acetylene	9002984	9005108	9004030	9000699	9000693			_
CGA 320	Carbon Dioxide (Gasket 9002910)	9002986	9005114	9004030	9000659	9000661 9005692 (3½")	100		
CGA 326	Nitrous Oxide	9002966	9005149	9004030	-	-	F6		
CGA 346	Medical Air	9002969	9000319	9004030	-	-			
CGA 350	Hydrogen	9003006	9005145	9004030	-	-			
CGA 510	Acetylene LPG*	9002972 9002974	9005109 9005109	-	9000968 9003119	9000647 9000647			
CGA 520	Acetylene	9002980	9005125	9004030	9002980	9003118	_		
CGA 540	Oxygen	9002950	9005110	9004030	9000671	9000673		DEDUCINO BUCI	uuo
CGA 580	Nitrogen, Argon, Helium	9003048	9005109	-	9000645	9000647 9005693 (3½")	PART NO.	REDUCING BUSH	IING
CGA 590	Industrial Air (Argon, Helium, Nitrogen)	9003052	9005109	-	-	-	9005806	1/2" NPT(M) x	1/4" NPT (F)
CGA 600	LPG*	-	-	-		(Assembly 9101181)			

^{*}LPG compatible with all Liquid Petroleum Gases

	HIGH PRESSURE 5500 PSIG INLET STEMS AND NUTS					
CGA CONN NO.	STANDARD CONN FOR (TYPE GAS)	NUT NO.	STEM NO. 1/4" NPT	RING NO.		
CGA 347	Air	9003001	9005161	N/A		
CGA 680	Argon, Helium, Nitrogen	9003000	9005160	N/A		
CGA 695	Hydrogen	9002963	9005160	N/A		
CGA 677	Argon, Helium, Nitrogen	9005197	9005196	N/A		





OSHA COMPLIANT OXYGEN-FUEL QUICK CONNECTORS

FEATURES

- Long-lasting stainless steel pin connection
- Automatic gas cut-off feature to positively shut off the gas supply when disconnected
- Helps prevent theft by making it easier to take down and put away equipment
- Durable brass and stainless steel construction
- 9/16" 18 "B" connections
- Meets OSHA 29CFR, 1926.350(f)(5) and ISO 7289

CO CO

MODEL SHOWN:

Regulator Type Model 26-QCR (R&L) P/N: 4301653 - (Sold in pairs only)



MODEL SHOWN

Torch Type Model 26-QCT (R&L) P/N: 4301654 - (Sold in pairs only)

REGULATOR OUTLET MOUNT TYPE

PART NO.	MODEL NO.	PACK	FUEL/OXYGEN
4301653	26-QCR (R&L)	Pairs only	Fuel and Oxygen

TORCH INLET TYPE

PART NO.	MODEL NO.	PACK	FUEL/OXYGEN
4301654	26-QCT (R&L)	Pairs only	Fuel and Oxygen

INERT QUICK CONNECTORS

HARRIS REGULATOR TO HOSE OR MACHINE TO HOSE QUICK CONNECTORS

FEATURES

- Long-lasting stainless steel pin connection
- Automatic gas cut-off feature to positively shut off the gas supply when disconnected
- Durable brass and stainless steel construction
- Available for regulator or machine mount
- Makes moving equipment fast and easy
- Flow up to 200 SCFH; pressure up to 200 PSIG

MODEL SHOWN:

Regulator to Hose Type P/N: 4301613



Hose to Machine Type

P/N: 4301614

REGULATOR TO HOSE TYPE

PART NO.	MODEL NO.	CONNECTIONS	GAS TYPE
4301613	IQC M-F	5%" - 18	Inert

HOSE TO MACHINE TYPE

PART NO.	MODEL NO.	CONNECTIONS	GAS TYPE
4301614	IQC F-M	5/8" - 18	Inert

FLASHBACK QUICK CONNECTORS

HARRIS "B" HOSE TORCH TYPE FLASH ARRESTORS WITH QUICK CONNECTORS

FEATURES

This item includes both a flashback arrestor with performance and features of the model 88-5FBR (R+L) along with a quick connect feature similar to the Model 26-QCT Torch Type quick connect. Replacement Pins available. Flow capacity is similar to Harris 88-5FB R&L Flash Arrestors.

MODEL SHOWN:

Torch to Hose Type 8826-FBT (R+L) P/N: 4302206 - (Sold in Pairs Only)

TORCH TO HOSE TYPE

PART NO.	MODEL NO.	PRESSURE RATINGS	GAS TYPE
4302206	8826-FBT (R+L)	143 PSIG (985 KPA)	Oxygen
		50 PSIG (345 KPA)	Fuel Gas
		15 PSIG (103 KPA)	Acetylene

REPLACEMENT PINS

PART NO.	MODEL NO.	GAS TYPE
4302208	8826-FBTPR	Oxygen
4302207	8826-FBTPL	Fuel Gas
		<u>-</u>



REGULATOR AND TORCH SAFETY ACCESSORIES

HIGH FLOW TORCH FLASH ARRESTORS

FEATURES

- Prevents reverse flow of gases with built-in check valves
- Extinguishes flashback fire with stainless steel sintered element
- 9/16"- 18 connections CGA "B" size or 7/8"- 14 "C" size
- 100 Micron inlet filter helps keep dust and dirt out
- Cv 0.379

PART NO.	MODEL NO.	GAS TYPE
4302209	88-5 FBTL (B)	Fuel
4302210	88-5 FBTR (B)	Oxygen
4302211	88-5 FBTLC (C)	Fuel
4302212	88-5 FBTRC (C)	Oxygen







MODEL SHOWN: Model 88-5 FBTR (B) P/N: 4302210

REGULATOR AND TORCH FLASHBACK ARRESTORS

FEATURES

- Prevents reverse flow of gases with built-in check valves
- Extinguishes flashback fire with stainless steel sintered element
- ⁹/₁₆"-18 connections CGA "B" size
- 100 Micron inlet filter helps keep dust and dirt out
- Flow Capacity: Models 88-5FBT (R&L) and 88-5FBR (R&L) arrestors should not be used with tip sizes larger than those noted below:
 - Hand Cutting Tips: NO.5 (except for NFF Tips -NO.4)
 - Machine Cutting Tips: N0.5 1/2
 - Acetylene Heating Tips: NO.4
 - Alternate Fuel Heating Tips: NO.2
 - . Cleaning Heads: NO.2 RBP (no limitation with RBA)
- Cv 0.135



MODEL SHOWN:

Torch Type - Model 88-5FBT (R&L) **P/N:** 4302202 - (Sold in pairs only)



MODEL SHOWN

Regulator Type - Model 88-5FBR (R&L) **P/N: 4301651** - (Sold in pairs only)

B" HOSE (1/18) HIGH FLOW REGULATOR TYPE FLASHBACK ARRESTORS

FEATURES

- Same features as Model 88-5FBR (R&L) above, plus a thermal shut-off which
 positively shuts off the gas in case of hose fire, burn back or repeated flashbacks
- 100 Micron inlet filter helps keep dust and dirt out
- High flow capacity: can use all Harris tips featured in this catalog
- Cv 0.379



MODEL SHOWN:

High-Flow Regulator Type Model 88-5FBHFR (R&L)
OXYGEN P/N: 4301652 - (Sold separately)
FUEL P/N: 4301655 - (Sold separately)

FLASHGUARD (%"-24w) TORCH TYPE ARRESTORS FOR HVAC APPLICATIONS

FEATURES

- Automatically stops flashback fire at the torch with stainless steel sintered element, no resetting necessary
- 100 Micron inlet screen helps keep dust and dirt out
- Prevents reverse flow of gases with built-in check valves
- Fits Harris HVAC torches (3/8"-24 CGA "A" connections)





Torch Type - Model 88-5FBT A (R&L) **P/N:** 4302205 - (Sold in pairs only)









(ĥľ

(ĥľ

REGULATOR AND TORCH SAFETY ACCESSORIES

C" HOSE (1/8"-14) HIGH FLOW REGULATOR TYPE FLASHBACK ARRESTORS

FEATURES

- Same features as Model 88-5FBHFR above except with 1/8"-14 connections CGA "C" size
- 100 Micron inlet screen helps keep dust and dirt out
- High flow capacity: can supply all Harris tips featured in this catalog
- Cv 0.379



MODEL SHOWN:

High-Flow Regulator Type -Model 88-5FBHFR C (R&L) OXYGEN P/N: 4300235 - (Sold separately)

FUEL P/N: 4300236- (Sold separately)

FLASHGUARD® CHECK VALVES

Check valves fully open with only ounces of pressure. If reverse flow starts, the valve closes immediately for total shut-off.

FEATURES

- High capacity: Enough to cut up to 15" steel and for operating our largest heating torches
- Quality manufacture: valve spring made of stainless steel for long life
- 100% production tested: individually tested and packaged immediately to assure cleanliness
- %6"-18 connections
- Conforms to OSHA regulations



MODEL SHOWN: 88-6CVRL

MODEL SHOWN: 88-6CVRR

P/N: 4300384 P/N: 4300383



MODEL SHOWN: 88-7CVRL P/N: 4300382 MODEL SHOWN:

(ĥr)

(ĥ)

88-6CVRR P/N: 4300383

REGULATOR OUTLET CHECK VALVES

REGULATOR OUTLET MOUNT TYPE

PART NO.	MODEL NO.	PACK	FUEL/OXYGEN
4300389	88-6CVR (R&L)	Pair	Fuel and Oxygen
4300384	88-6CVL	Individual	Fuel
4300383	88-6CVR	Individual	Oxygen

Regulator Type - Model 88-6CVR (R&L)- Mounts on regulator outlet. P/N: 4300389 (Blister pack pair)

REGULATOR OUTLET REPLACEMENT TYPE

PART NO.	MODEL NO.	PACK	FUEL/OXYGEN
4300382	88-7CVRL	Individual	Fuel
4300381	88-7CVRR	Individual	Oxygen

Regulator Type - Model 88-7CVR-Permanently mounts in the regulator, replacing the outlet nipple.

TORCH TYPE CHECK VALVES

TORCH INLET MOUNT TYPE

PART NO.	MODEL NO.	PACK	FUEL/OXYGEN
4300390	88-6CVT (R&L)	Pair	Fuel and Oxygen
4300161	88-6CVTL	Individual	Fuel
4300162	88-6CVTR	Individual	Oxygen

Torch Type - Model 88-6CVT (R&L) P/N: 4300390, Blister pack pair



MODEL SHOWN: 88-6CVTL P/N: 4300161 MODEL SHOWN: 88-6CVTR P/N: 4300162

TORCH TYPE HVAC CHECK VALVES

"A" TYPE (3/8" - 24) CHECK VALVES

180

PART NO.	MODEL NO.	PACK	FUEL/OXYGEN
4300835	88-6CVTA (R&L)	Pair	Fuel and Oxygen

ACCESSORIES

Torch Type - Model 88-6CVTA (R&L)



88-6CVTA (R&L) P/N: 4300835



THE HARRIS PRODUCTS GROUP Orders: 1.800.733.4043 www.harrisproductsgroup.com

PIPELINE AND MANIFOLD ACCESSORIES

REMOTE ALARM KITS NOT FOR FUEL GAS SERVICE

PART NO.	DESCRIPTION	USE WITH MANIFOLD SERIES
4300698	A/V Alarm Box	220 and 240 Systems
4300699	10ft Cable	220 and 240 Systems
4300709	50ft Cable	220 and 240 Systems

REMOTE ALARM KITS FOR FUEL GAS SERVIC

PART NO.	GAS SERVICE	DESCRIPTION	USE WITH MANIFOLD SERIES
4300343	Acetylene	Visual and audio	Optional on 220 Acetylene Systems
4300344	Hydrogen	Visual and audio	Optional on 220 Hydrogen Systems
4300345	LPG Gases	Visual and audio	Optional on 220 LPG Gas Systems



PIPELINE FLASHBACK ARRESTORS


8530 AND 147 MODELS DRY TYPE FLASHBACK ARRESTOR SYSTEMS

Flashback arrestors incorporate ASME relief valves and check valves in their design. They meet the requirements of NFPA 51 in oxy-fuel gas piping systems. Unlike hydraulic flash arrestors, dry arrestors are virtually maintenance free, do not require fluid, take up less space and provide continuous safe operation in fuel gas distribution systems. BAM/ABZ/003 Approved.

8530 AND 147 FEATURES

- · High surface area stainless steel flash arrestor material extinguishes flashback
- · Temperature sensitive shut-off valve extinguishes sustained flashbacks
- · Check valve prevents reverse flow from forming explosive mixtures in the gas supply system
- Can be mounted in any position

PART NO.	MODEL NO.	GAS	FLOW SCFH	INLET/OUTLET	RELIEF VALVE
4300221	8530-A-1"	Acetylene	750	1" NPT	20 PSIG
4300222	8530-A-½"	Acetylene	750	½" NPT	20 PSIG
4300223	8530-FG-1"	LPG, Natural Gas, H ₂	1000	1" NPT	40 PSIG
4300224	8530-FG-½"	LPG, Natural Gas, H ₂	1000	½" NPT	40 PSIG
4300228	147-0X-1"	Oxygen	5000	1" NPT	225 PSIG
4300229	147-0X-½"	Oxygen	5000	½" NPT	225 PSIG



PIPELINE AND MANIFOLD ACCESSORIES

ADJUSTABLE WALL BRACKET

PART NO.	DESCRIPTION
9103308	90°, Black, includes U-bolt and mounting clamp



HEADER AND STATION VALVES

PART NO.	MATERIAL	VALVE TYPE	INLET	OUTLET
9005700	Brass	Packed Stem	½" MNPT	580 CGA
9107062	Stainless Steel	Diaphragm	1/4" MNPT	1/4" NPT (F)
9005706	Brass	Master Shut-off Valve	½" NPT (F)	½" NPT (F)
9005086	Brass	Station Oxygen	½" MNPT	⅓"-14 RH
9005088	Brass	Station Fuel	½" MNPT	⅓"-14 LH



MODEL SHOWN:
Diaphragm Valve
P/N: 9107062



Model Shown:
Master Shutoff Valve
P/N: 9005706



MODEL SHOWN:
Packed Stem Valve
P/N: 9005700



MODEL SHOWN: Station Valve P/N: 9005088

MANIFOLD CONNECTION FITTINGS

PART NO.	MATERIAL	VALVE TYPE	PRESSURE RATING PSIG
9005701	Brass	1.00-11.5 NPS union nut, RH	3000
9005725	Brass	1.00-11.5 NPS union nut, LH	3000
9005703	Brass	½" NPT union nipple, 3" long	3000
9005759	Brass	%" NPT union nipple, 3" long	3000
9005708	Brass	1.00-11.5 NPS x $\frac{1}{2}$ " NPT union bushing, RH	3000
9005726	Brass	1.00-11.5 NPS x $\frac{1}{2}$ " NPT union bushing, LH	3000
9005747	Brass	1.00-11.5 NPS x ¾" NPT union bushing, RH	3000
9005727	Brass	1.00-11.5 NPS x ¾" NPT union bushing, LH	3000





Union Nut

Union Bushing



Union Nipple

PIPELINE AND MANIFOLD ACCESSORIES

LOW PRESSURE/HIGH FLOW PIPELINE PARTICLE FILTER FOR OXYGEN, FUEL GASES AND INERT GASES

Removes dust, rust, scale and other particulate matter that can damage critical down stream components such as regulators, flash arrestors, valves, torches, etc. They feature an easy-to-replace 40 micron sintered bronze filter element.

FILTER FEATURES

- "T" style design allows filter replacement without removing from piping
- Low initial pressure drop within capacity of up to 25,000 SCFH (air)
- Pressure rating of up to 350 psi
- 1 year warranty
- Can be mounted in a vertical or horizontal position
- · Cartridge included with filter

FILTER PART NO.	GAS	INLET/OUTLET	FLOW SCFH AIR @ 100 PSI
QC2HLF2560	Fuel	1" NPT (F)	25,000
QC2HLF2580	Oxygen/Inert	1" NPT (F)	25,000
QC2HLF2360	Fuel	½" NPT (F)	14,000
QC2HLF2380	Oxygen/Inert	½" NPT (F)	14,000

CARTRIDGE PART NO.	FOR MODEL
QC2HLF2600	2400 and 2500
QC2HLF2610	2300



PRO INFO

WHY DO CYLINDER VALVES HAVE DIFFERENT THREAD TYPES?



It is required in the U.S. by OSHA and the Compressed Gas Association (CGA) that cylinder valves be designed differently to prevent interchangeability with gas systems and equipment. This is one of the most important safety practices in the gas industry. For instance, if a used acetylene regulator were allowed to be assembled to a full oxygen cylinder, the result could be a catastrophic fire/explosion with the possibility of severe injuries and/or death to personnel in close proximity.

Orders: 1.800.733.4043

Every cylinder valve has a number stamped on its body to indicate the proper gas service. That number must correspond exactly to the CGA cylinder connection number on regulators and valves, or it will not assemble. It is extremely dangerous to attempt to connect gas regulators to cylinders for which they were not designed. All users of gas control equipment should make sure that all regulator, pigtails, manifolds, etc., have matching CGA numbers on the cylinder valve. If there are any questions at all, immediately contact the gas supplier or Harris Technical Service for assistance.

STATION DROPS

SINGLE AND DOUBLE OUTLET DROPS

DESCRIPTION

The Harris Products Group single and dual station drops are OSHA compliant and can safely deliver a variety of gases from central piping systems to oxy-fuel, welding and other work stations. Single stations are equipped with fittings to allow conversion to dual stations with the purchase of required minor components. * Fuel and oxygen drops are equipped with check valves to meet OSHA and NFPA requirements. All models come with gas specific CGA connections as well as hard cap and chain to protect unused connections from contamination and damage. Plug on drip leg can be removed to clean system of contamination.

• Drip Leg - Included on all models

• Length - 20" (Ref.) both single and dual drop models

DETAILS

- Inlet 1/2" FNPT, 1/4 Quick Turn Valve
- Mount Rear mount and side mount models available
- Labels Variety of gas specific labels shipped with different models**

*• Required fittings to convert single to dual station

"B" Inert - CGA 032

"C" Inert CGA 0

1/2" MNPT x 1/4" FNPT - PN 9005806 1/2" MNPT x 5/8"-18 FRH - PN 9000371 1/2" MNPT x 1/4" FNPT - PN 9005806 1/4" MNPT x 7/8"-14 FRH - PN 9009689

Cap and Chain - PN 8809688

Cap and Chain - PN 8809690

"C" Fuel - CGA 025

"C" Oxygen - CGA 025

1/2" MNPT x CGA 025 - PN 8809686

1/2" MNPT x CGA 024 - PN 900580 Cap and Chain - PN 8809688

Check Valve - PN 8809671

Cap and Chain - PN 8809687 Check Valve - PN 8809679



PART NO.	DESCRIPTION	GAS SERVICE	INLET CONNECTION	OUTLET CONNECTION	
4300805	Single Station Drop, Oxygen	Oxygen	1/2" FNPT	7/8-14 RH "C" (M)	CGA 024
4300806	Single Station Drop, Flammable Gas	Fuel Gas	1/2" FNPT	7/8-14 LH "C" (M)	CGA 025
4300807	Single Station Drop, Inert/Air	Inert/Air	1/2" FNPT	5/8-18 RH "B" (F)	CGA 032
4300808	Single Station Drop, Inert/Air	Inert/Air	1/2" FNPT	7/8-14 RH "C" (F)	CGA 034
4300813	Side Mount Single Station Drop, Oxygen	Oxygen	1/2" FNPT	7/8-14 RH "C" (M)	CGA 024
4300814	Side Mount Single Station Drop, Flammable Gas	Fuel Gas	1/2" FNPT	7/8-14 LH "C" (M)	CGA 025
4300815	Side Mount Single Station Drop, Inert/Air	Inert/Air	1/2" FNPT	5/8-18 RH "B" (F)	CGA 032
4300816	Side Mount Single Station Drop, Inert/Air	Inert/Air	1/2" FNPT	7/8-14 RH "C" (F)	CGA 034
4300809	Double Station Drop, Oxygen	Oxygen	1/2" FNPT	7/8-14 RH "C" (M)	CGA 024
4300810	Double Station Drop, Flammable Gas	Fuel Gas	1/2" FNPT	7/8-14 LH "C" (M)	CGA 025
4300811	Double Station Drop, Inert/Air	Inert/Air	1/2" FNPT	5/8-18 RH "B" (F)	CGA 032
4300812	Double Station Drop, Inert/Air	Inert/Air	1/2" FNPT	7/8-14 RH "C" (F)	CGA 034
4300817	Side Mount Double Station Drop, Oxygen	Oxygen	1/2" FNPT	7/8-14 RH "C" (M)	CGA 024
4300818	Side Mount Double Station Drop, Flammable Gas	Fuel Gas	1/2" FNPT	7/8-14 LH "C" (M)	CGA 025
4300819	Side Mount Double Station Drop, Inert/Air	Inert/Air	1/2" FNPT	5/8-18 RH "B" (F)	CGA 032
4300820	Side Mount Double Station Drop, Inert/Air	Inert/Air	1/2" FNPT	7/8-14 RH "C" (F)	CGA 034

Orders: 1.800.733.4043

Flammable Gas: Acetylene, LPG and Hydrogen

Inert gases: Argon, CO2, Helium, Nitrogen, Ar/CO $_2$, Air



^{**}Gas specific labels provided

REGULATOR TECHNICAL DATA

REGULATORPERFORMANCE DEFINITIONS

WHAT INFORMATION CAN BE DETERMINED FROM A FLOW CURVE?

The following sketch explains how to interpret the flow curves presented in this catalog.

Maximum Flow - A rating defined as the maximum amount a regulator can flow when the set delivery pressure approaches 0 PSIG (vertical axis on flow curve). This point on the curve represents a blanketing operation.

Rated Flow - A rating defined as 80% of the maximum flow. This point on the flow curve corresponds to typical operating conditions.

Note: All regulator flow curves in the catalog have been developed using air at 70°F. To obtain flow rates for other gases, multiply flow by the correction factor in Table 1a (to the right).

WHAT IS C_v?

WHAT IS PRESSURE RISE?

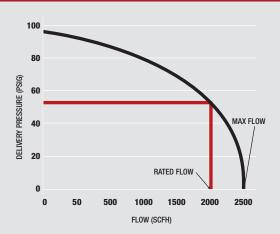
Pressure rise is the change in set delivery pressure as a result of a drop or decay in inlet pressure. For example, the rise on a Model 25GX is expressed as 0.2 PSIG/100 PSIG. Regulators are measured on their ability to provide a flat delivery curve. Pressure rise can be used to explain the main advantage of two stage vs. single-stage. See pressure regulation chart

WHAT IS CGA E-4?

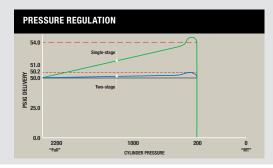
CGA E-4 is a regulator standard developed by the Industrial Gas Apparatus Committee of the Compressed Gas Association. The standard defines product safety requirements, product test requirements and performance characteristics to meet field applications.

WHAT ARE GAS FLOW CORRECTION FACTORS?

Each gas has a different density and therefore flows at different rates under the same pressures and conditions. The correction factor compares their densities to air.



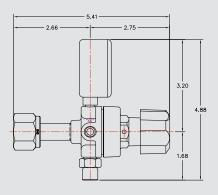
Carbon Dioxide 0.81 Propane 0.81 Propylene 0.83 Argon 0.85 Oxygen 0.95 Air 1.00 Nitrogen 1.02 Acetylene 1.05 Methane 1.34 Helium 2.69	TABLE 1a. GAS CORRECTION	FACTORS
Propylene 0.83 Argon 0.85 Oxygen 0.95 Air 1.00 Nitrogen 1.02 Acetylene 1.05 Methane 1.34	Carbon Dioxide	0.81
Argon 0.85 Oxygen 0.95 Air 1.00 Nitrogen 1.02 Acetylene 1.05 Methane 1.34	Propane	0.81
Oxygen 0.95 Air 1.00 Nitrogen 1.02 Acetylene 1.05 Methane 1.34	Propylene	0.83
Air 1.00 Nitrogen 1.02 Acetylene 1.05 Methane 1.34	Argon	0.85
Nitrogen 1.02 Acetylene 1.05 Methane 1.34	Oxygen	0.95
Acetylene 1.05 Methane 1.34	Air	1.00
Methane 1.34	Nitrogen	1.02
	Acetylene	1.05
Helium 2.69	Methane	1.34
2.03	Helium	2.69
Hydrogen 3.79	Hydrogen	3.79

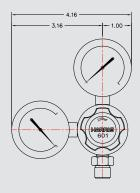


MODELS 601 & 301

PERFORMANCE CHART All flows based on air @ 70°F

MODEL 601



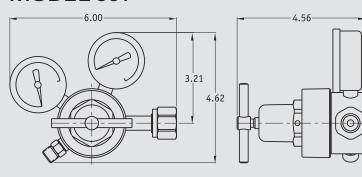


DETAILS

Regulator Weight: 1.39 lbs./0.63 kg. **Pressure Rise:** 0.43 PSIG per 100 PSIG

C_v: 0.08

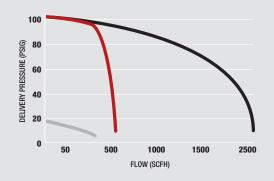
MODEL 301



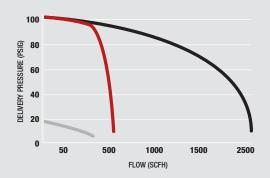
DETAILS

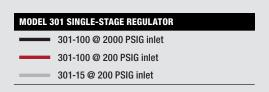
Regulator Weight: 2.2 lbs./0.99 kg **Pressure Rise:** 0.4 PSIG per 100 PSIG

C_v: 0.08



MODEL 601 SINGLE-STAGE REGULATOR 601-100 @ 2000 PSIG inlet 601-100 @ 200 PSIG inlet 601-15 @ 200 PSIG inlet

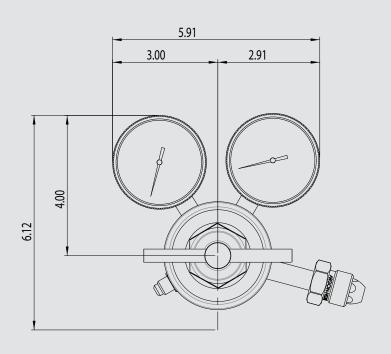


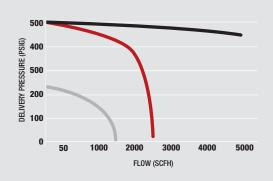




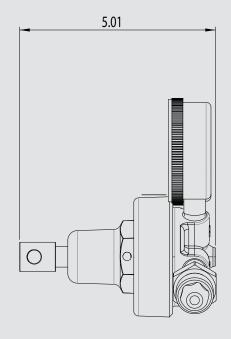
MODEL 25GX HVAC

PERFORMANCE CHART All flows based on air @ 70°F









250 (S) 2000
MODEL 25GX-250 HIGH PRESSURE SINGLE-STAGE REGULATOR 25GX-250 @ 2000 PSIG inlet 25GX-250 @ 250 PSIG inlet

DETAILS

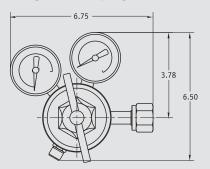
Regulator Weight: 3.2 lbs./1.45 kg **Pressure Rise:** 0.2 PSIG per 100 PSIG

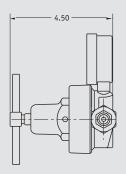
C_v: 0.17

MODELS 425,29&25GX

PERFORMANCE CHART All flows based on air @ 70°F

MODEL 425

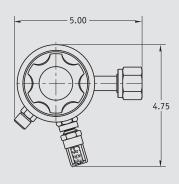


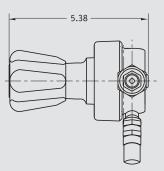


DETAILS

Regulator Weight: 3.7 lbs. /1.67 kg. Pressure Rise: 0.2 PSIG per 100 PSIG C_v: 0.17

MODEL 29

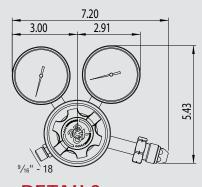


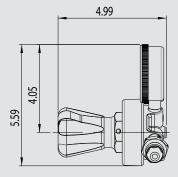


DETAILS

Regulator Weight: 2.7 lbs./1.22 kg. Pressure Rise: 0.2 PSIG per 100 PSIG C_v: 0.17

MODEL 25GX



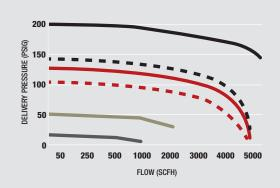


Orders: 1.800.733.4043

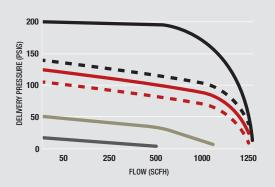
DETAILS

Regulator Weight: 3.2 lbs. /1.45 kg. Pressure Rise: 0.2 PSIG per 100 PSIG C.: 0.17

G_v: 0.17







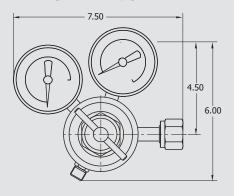


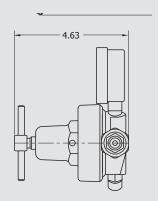


MODEL 45,2500 & 450

PERFORMANCE CHART All flows based on air @ 70°F

MODEL 45



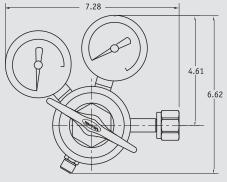


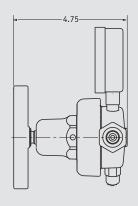
DETAILS

Regulator Weight: 3.2 lb /1.45 kg **Pressure Rise:** 0.2 PSIG per 100 PSIG

C_v: 0.17

MODEL 2500

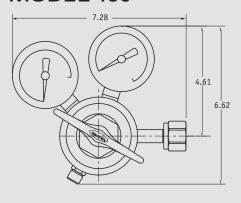


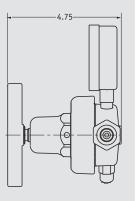


DETAILS

Regulator Weight: 4.6 lb /2.09 kg Pressure Rise: 0.3 PSIG per 100 PSIG C_u: 0.17

MODEL 450



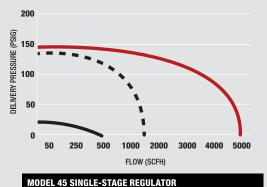


Orders: 1.800.733.4043

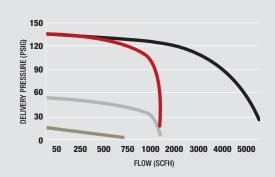
DETAILS

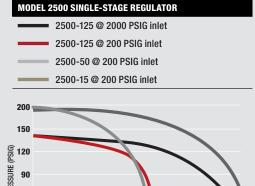
Regulator Weight: 4.6 lb /2.09 kg Pressure Rise: 0.3 PSIG per 100 PSIG

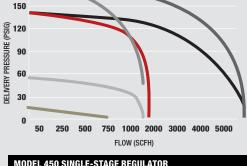
C_v: 0.17











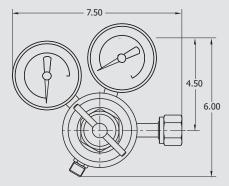
MODEL 430 SINGLE-STAGE REGULATOR
450-200 @ 200 PSIG inlet
450-200 @ 2000 PSIG inlet
450-125 @ 2000 PSIG inlet
450-125 @ 200 PSIG inlet
450-50 @ 200 PSIG inlet
450-15 @ 200 PSIG inlet

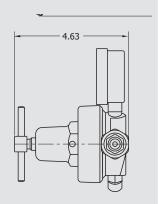


MODEL 45S & 330

PERFORMANCE CHART All flows based on air @ 70°F

MODEL 45S





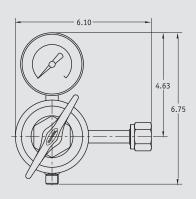
DETAILS

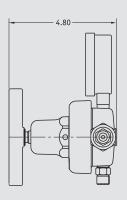
Regulator Weight: 3.2 lb /1.45 kg Pressure Rise: 0.3 PSIG per 100 PSIG

C_v: 0.17

200 150 150 150 90 90 50 250 500 750 1000 2000 3000 4000 5000 FLOW (SCFH)

MODEL 330

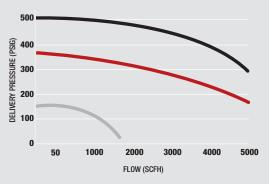




DETAILS

Regulator Weight: 4.3 lb /1.95 kg.

C_v: 0.37



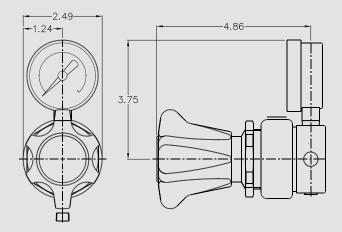




MODEL 647 & HP 750

PERFORMANCE CHART All flows based on air @ 70°F

MODEL 647

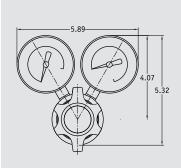


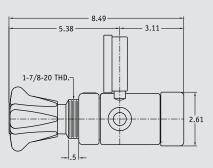
DETAILS

Regulator Weight: 3.8 lb /1.72 kg

C_v: 0.17

MODEL 750





Orders: 1.800.733.4043

DETAILS

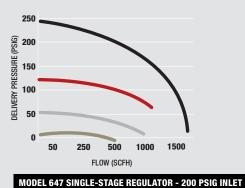
Regulator Weight: 8.5 lbs. /3.85 kg.

Pressure Rise: 0.4 on 5500 psi inlet models

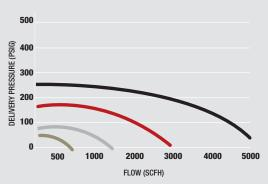
C_v: 0.55 on 3000 psi inlet models

PRESSUREREGULATION

 $0.3\ PSIG/100\ PSIG$ on $5500\ psi$ inlet Models $0.5\ PSIG/100\ PSIG$ on $3000\ psi$ inlet Models

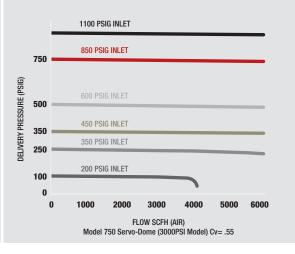








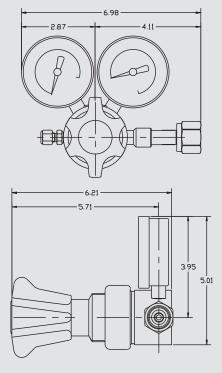






MODEL 8700

PERFORMANCE CHART All flows based on air @ 70°F

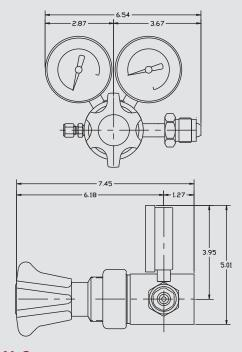


DETAILS

NON-RELIEVING VALVES

Regulator Weight: 5.8 lb /2.63 kg Pressure Rise: 3.3 PSIG per 100 PSIG

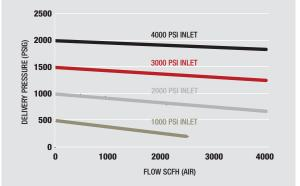
C_v: 0.08



DETAILS

SELF-RELIEVING VALVES
Regulator Weight: 7.0 lb /3.17 kg.
Pressure Rise: 3.3 PSIG per 100 PSIG

 C_v : 0.08

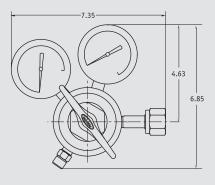


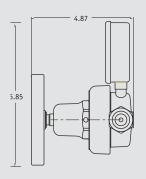


MODELS 3500 & 3510

PERFORMANCE CHART All flows based on air @ 70°F

MODEL 3500





DETAILS

Regulator Weight: 4.6 lbs. /2.09 kg. **Pressure Rise:** 1.6 PSIG per 100 PSIG

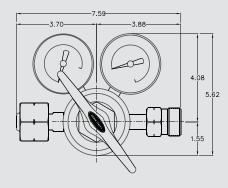
C: 0.55

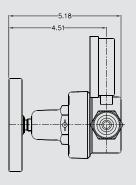
For Models 3003504, 3003505, 3003514, 3003540, 3003541, 3003538, 3003539 and all 3510 Manifold Regulator

FOR OTHER MODELS

Pressure Rise: 0.9 PSIG per 100 PSIG **C**_v: 0.4

MODEL 3510



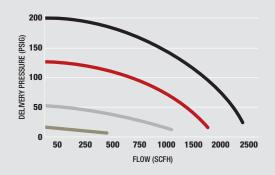


Orders: 1.800.733.4043

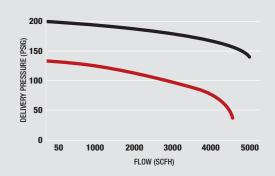
DETAILS

Regulator Weight: 5.5 lbs. /2.49 kg. **Pressure Rise:** 1.6 PSIG per 100 PSIG

 $\mathbf{C_v}$: 0.4 for 15 PSIG models and 0.55 for all other models







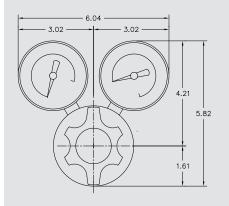


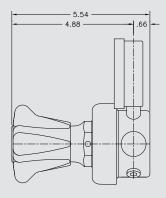


MODELS 3520 & 3530

PERFORMANCE CHART All flows based on air @ 70°F

MODEL 3520

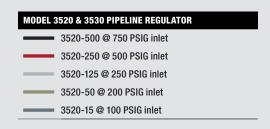




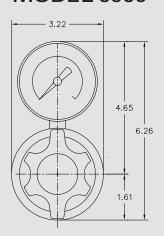
DETAILS

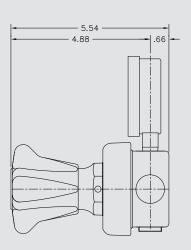
Regulator Weight: 4.5 lbs.
Pressure Rise: 1.6 PSIG per 100 PSIG
C_v: 0.55

500 400 400 200 3000 4000 5000 6000 FLOW (SCFH)



MODEL 3530





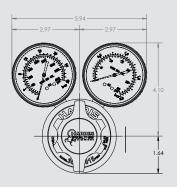
DETAILS

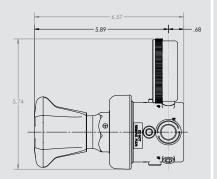
Regulator Weight: 4.3 lbs.

Pressure Rise: 1.6 PSIG per 100 PSIG

C_v: 0.55

MODEL 3540



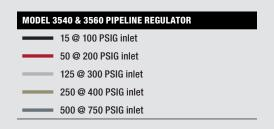


DETAILS

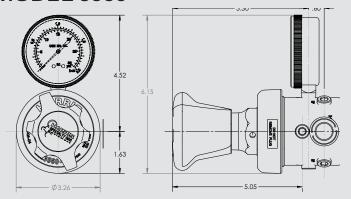
Regulator Weight: 6.9 lbs. /3.13 kg. **Pressure Rise:** 5.5 PSIG per 100 PSIG

C_v: 1.0

1000 1000 1000 1000 1000 10000 15000 20000 25000 FLOW (SCFH)



MODEL 3560



DETAILS

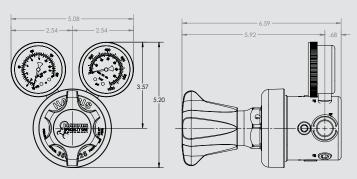
Regulator Weight: 6.7 lbs. /3.04 lbs. **Pressure Rise:** 5.5 PSIG per 100 PSIG

C_v: 1.0

MODELS 3580 & 3590

PERFORMANCE CHART ALL FLOWS BASED ON AIR @ 70°F

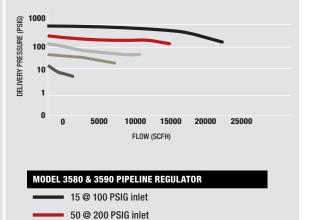
MODEL 3580



DETAILS

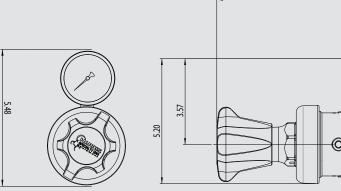
Regulator Weight: 6.9 lbs. /3.13 kg. Pressure Rise: 5.5 PSIG per 100 PSIG

C_v: 1.0



125 @ 300 PSIG inlet 250 @ 400 PSIG inlet = 500 @ 750 PSIG inlet

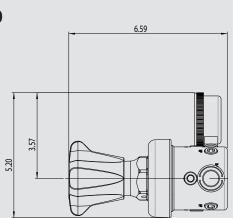
MODEL 3590



DETAILS

Regulator Weight: 6.9 lbs. /3.13 kg. Pressure Rise: 5.5 PSIG per 100 PSIG

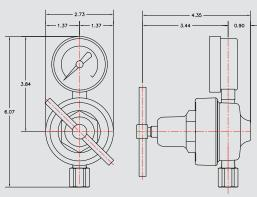
C_v: 1.0



MODELS 247,447 & 547

PERFORMANCE CHART All flows based on air @ 70°F

MODEL 247

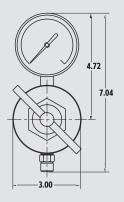


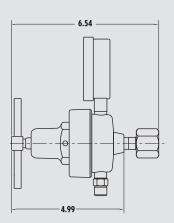
DETAILS

Regulator Weight: 3.6 lbs. /1.63 kg. **Pressure Rise:** 1.6 PSIG per 100 PSIG

C_v: 0.53

MODEL 447



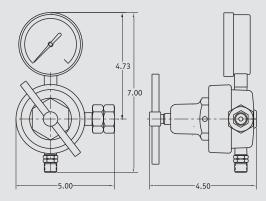


DETAILS

Regulator Weight: 3.6 lbs. /1.63 kg. Pressure Rise: 1.6 PSIG per 100 PSIG

C_v: 0.53

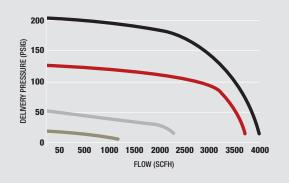
MODEL 547

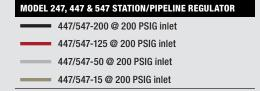


DETAILS

Regulator Weight: 3.6 lbs. /1.63 kg. **Pressure Rise:** 1.6 PSIG per 100 PSIG

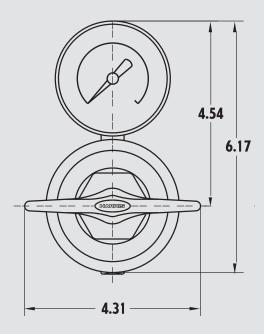
C_v: 0.53

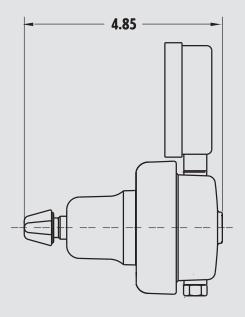




MODEL 2548

PERFORMANCE CHART All flows based on air @ 70°F

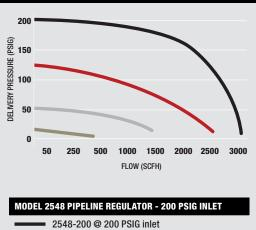




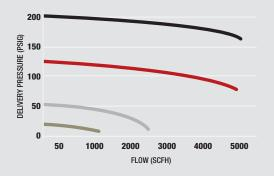
DETAILS

Regulator Weight: 3.8 lbs./1.72 kg. **Pressure Rise:** 0.9 PSIG per 100 PSIG

C_v: 0.4







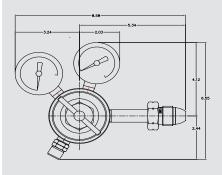


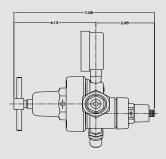


MODEL 2561 & 9296

PERFORMANCE CHART ALL FLOWS BASED ON AIR @ 70°F

MODEL 2561

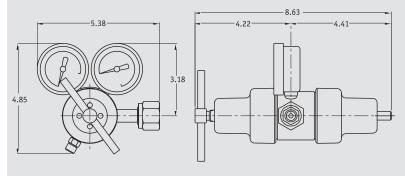




DETAILS

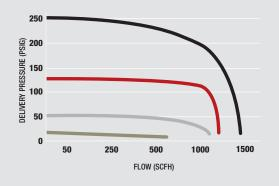
Regulator Weight: 4.8 lbs. /2.18 kg. **Pressure:** 0.04 PSIG per 100 PSIG **C**_u: 0.15

MODEL 9296

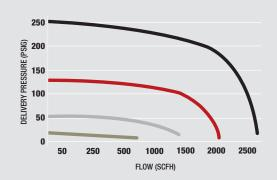


DETAILS

Regulator Weight: 4.8 lbs. /2.18 kg. Pressure Rise: 0.04 PSIG per 100 PSIG Cu: 0.15

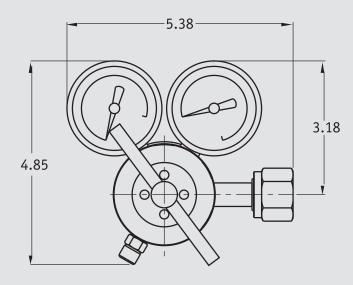


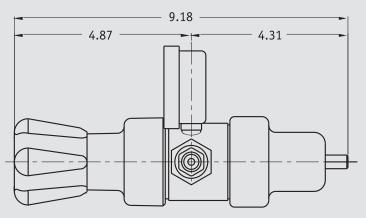






MODEL 9296SS

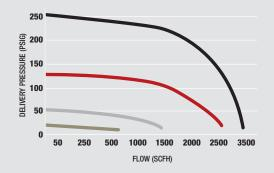




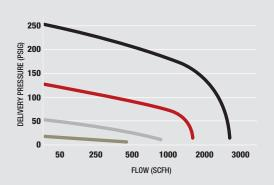
DETAILS

Regulator Weight: 5.4 lbs. / 2.45 kg.Pressure Rise: 0.04 PSIG per 100 PSIG C_v: 0.15

PERFORMANCE CHART ALL FLOWS BASED ON AIR @ 70°F





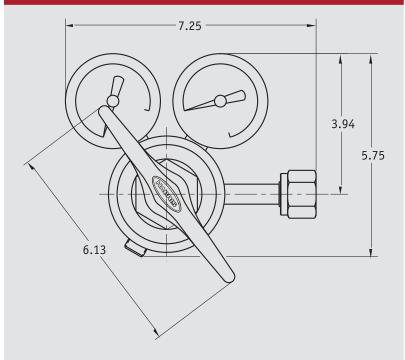


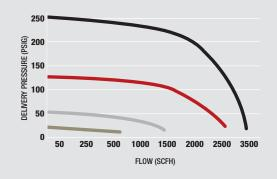




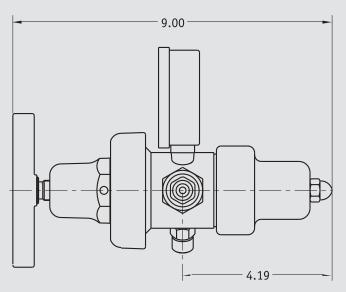
MODEL 9200

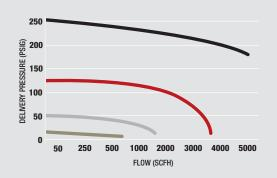
PERFORMANCE CHART All flows based on air @ 70°F











MODEL 9200 TWO STAGE REGULATOR - 2000 PSIG INLET 2548-200 @ 2000 PSIG inlet 2548-125 @ 2000 PSIG inlet 2548-50 @ 2000 PSIG inlet 2548-15 @ 2000 PSIG inlet

DETAILS

Regulator Weight: 6.8 lbs. /13.08 kg Pressure Rise: 0.05 PSIG per 100 PSIG C_v: 0.53

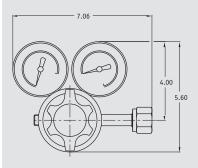
For fuel gas Models (P/N:3302210, 3302211 and 3302212)

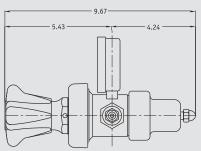
FOR OTHER MODELS

Regulator Weight:6.8 lbs. / 13.08 kg. Pressure Rise: 0.03 PSIG per 100 PSIG C_u: 0.37

MODEL 9235 & HP 705

PERFORMANCE CHART All flows based on air @ 70°F

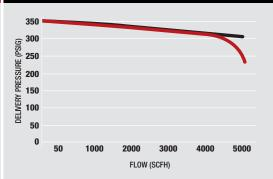




DETAILS

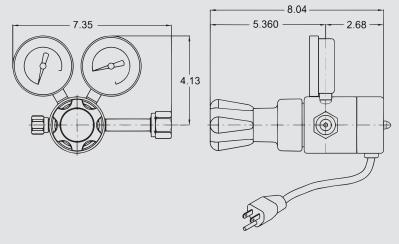
Regulator Weight: 6.9 lbs. /3.13 kg. **Pressure Rise:** 0.05 PSIG per 100 PSIG

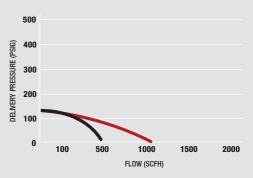
C_v: 0.4





MODEL HP705







DETAILS

Regulator Weight: 6.8 lbs. / 13.08 kg. **Pressure Rise:** 0.09 PSIG per 100 PSIG

C_v: 0.15


TORCH TECHNICAL DATA

"E" MIXER VS. "F" MIXER

HARRIS OFFERS TWO TYPES OF OXY/FUEL MIXERS. EQUAL PRESSURE OR POSITIVE MIXERS ARE REFERRED TO AS "E" TYPE MIXERS WHILE, LOW PRESSURE INJECTOR MIXERS ARE REFERRED TO AS "F" MIXERS. THE TYPE OF MIXER WHICH BEST SUITS THE NEED DEPENDS ON THE APPLICATION AND THE AVAILABLE FUEL GAS SUPPLY. THE FOLLOWING EXPLAINS SOME OF THE FEATURES AND BENEFITS OF EACH MIXER DESIGN.

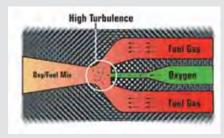
TYPICAL "E" MIXER DESIGN

To thoroughly mix the oxygen and fuel gas, "E" mixer designs rely on the positive pressure control of both oxygen and fuel gas. Both gases enter the mixing chamber at controlled pressures. "E" mixers allow the end-user greater control of the oxy/fuel ratio. This feature has an advantage in applications where a very carburizing or oxidizing flame is required. Also because of their higher potential flow rates, "E" mixers are required for high flow heating applications. This design is primarily used with acetylene but can also be used with alternate fuels when positive pressure control of the fuel gas is available.



TYPICAL "F" MIXER DESIGN

"F" or low pressure injector mixers require that only the oxygen has a positive pressure control. The oxygen exits a specially designed chamber at a very high velocity which causes the fuel gas to be aspirated into the mixing chamber. Because of the aspirating effect on the fuel gas, positive control of the fuel gas is not required. In fact, the mixers in the Harris line are designed to operate at fuel gas pressures as low as 4 ounces. "F" mixers tend to produce a more homogenous oxy/fuel mixture because of the high turbulence in the mixing chamber. This feature us most important when using the more difficult to mix alternate fuels. "F" mixers tend to have a narrower operating range than "E" mixers but because of their superior mixing capabilities they tend to maximize BTU output within that range. "F" mixers are used primarily with low pressure natural gas. However, they are also recommended for use with alternate fuels when maximum BTU output is needed and/or positive pressure control of the fuel gas is not available.



FUEL GAS TECHNICAL DATA

TECHNICAL DATA FOR THE MOST COMMON INDUSTRY FUEL GASES

	ACETYLENE	BUTANE	PROPYLENE	PROPANE	NATURAL GAS
MAX. FLAME TEMPERATURE °F	5720	4980	5240	5130	5040
OXY/FUEL COMBINATION RATIO (MAXIMUM TEMP.)	1.5:1	4.5:1	3.6:1	4.5:1	1.9:1
NEUTRAL FLAME TEMPERATURE °F	5620	4925	5190	5090	5010
OXY/FUEL COMBINATION RATIO (NEUTRAL)	1.1:1	3.8:1	2.6:1	3.7:1	1.5:1
BTU'S PER CUBIC FOOT	1470	3394	2370	2563	1000
% BTU IN OUTER CONE	65	92	84	89	97
BURNING VELOCITY IN 0 ₂	22.7/sec.	11.2/sec.	15.0/sec.	12.2/sec.	15.2/sec.
FLAMMABILITY LIMITS IN 0 ₂	3-93 %	1.9:8.5%	2.5-60%	2.4-57%	5-59%
FLAMMABILITY LIMITS IN AIR	2.5-80 %	N/A	2.0-11.1 %	2.3-9.5 %	5.3-14 %
SPECIFIC GRAVITY (AIR=1@60°F)	0.91	2.08	1.45	1.56	0.55
VAPOR PRESSURE (PSIG @ 70°F)	250	16.3	135	120	(LINE PRESSURE
LBS/GAL LIQUID	-	4.7	4.8	4.35	4.28
CUBIC FT/LB GAS	14.6	6.4	9.0	8.66	23.6
CUBIC FT/GAL LIQUID	-	30	43.5	43	37

Victor® is registered trademark owned by Victor Technologies, Inc.

Kel-F®- is registered trademark owned by 3m Company

Telfon® - is registered trademark owned by E.I. du Pont de Ne mours and Company

Nascar® - is registered trademark owned by National Associataion for Stock Car Auto Racing, Inc.

IRL® & CART® - is registered trademark owned by Bridayard Trademarks, Inc.

 $\mathsf{CGA}^{\circledast}\text{-}$ is registered trademark owned by Compressed Gas Association

 $\ensuremath{\mathsf{UL}}\xspace^{\ensuremath{\mathsf{e}}}\xspace$ is registered trademark owned by UL, LLC.

GAS FLOW TECHNICAL DATA

HOW TO ACCURATELY USE OTHER GASES THROUGH FLOW DEVICES CALIBRATED FOR SPECIFIC GASES.

Flow control devices like the Harris Model 32 can be used for gases other than those for which it is calibrated for. Accurate flow rates for virtually any other gas can be determined by using the proper scale on the flowmeter and the proper gas correction factor (C.F). Harris recommends using only gases that are not flammable and are compatible with the materials use in the constructions of the flow device being used.

INDICATED GAS FLOW X CORRECTION FACTOR (C.F.) = ACTUAL GAS FLOW

Example: Determine actual argon flow through a flow device calibrated for Nitrogen

NITROGEN TUBE READING X C.F. (FROM CHART) = ACTUAL ARGON FLOW

20 SCFH x 0.84 = 16.8 SCFH

CORRECTION FACTORS FOR GASES AND GAS MIXTURES USED TO CALCULATE ACTUAL FLOW WHEN USING A FLOW DEVICE CALIBRATED FOR NITROGEN.

Orders: 1.800.733.4043

GAS	CORRECTION FACTOR	GAS MIXES	MIX SPECIFIC GRAVITY	CORRECTION FACTOR
OXYGEN	0.94	Ar 75% / CO ₂ 25%	1.41	.89
ARGON	0.84	Ar 90% / CO ₂ 10%	1.39	.70
HE	2.64	Ar 98% / 0 ₂ 2%	1.37	.85
CO ₂	3.74	Ar 90% / He 8% / CO ₂ 2%	1.28	.88
AIR	0.98	-	-	-
N ₂	1.00	-	-	-

FORMULA TO CALCULATE CORRECTION FACTORS

GF=

SPECIFIC GRAVITY OF TUBE OR GAUGE GAS SPECIFIC GRAVITY OF GAS BEING USED



	NOTES:
-	
-	
-	
-	
-	
-	
-	
-	
-	
-	
-	
-	
-	
-	
_	
-	
-	

N	IOTES:	
-		

NOTES:	









